

SOCIAL AND BEHAVIORAL SCIENCES. Education

ORIGINAL RESEARCH



Impact of Knowledge and Perception of the Swachh Bharat Abhiyan on the Health **Behavior Patterns of Rural Residents in India**



4 /1 4	C
A lithare'	Contribution:
Authors	Cond indudin.

A – Study design;

B – Data collection;

C – Statistical analysis;

D – Data interpretation;

E – Manuscript preparation;

F – Literature search:

G – Funds collection

¹ Govt Thiruvarur Medical College, Tamilnadu, India ² Govt Mohan Kumaramangalam Medical College, Salem Tamilnadu, India

Received: 04.11.2022; Accepted: 07.12.2022; Published: 25.12.2022

Abstract

Background and Aim of Study: Swachh Bharat Abhiyan (SBA) was launched by the Prime Minister of India to accelerate the efforts for achieving universal sanitation. To ensure adequate participation, community must be sensitized about the mission objectives and its role in bringing the desired change.

Madhankumar V. ABCEFG , Udhayabashkaran K. CDEF ,

Arularasan S. 1 EFG D, Kayalvizhli P. 1 BEFG D

The aim of the study: to assess the knowledge, perception and practices regarding SBA among rural people, and to study the association between their socio epidemiological factors and awareness regarding SBA.

Material and Methods:

Community based cross-sectional study was conducted for duration of 6 months (April to September 2021) at a rural area of south Tamilnadu. A sample of 250 subjects was included and was administered a predesigned, pretested, semi structured questionnaire. The responses were recorded and appropriate statistical tests were applied.

Results:

Mean age group of our study participants was 47.6 ± 9.8 years. Television 126 (50.4%) and newspaper 41 (16.4%) were found to be the main source of information about SBA. This study showed out of 250 participants, 142 (56.8%) of them had good knowledge and 174 (69.6%) had good perception score. Our study found a statistical significant association between educational status and level of knowledge and perception score.

Conclusions:

The present study found that majority of the subjects were aware of SBA and were having positive attitude and perception but very less practicing in our day today life. Increasing awareness regarding health hazards of open-air defecation and improper disposal of solid waste will create a change in their behavior in adopting healthy lifestyle.

Keywords:

knowledge, perception, behavior patterns, practices, environmental sanitation, community

Copyright:

© 2022 Madhankumar V., Udhayabashkaran K., Arularasan S., Kayalvizhli P. Published by Archives of International Journal of Science Annals

DOI and **UDC Conflict of interests:**

DOI https://doi.org/10.26697/ijsa.2022.1-2.2 UDC 37.018.7:613.41 The authors declare that there is no conflict of interests

Double-blind review Peer review:

Source of support:

This research did not receive any outside funding or support

Information about the authors:

Madhankumar Velu (Corresponding Author) - https://orcid.org/0000-0002-3453-126X; madhankumarvelu1228@gmail.com; MD Community Medicine, Assistant Professor, Department of Community Medicine, Govt Thiruvarur

Medical College, Tamilnadu, India.

Udhayabashkaran Kadirvelu – https://orcid.org/0000-0002-8339-7634; MD Community Medicine, Assistant Professor, Department of Community Medicine, Govt Mohan Kumaramangalam Medical College, Salem Tamilnadu, India.

Arularasan Samraj – https://orcid.org/0000-0002-8700-851X; Assistant Professor, Department of Orthopaedics, Govt Thiruvarur Medical College, Tamilnadu, India.

Kayalvizhi Palanichamy – https://orcid.org/0000-0002-7540-3926; Govt

Thiruvarur Medical College, Tamilnadu, India.



Introduction

Environmental sanitation is a major public health issue in India (Pandve, 2008). For every human being potable drinking water, sanitation and healthy hygiene practices are important to sustain healthy life. Most cities and towns in India are facing issues of dense settlement, shortage of water supply and inadequate facilities for disposal of human excreta (Ganesh et al., 2011; Nath, 2003). As our Father of the nation, M. K. Gandhi stated, "Sanitation is more important than Independence" and dreamt about clean India (Chaudhary, 2017). Adequate sanitation, together with good hygiene and safe water, is fundamental to good health and to social and economic development (Singh, 2008). The issues of developing understanding of the importance of maintaining sanitary and hygienic standards in public places were described in the study by Melnyk (2020). Among seven billion people in the world, about 2.5 billion people do not have access to improved sanitation and 1 billion people defecate in the open air (World Health Organization & United Nations Children's Fund (UNICEF), 2014). In developing regions where people are most vulnerable to infection, only one in every three people has access to improved sanitation (World Health Organization, & United Nations Children's Fund (UNICEF), 2017).

Globally, around 2.4 million deaths (4.2% of all deaths) could be prevented annually if everyone practiced appropriate hygiene and had good, reliable sanitation and drinking water (Pruss-Ustun et al., 2008).

In India, 53.0% of households or 600 million people defecate in open, out of which 69.3% belongs to rural areas and 18.6% belongs to urban areas (Gopal et al., 2009). Poor environmental sanitation, improper disposal of human excreta, and poor personal hygiene help to perpetuate and spread diarrheal diseases in India (Bhattacharya, 2003).

Swachh Bharat Abhiyan (SBA) was launched by the Prime Minister of India to accelerate the efforts for achieving universal sanitation. The core objectives of SBA are to bring about an improvement in the general quality of life in the rural areas (Ministry of Jal Shakti, 2017). To ensure adequate participation, community must be sensitized about the mission objectives and its role in bringing the desired change. With this background, this study was undertaken to assess knowledge, perception and practices regarding SBA among rural people of Thiruvarur district in Tamilnadu. The aim of the study. To assess the knowledge and perception regarding SBA among rural people of Thiruvarur, and to identify their pattern of practices regarding SBA prevailing in their community.

Materials and Methods

A health center based, cross-sectional study was conducted in a rural setting Adiyakkamangalam village, District of Thiruvarur from April 2021 to September 2021. The study population included all males and females aged 20 years and above residing in this area. This area was selected as it is catered by the Department of Community Medicine, Govt Thiruvarur Medical College.

Sampling: Systemic random sampling.

At 95% confidence level and taking the awareness of SBA in rural area to be 62% (Kishore et al, 2018) and with a relative error of 10%, the sample size (n) comes out to be 240 using the formula (see Equation 1).

$$n = Z_{\alpha}^{2} \times p \times q / L^{2}, \tag{1}$$

 Z_{α} – value of the standard normal variate corresponding to level of significance alpha 5% (1.96);

p – awareness of SBA (0.62 or 62%);

q = 1 - p (0.38 or 38%);

L – allowable error (10%).

The sample size came to be 240. A total of 250 subjects were included in this study.

Data Collection Procedure

A house-to-house survey was done in a rural area of Tamilnadu, village Adiyakamangalam. Every third house was selected systematically, from each selected house all eligible individuals of 20 years, and above was included in the study. The study subjects were personally interviewed on face-to-face interview. For each study subject a questionnaire was administered. The purpose of this study was explained to each subject in the local language, before conducting the study and a written and informed consent was taken which was bilingual in English and Tamil.

The KAP of subjects toward SBA questionnaire items were rated and scored according to the following patterns.

For this study purpose, knowledge was scored: +1 was given for the correct answer and 0 for the incorrect answer. Scoring was done. Score 0-2 was considered as poor knowledge, 2-5 considered as average knowledge and more five as good knowledge. Attitude was also scored: +1 was awarded for positive attitude and 0 was awarded for negative attitude. Score less than 0-2 was termed as poor attitude, 2-5 as average and more than five was taken as good attitude.

Statistical Analysis

Data entered and analysed in Statistical Package for Social Sciences (SPSS-IBM) software version 21. For qualitative variables proportions for quantitative variables mean, median, range and standard deviation was calculated. Bivariate analysis to find the association between determinants like education was done. P-value of <0.05 was considered as significant.

Ethical consideration:

- 1. Informed written consent was taken from all study subjects. No pressure coercion was exerted on subjects for participation in the study.
- 2. Confidentiality and privacy was ensured at all stages (females were examined only in presence of one female attendent).
- 3. Institutional Ethical Committee clearance was obtained.
- 4. Safety COVID-19 precautions measures were strictly followed.



Results

Our total study population consists of 250 subjects. Mean age group of my study population is 47.6+ 9.8

years. The minimum age of study participant is 21 years and maximum age is 68 years (Table 1).

Table 1Sociodemographic Profile of the Study Subjects

Parameters	Categories	Frequency		
1 arameters	Categories	people	%	
Gender	Male	94	37.3	
Gender	Female	156	62.7	
	Hindu	206	82.4	
Religion	Muslim	38	15.2	
	Christian	6	2.4	
Educational status	Illiterate School Post school (diploma, graduate, postgraduate)	99 124 27	39.6 49.6 10.8	
Occupational status	Unemployed Unskilled Semi-skilled Skilled Farmer / Shop Profession	33 122 6 37 46 6	13.2 48.8 2.4 14.8 18.4 2.4	
Socio-economic status (BG Prasad classification)	I (Upper) II (Upper middle) III (Lower middle)	32 78 140	12.8 31.2 56.0	
Type of family	Joint Nuclear	167 83	66.8 33.2	

Most of the study population 29.6% fall under age category 21-30 followed by 24.0% in 51-60 age group, 22.0% in 31-40 age groups. Among the study population included in the study out of which 94 (37.3%) are males and 156 (62.7%) are females. Majority of the population of 206 (82.4%) samples comprises Hindu religion, 38 (15.2%) are Muslim, 6 (2.4%) are Christian.

Regarding their educational status and occupational status, 99 (39.6%) are illiterate, 120 (49.6%) have completed school education, 27 (10.8%) have completed graduation or diploma; and 33 (13.2%) are unemployed and 217 (86.8%) are employed.

The socioeconomic status of the study subjects based on BG Prasad classification shows, most of them 140 (56.0%) belong to the lower middle, followed by 78 (31.2%) belong to the upper middle class, and 32 (12.8%) of the population belong to the upper class. Most of the study population 167 (66.8%) were nuclear family and 83 (33.2%) belong to joint family.

Table 2 shows knowledge regarding Swachh Bharat Abhiyan.

Most of them 226 (90.4%) have heard about this, the main objective of SBA was correctly answered by only 65 (26.0%), most of them 120 (48.0%) considered to eliminate open defecation free (ODF) as the main objective. The logo symbol of SBA was correctly known only to 126 (50.4%), half of them gave incorrect response. Most of them 160 (64.0%) did not know the name of our leader who was the inspiration of Swachh Bharat Mission (SBM), Mahatma Gandhi was quoted by only 58 (23.2%), followed by Nehru 12 (4.8%) then

Sardar Patel 12 (4.8%) and Modi 8 (3.2%). Clean India as main goal of SBM was given correctly by only 79 (31.6%), almost half of them 121 (48.4%) was not aware of this

Most of them 183 (73.2%) are aware that ODF is a big threat to environment. Regarding major illness due to open-air defecation only 110 (44.0%) of them are aware about it, 80 (32.0%) of them told diarrhea as major illness followed by fever and cold. More than half of my study population 142 (56.8%) were aware that handwashing after defecation is only for self-hygiene. Regarding the sequence of events in defecation, 212 (84.8%) were aware about it. Knowledge regarding availability of community latrine is known to most 204 (81.6%) of them in this village.

Most of them 156 (62.4%) are aware that solid waste disposal (SWD) is a big threat to environment. Regarding major illness due to SWD, most of them 170 (68.0%) are aware about it, 30 (32.0%) of them told diarrhea as major illness followed by fever 36 (14.4%) and cold 14 (5.6%). Knowledge regarding availability of community dustbin is known to most 196 (78.4%) of them in this village. Regarding the logo of recycle only 132 (52.8%) were aware of this and only 106 (42.4%) were aware about the colour coded bins for disposal of waste.

Table 3 shows the perception about Swachh Bharat Abhiyan among respondents.



 Table 2

 Knowledge Regarding Swachh Bharat Abhiyan among Study Population

New Section Section		Frequency		
Yes 226 90.4 No 24 9.6 2. Objectives of Swachh Bharat Abhiyan 120 48.0 To eliminate open defecation free 120 48.0 To eliminate open defecation free 120 65 26.0 Both 65 26.0 65 26.0 Both 65 26.0 65 26.0 3. Logo of Swachh Bharat Mission 212 4.8 66 50.4 4. Inspiration of Swachh Bharat Mission 124 49.6 49.6 41.8 32.2 Jarwhardal Nichru 12 4.8 32.2 Jarwharda Modi 8 3.2 20.0 4.0 4.0 4.0 4.0 4.0 4.0 4.0 4.0 4.0 5.0 5.0 5.0 4.0	Knowledge questions			
Yes 226 90.4 No 24 9.6 2. Objectives of Swachh Bharat Abhiyan 120 48.0 To eliminate open defecation free 120 48.0 To eliminate open defecation free 120 65 26.0 Both 65 26.0 65 26.0 Both 65 26.0 65 26.0 3. Logo of Swachh Bharat Mission 212 4.8 66 50.4 4. Inspiration of Swachh Bharat Mission 124 49.6 49.6 41.8 32.2 Jarwhardal Nichru 12 4.8 32.2 Jarwharda Modi 8 3.2 20.0 4.0 4.0 4.0 4.0 4.0 4.0 4.0 4.0 4.0 5.0 5.0 5.0 4.0	1. Heard about Swachh Bharat Abhiyan	* *		
2. Objectives of Swachh Bharat Abhiyan	·	226	90.4	
To eliminate open defecation free 120 48.0 Both 65 26.0 Both 65 26.0 3. Logo of Swachh Bharat Mission 50 40.0 Correct response 126 50.4 Incorrect response 124 49.6 Incorrect response 122 48.8 4. Inspiration of Swachh Bharat Mission 12 4.8 Sardar patel 12 4.8 Narendra Modi 8 3.2 Don't know 160 64.0 5. Primary goal of Swachh Bharat Mission	No	24	9.6	
To promote solid waste disposal 65 26,0 Both 65 26,0 3. Logo of Swachh Bharat Mission 124 49,6 Correct response 124 49,6 4. Inspiration of Swachh Bharat Mission 124 49,6 4. Inspiration of Swachh Bharat Mission 12 4,8 Sardar patel 12 4,8 Narendra Modi 8 3,2 Don't Know 160 64,0 5. Primary goal of Swachh Bharat Mission 40 16,0 Green India 10 40 Smart India 10 40 Clean India 79 31,6 Don't know 121 48,4 Verent Befectation is a threat to environment 12 48,4 Yes 4 17,6 6 Open air defectation is a threat to environment 183 7,2 Yes 44 17,6 Cold 16 6,4 Diarrhea 80 32.0 All of the above 110<				
Roth				
3. Logo of Swachh Bharat Mission 126 50.4 149.6				
Correct response 126 50.4 Inspiration of Swachh Bharat Mission 4. Inspiration of Swachh Bharat Mission 38 23.2 Jawhardal Nchru 12 4.8 Sardar patel 12 4.8 Narendra Modi 8 3.2 Don't know 160 64.0 5. Primary goal of Swachh Bharat Mission 40 16.0 Green India 40 16.0 Snart India 10 40 Clean India 79 31.6 Don't know 67 26.8 **Open air defecation is a threat to environment *** Yes 183 73.2 6. Open air defecation is a threat to environment *** Yes 183 73.2 No 67 26.8 7. Major illness due to open defecation free *** *** Fever 44 17.6 Cold 16 6.4 Diarrhea 80 32.0 All of the above 10 4.0 <tr< td=""><td></td><td>65</td><td>26.0</td></tr<>		65	26.0	
Incorrect response		100		
All spiration of Swachh Bharat Mission	•			
Mahatma Gandhi 58 23.2 Jawharlad Nebru 12 4.8 Sardar patel 12 4.8 Narendra Modi 8 3.2 Don't know 160 64.0 5. Primary goal of Swachh Bharat Mission """"""""""""""""""""""""""""""""""""		124	49.6	
Jawharlal Nehru 12 4.8 Sardar patel 12 4.8 Narendra Modi 8 3.2 Don't know 160 64.0 5. Primary goal of Swachh Bharat Mission <td a="" of="" rows="" second="" td="" the="" the<=""><td></td><td>50</td><td>22.2</td></td>	<td></td> <td>50</td> <td>22.2</td>		50	22.2
Sardar patel 12 4.8 Narendra Modi 8 3.2 Don't know 160 64.0 5. Primary goal of Swachh Bharat Mission				
Narendra Modi 8 3.2 Don't know 160 64.0 5. Primary goal of Swachh Bharat Mission				
Don't know				
5. Primary goal of Swachh Bharat Mission 40 16.0 Green India 40 4.0 Clean India 79 31.6 Don't know 121 48.4 Open Air Defecation To pon't know 183 73.2 Open Air Defecation To pon air defecation is a threat to environment Yes 183 73.2 No 67 26.8 7. Major illness due to open defecation free 44 17.6 Fever 44 17.6 Cold 16 6.4 Diarrhea 80 32.0 All of the above 110 44.0 8. Importance of hand washing after defecation 110 44.0 8. For family hygiene 18 7.2 Both 90 36.0 9. Sequence of events in defecation 212 84.8 Incorrect response 212 84.8 Incorrect response 212 84.8 Incorrect response				
Green India 40 16.0 Smart India 10 4.0 Clean India 79 31.6 Don't know 121 48.4 Open Air Defecation Formation of Color of the Color of C		100	04.0	
Smart India 10 4.0 Clean India 79 31.6 Don't know 121 48.4 Open Air Defecation Open Air Defecation Open Air Defecation To Age and The Air		40	16.0	
Clean India				
Don't know				
Open air defecation is a threat to environment Yes				
6. Open air defecation is a threat to environment 3 73.2 No 67 26.8 7. Major illness due to open defecation free	Open Air Defecation			
Yes 183 73.2 No 67 26.8 7. Major illness due to open defecation free *** Fever 44 17.6 Cold 16 6.4 Diarrhea 80 32.0 All of the above 110 44.0 8. Importance of hand washing after defecation *** For self-hygiene 18 7.2 Both 90 36.0 9. Sequence of events in defecation *** *** Correct response 212 84.8 Incorrect response 38 15.2 10. Knowledge on availability of community latrine *** Yes 204 81.6 No 46 19.4 Ves 204 81.6 No 94 31.8 11. Improper disposal of waste is a threat to environment *** Yes 156 62.4 No 94 31.8 12. Major illness due to waste contamination *** Fev				
7. Major illness due to open defecation free Fever		183	73.2	
Fever 44 17.6 Cold 16 6.4 Diarrhea 80 32.0 All of the above 110 44.0 8. Importance of hand washing after defecation	No	67	26.8	
Fever 44 17.6 Cold 16 6.4 Diarrhea 80 32.0 All of the above 110 44.0 8. Importance of hand washing after defecation	7. Major illness due to open defecation free			
Diarrhea 80 32.0 All of the above 110 44.0 8. Importance of hand washing after defecation *** For self-hygiene 142 56.8 For family hygiene 18 7.2 Both 90 36.0 9. Sequence of events in defecation *** Correct response 212 84.8 Incorrect response 38 15.2 10. Knowledge on availability of community latrine *** Yes 204 81.6 No 46 19.4 11. Improper disposal of waste is a threat to environment *** Yes 156 62.4 No 94 31.8 12. Major illness due to waste contamination *** Fever 36 14.4 Cold 14 5.6 Diarrhea 30 12.0 All of the above 170 68.0 13. Knowledge on availability of community dustbins *** Yes 196 78.4		44	17.6	
All of the above 44.0 8. Importance of hand washing after defecation For self-hygiene 142 56.8 For family hygiene 18 7.2 Both 90 36.0 9. Sequence of events in defecation Correct response 212 84.8 Incorrect response 212 84.8 Incorrect response 204 81.5 Incorrect response 204 81.6 No 46 481.6 No 46 481.6 No 94 31.8 12. Major illness due to waste contamination Fever 36 14.4 Cold 14 5.6 Diarrhea 30 12.0 All of the above 170 68.0 13. Knowledge on availability of community dustbins Yes 196 78.4 No <td co<="" td=""><td>Cold</td><td>16</td><td>6.4</td></td>	<td>Cold</td> <td>16</td> <td>6.4</td>	Cold	16	6.4
8. Importance of hand washing after defecation For self-hygiene 142 56.8 For family hygiene 18 7.2 Both 90 36.0 9. Sequence of events in defecation Correct response 212 84.8 Incorrect response 38 15.2 10. Knowledge on availability of community latrine Yes 204 81.6 No 46 19.4 Yes 156 62.4 No 94 31.8 12. Major illness due to waste contamination Fever 36 14.4 Cold 14 5.6 Diarrhea 30 12.0 All of the above 170 68.0 13. Knowledge on availability of community dustbins yes 196 78.4 Yes 196 78.4 21.6 14. Logo of recycle 10 47.2 Correct response 132 52.8 Incorrect response 13 47.2 15. Heard about colour coded bins for waste disposal 106 42.4 <td>Diarrhea</td> <td>80</td> <td>32.0</td>	Diarrhea	80	32.0	
For self-hygiene 142 56.8 For family hygiene 18 7.2 Both 90 36.0 9. Sequence of events in defecation USA Correct response 212 84.8 Incorrect response 38 15.2 10. Knowledge on availability of community latrine Yes 204 81.6 No 46 19.4 Yes 156 62.4 No 94 31.8 12. Major illness due to waste contamination Fever 36 14.4 Cold 14 5.6 Diarrhea 30 12.0 All of the above 170 68.0 13. Knowledge on availability of community dustbins Yes 196 78.4 No 54 21.6 14. Logo of recycle 10 52.8 Incorrect response 13 47.2 15. Heard about colour coded bins for waste disposal Yes 106 42.4		110	44.0	
For family hygiene 18 7.2 Both 90 36.0 9. Sequence of events in defecation Correct response 212 84.8 Incorrect response 38 15.2 10. Knowledge on availability of community latrine Yes 204 81.6 No 46 19.4 ***Solid Waste Disposal** 11. Improper disposal of waste is a threat to environment Yes 156 62.4 8.0 No 94 31.8 1.2 12. Major illness due to waste contamination Fever 36 14.4 5.6 Diarrhea 30 12.0 All of the above 170 68.0 13. Knowledge on availability of community dustbins Yes 196 78.4 No 54 21.6 14. Logo of recycle 25.2 Correct response 13 47.2				
Both 90 36.0 9. Sequence of events in defecation 212 84.8 Incorrect response 38 15.2 10. Knowledge on availability of community latrine 204 81.6 No 46 19.4 Solid Waste Disposal 11. Improper disposal of waste is a threat to environment *** Yes 156 62.4 No 94 31.8 12. Major illness due to waste contamination *** *** Fever 36 14.4 Cold 14 5.6 Diarrhea 30 12.0 All of the above 170 68.0 13. Knowledge on availability of community dustbins *** Yes Yes 196 78.4 No 54 21.6 14. Logo of recycle *** 25.28 Correct response 132 52.8 Incorrect response 118 47.2 15. Heard about colour coded bins for waste disposal 42.4				
9. Sequence of events in defecation 212 84.8 Incorrect response 38 15.2 10. Knowledge on availability of community latrine 38 15.2 Yes 204 81.6 No 46 19.4 Solid Waste Disposal 11. Improper disposal of waste is a threat to environment 156 62.4 Yes 156 62.4 No 94 31.8 12. Major illness due to waste contamination 8 14.4 Fever 36 14.4 Cold 14 5.6 Diarrhea 30 12.0 All of the above 170 68.0 13. Knowledge on availability of community dustbins 196 78.4 Yes 196 78.4 No 54 21.6 14. Logo of recycle 132 52.8 1ncorrect response 118 47.2 15. Heard about colour coded bins for waste disposal 170 42.4				
Correct response 212 84.8 Incorrect response 38 15.2 10. Knowledge on availability of community latrine Yes 204 81.6 No 46 19.4 TI. Improper disposal of waste is a threat to environment Yes 156 62.4 No 94 31.8 12. Major illness due to waste contamination Fever 36 14.4 Cold 14 5.6 Diarrhea 30 12.0 All of the above 170 68.0 13. Knowledge on availability of community dustbins Yes 196 78.4 No 54 21.6 14. Logo of recycle Correct response 132 52.8 Incorrect response 118 47.2 15. Heard about colour coded bins for waste disposal Yes 106 42.4		90	36.0	
Incorrect response 38 15.2 10. Knowledge on availability of community latrine 204 81.6 No 46 19.4 Solid Waste Disposal 11. Improper disposal of waste is a threat to environment *** Yes 156 62.4 No 94 31.8 12. Major illness due to waste contamination *** *** Fever 36 14.4 Cold 14 5.6 Diarrhea 30 12.0 All of the above 170 68.0 13. Knowledge on availability of community dustbins *** Yes 196 78.4 No 54 21.6 14. Logo of recycle *** Correct response 132 52.8 Incorrect response 118 47.2 15. Heard about colour coded bins for waste disposal 42.4		212	0.4.0	
10. Knowledge on availability of community latrine Yes				
Yes 204 81.6 No 46 19.4 Solid Waste Disposal 11. Improper disposal of waste is a threat to environment Yes 156 62.4 No 94 31.8 12. Major illness due to waste contamination		38	15.2	
No 46 19.4 Solid Waste Disposal 11. Improper disposal of waste is a threat to environment ***********************************		204	01.6	
11. Improper disposal of waste is a threat to environment Yes				
11. Improper disposal of waste is a threat to environment 156 62.4 No 94 31.8 12. Major illness due to waste contamination		40	17.4	
Yes 156 62.4 No 94 31.8 12. Major illness due to waste contamination Fever 36 14.4 Cold 14 5.6 Diarrhea 30 12.0 All of the above 170 68.0 13. Knowledge on availability of community dustbins Yes 196 78.4 No 54 21.6 14. Logo of recycle Correct response 132 52.8 Incorrect response 118 47.2 15. Heard about colour coded bins for waste disposal 42.4				
No 94 31.8 12. Major illness due to waste contamination Fever 36 14.4 Cold 14 5.6 Diarrhea 30 12.0 All of the above 170 68.0 13. Knowledge on availability of community dustbins Yes 196 78.4 No 54 21.6 14. Logo of recycle Correct response 132 52.8 Incorrect response 118 47.2 15. Heard about colour coded bins for waste disposal Yes 106 42.4	• • •	156	62.4	
12. Major illness due to waste contamination Fever 36 14.4 Cold 14 5.6 Diarrhea 30 12.0 All of the above 170 68.0 13. Knowledge on availability of community dustbins Yes 196 78.4 No 54 21.6 14. Logo of recycle Correct response 132 52.8 Incorrect response 118 47.2 15. Heard about colour coded bins for waste disposal 42.4				
Fever 36 14.4 Cold 14 5.6 Diarrhea 30 12.0 All of the above 170 68.0 13. Knowledge on availability of community dustbins Test 78.4 Yes 196 78.4 No 54 21.6 14. Logo of recycle Correct response Correct response 132 52.8 Incorrect response 118 47.2 15. Heard about colour coded bins for waste disposal Yes 106 42.4		<i>></i> 1	51.0	
Cold 14 5.6 Diarrhea 30 12.0 All of the above 170 68.0 13. Knowledge on availability of community dustbins Yes 196 78.4 No 54 21.6 14. Logo of recycle Correct response 132 52.8 Incorrect response 118 47.2 15. Heard about colour coded bins for waste disposal Yes 106 42.4	•	36	14.4	
Diarrhea 30 12.0 All of the above 170 68.0 13. Knowledge on availability of community dustbins Yes 196 78.4 No 54 21.6 14. Logo of recycle Correct response 132 52.8 Incorrect response 118 47.2 15. Heard about colour coded bins for waste disposal Yes 106 42.4				
All of the above 170 68.0 13. Knowledge on availability of community dustbins Yes 196 78.4 No 54 21.6 14. Logo of recycle Correct response 132 52.8 Incorrect response 118 47.2 15. Heard about colour coded bins for waste disposal Yes 106 42.4				
13. Knowledge on availability of community dustbins Yes 196 78.4 No 54 21.6 14. Logo of recycle Transport of the control of the contro				
Yes 196 78.4 No 54 21.6 14. Logo of recycle Correct response 132 52.8 Incorrect response 118 47.2 15. Heard about colour coded bins for waste disposal Yes 106 42.4				
14. Logo of recycle 132 52.8 Correct response 138 47.2 Incorrect response 118 47.2 15. Heard about colour coded bins for waste disposal 106 42.4		196	78.4	
Correct response 132 52.8 Incorrect response 118 47.2 15. Heard about colour coded bins for waste disposal 106 42.4		54	21.6	
Incorrect response11847.215. Heard about colour coded bins for waste disposal10642.4				
15. Heard about colour coded bins for waste disposal Yes 106 42.4				
Yes 106 42.4		118	47.2	
No 144 57.6				
	No	144	57.6	



Table 3Perception of the Study Subjects

SBA is useful programme for the community Agree 192 76.8	D (' ('	Frequency		
Agree 192 76.8 Disagree 58 23.2 Open-air defecation acts as source of diarrhea disease due to flies 30 8.0 Agree 108 43.2 Open-air defecation acts as source of diarrhea disease due to contaminated water 43.2 8.0 Agree 163 65.2 8.0 Neither agree nor disagree 37 14.8 11.8 Disagree 50 20.0 20.0 Open-air defecation acts as source of diarrhea disease due to contaminated food 37 14.8 Disagree 92 36.8 8.8 Neither agree nor disagree 128 51.2 Improper washing of hands after defecation can cause entry of pathogen 4 78.0 Agree 195 78.0 Neither agree nor disagree 25 10.0 Disagree 195 78.0 Neither agree nor disagree 168 67.2 Neither agree nor disagree 22 8.8 Disagree 194 77.6 Neither agree nor disag	Perception questions	people	%	
Disagree 58 23.2	SBA is useful programme for the community			
Open-air defecation acts as source of diarrhea disease due to flies Agree 122 48.8	Agree	192	76.8	
Agree 122 48.8 Neither agree nor disagree 20 8.0 Open-air defecation acts as source of diarrhea disease due to contaminated water	Disagree	58	23.2	
Neither agree nor disagree 20 8.0 Disagree 108 43.2 Open-air defecation acts as source of diarrhea disease due to contaminated water 163 65.2 Neither agree nor disagree 37 14.8 Disagree 50 20.0 Open-air defecation acts as source of diarrhea disease due to contaminated food Agree 92 36.8 Neither agree nor disagree 30 12.0 Disagree 128 51.2 Improper washing of hands after defecation can cause entry of pathogen Agree 78.0 Neither agree nor disagree 25 10.0 Disagree 30 12.0 Improper disposal of solid waste can contaminate water 40 12.0 Agree 168 67.2 Neither agree nor disagree 22 8.8 Disagree 60 24.0 Improper disposal of waste can cause mosquitoes to breed 4 4 Agree 194 77.6 Neither agree nor disagree 16 6.4 Disagree 16 6.4	Open-air defecation acts as source of diarrhea disease due to flies			
Disagree		122	48.8	
Open-air defecation acts as source of diarrhea disease due to contaminated water 163 65.2 Agree 37 14.8 Disagree 50 20.0 Open-air defecation acts as source of diarrhea disease due to contaminated food 37 14.8 Agree 50 20.0 Open-air defecation acts as source of diarrhea disease due to contaminated food 36.8 30 Agree 92 36.8 30 12.0 Neither agree nor disagree 128 51.2 12.0 Improper washing of hands after defecation can cause entry of pathogen 30 12.0 12.0 Agree 195 78.0	Neither agree nor disagree	20	8.0	
Agree 163 65.2 Neither agree nor disagree 37 14.8 Disagree 50 20.0 Open-air defecation acts as source of diarrhea disease due to contaminated food			43.2	
Neither agree nor disagree 37 14.8 Disagree 50 20.0 Open-air defecation acts as source of diarrhea disease due to contaminated food Agree 36.8 Neither agree nor disagree 30 12.0 Disagree 128 51.2 Improper washing of hands after defecation can cause entry of pathogen 4 78.0 Agree 195 78.0 Neither agree nor disagree 25 10.0 Disagree 30 12.0 Improper disposal of solid waste can contaminate water 40 12.0 Agree 168 67.2 Neither agree nor disagree 22 8.8 Disagree 194 77.6 Neither agree nor disagree 194 77.6 Neither agree nor disagree 16 6.4 Disagree 154 61.6 Neither agree nor disagree 154 61.6 Neither agree nor disagree 154 61.6 Neither agree nor disagree 12 4.8 Disagree 17	Open-air defecation acts as source of diarrhea disease due to contaminated water	er		
Disagree 50 20.0 Open-air defecation acts as source of diarrhea disease due to contaminated food 36.8 Agree 92 36.8 Neither agree nor disagree 30 12.0 Disagree 128 51.2 Improper washing of hands after defecation can cause entry of pathogen		163	65.2	
Open-air defecation acts as source of diarrhea disease due to contaminated food Agree 92 36.8 Neither agree nor disagree 30 12.0 Disagree 128 51.2 Improper washing of hands after defecation can cause entry of pathogen 4 78.0 Agree 195 78.0 Neither agree nor disagree 25 10.0 Disagree 30 12.0 Improper disposal of solid waste can contaminate water 4 8.8 Neither agree nor disagree 22 8.8 Disagree 60 24.0 Improper disposal of waste can cause mosquitoes to breed 194 77.6 Neither agree nor disagree 16 6.4 Disagree 16 6.4 Neither agree nor disagree 154 61.6 All people must actively participate in SBA activities 36 33.6 Agree 154 61.6 Neither agree nor disagree 12 4.8 Disagree 12 4.8 SBA is prorogated for political benefit 74 69	Neither agree nor disagree	37	14.8	
Agree 92 36.8 Neither agree nor disagree 30 12.0 Disagree 128 51.2 Improper washing of hands after defecation can cause entry of pathogen 30 12.0 Agree 195 78.0 Neither agree nor disagree 25 10.0 Disagree 168 67.2 Neither agree nor disagree 22 8.8 Disagree 60 24.0 Improper disposal of waste can cause mosquitoes to breed 30 194 77.6 Neither agree nor disagree 194 77.6 6 Neither agree nor disagree 16 6.4 6.4 Disagree 16 6.4 6.0 All people must actively participate in SBA activities 31 61.6 Neither agree nor disagree 154 61.6 Neither agree nor disagree 12 4.8 Disagree 84 33.6 SBA is prorogated for political benefit 317 69.6 Neither agree nor disagree 174 69.6 Neither agree nor disagree 174 69.6			20.0	
Neither agree nor disagree 30 12.0 Disagree 128 51.2 Improper washing of hands after defecation can cause entry of pathogen 30 12.0 Agree 195 78.0 Neither agree nor disagree 25 10.0 Disagree 30 12.0 Improper disposal of solid waste can contaminate water 30 12.0 Agree 168 67.2 Neither agree nor disagree 22 8.8 Disagree 194 77.6 Neither agree nor disagree 16 6.4 Disagree 16 6.4 Disagree 154 61.6 Neither agree nor disagree 154 61.6 Neither agree nor disagree 12 4.8 Disagree 12 4.8 Disagree 84 33.6 SBA is prorogated for political benefit 174 69.6 Neither agree nor disagree 174 69.6 Neither agree nor disagree 174 69.6	Open-air defecation acts as source of diarrhea disease due to contaminated food	i		
Disagree 128 51.2 Improper washing of hands after defecation can cause entry of pathogen Agree 195 78.0 Neither agree nor disagree 25 10.0 Disagree 30 12.0 Improper disposal of solid waste can contaminate water 8 67.2 Neither agree nor disagree 22 8.8 Disagree 60 24.0 Improper disposal of waste can cause mosquitoes to breed 8 Agree 194 77.6 Neither agree nor disagree 16 6.4 Disagree 40 16.0 All people must actively participate in SBA activities 8 33.6 Neither agree nor disagree 12 4.8 Disagree 84 33.6 SBA is prorogated for political benefit 4 69.6 Neither agree nor disagree 174 69.6 Neither agree nor disagree 174 69.6 Neither agree nor disagree 52 20.8		92	36.8	
Improper washing of hands after defecation can cause entry of pathogen 195 78.0 Neither agree nor disagree 25 10.0 Disagree 30 12.0 Improper disposal of solid waste can contaminate water Agree 168 67.2 Neither agree nor disagree 22 8.8 Disagree 60 24.0 Improper disposal of waste can cause mosquitoes to breed Agree 194 77.6 Neither agree nor disagree 16 6.4 Disagree 16 6.4 Disagree 40 16.0 All people must actively participate in SBA activities Agree 154 61.6 Neither agree nor disagree 12 4.8 Disagree 84 33.6 SBA is prorogated for political benefit Agree 174 69.6 Neither agree nor disagree 52 20.8	Neither agree nor disagree	30	12.0	
Agree 195 78.0 Neither agree nor disagree 25 10.0 Disagree 30 12.0 Improper disposal of solid waste can contaminate water		128	51.2	
Neither agree nor disagree 25 10.0 Disagree 30 12.0 Improper disposal of solid waste can contaminate water	Improper washing of hands after defecation can cause entry of pathogen			
Disagree 30 12.0 Improper disposal of solid waste can contaminate water		195	78.0	
Improper disposal of solid waste can contaminate water 168 67.2 Agree 168 67.2 Neither agree nor disagree 22 8.8 Disagree 60 24.0 Improper disposal of waste can cause mosquitoes to breed 77.6 Agree 194 77.6 Neither agree nor disagree 16 6.4 Disagree 40 16.0 All people must actively participate in SBA activities 154 61.6 Neither agree nor disagree 12 4.8 Disagree 84 33.6 SBA is prorogated for political benefit 49.6 69.6 Neither agree nor disagree 174 69.6 Neither agree nor disagree 52 20.8	Neither agree nor disagree	25	10.0	
Agree 168 67.2 Neither agree nor disagree 22 8.8 Disagree 60 24.0 Improper disposal of waste can cause mosquitoes to breed Agree 194 77.6 Neither agree nor disagree 16 6.4 Disagree 40 16.0 All people must actively participate in SBA activities Agree 154 61.6 Neither agree nor disagree 12 4.8 Disagree 84 33.6 SBA is prorogated for political benefit Agree 174 69.6 Neither agree nor disagree 52 20.8	Disagree	30	12.0	
Neither agree nor disagree 22 8.8 Disagree 60 24.0 Improper disposal of waste can cause mosquitoes to breed Agree 194 77.6 Neither agree nor disagree 16 6.4 Disagree 40 16.0 All people must actively participate in SBA activities Agree 154 61.6 Neither agree nor disagree 12 4.8 Disagree 84 33.6 SBA is prorogated for political benefit Agree 174 69.6 Neither agree nor disagree 52 20.8	Improper disposal of solid waste can contaminate water			
Disagree 60 24.0 Improper disposal of waste can cause mosquitoes to breed	Agree	168	67.2	
Improper disposal of waste can cause mosquitoes to breed Agree 194 77.6 Neither agree nor disagree 16 6.4 Disagree 40 16.0 All people must actively participate in SBA activities Agree 154 61.6 Neither agree nor disagree 12 4.8 Disagree 84 33.6 SBA is prorogated for political benefit Agree 174 69.6 Neither agree nor disagree 52 20.8	Neither agree nor disagree	22	8.8	
Agree 194 77.6 Neither agree nor disagree 16 6.4 Disagree 40 16.0 All people must actively participate in SBA activities 154 61.6 Neither agree nor disagree 12 4.8 Disagree 84 33.6 SBA is prorogated for political benefit 40 174 69.6 Neither agree nor disagree 52 20.8	Disagree	60	24.0	
Neither agree nor disagree 16 6.4 Disagree 40 16.0 All people must actively participate in SBA activities	Improper disposal of waste can cause mosquitoes to breed			
Disagree 40 16.0 All people must actively participate in SBA activities	Agree	194	77.6	
All people must actively participate in SBA activities Agree 154 61.6 Neither agree nor disagree 12 4.8 Disagree 84 33.6 SBA is prorogated for political benefit Agree 174 69.6 Neither agree nor disagree 52 20.8	Neither agree nor disagree	16	6.4	
Agree 154 61.6 Neither agree nor disagree 12 4.8 Disagree 84 33.6 SBA is prorogated for political benefit Agree 174 69.6 Neither agree nor disagree 52 20.8	Disagree	40	16.0	
Neither agree nor disagree 12 4.8 Disagree 84 33.6 SBA is prorogated for political benefit	All people must actively participate in SBA activities			
Disagree8433.6SBA is prorogated for political benefit17469.6Agree17469.6Neither agree nor disagree5220.8				
SBA is prorogated for political benefit Agree 174 69.6 Neither agree nor disagree 52 20.8			4.8	
Agree 174 69.6 Neither agree nor disagree 52 20.8		84	33.6	
Neither agree nor disagree 52 20.8	SBA is prorogated for political benefit			
		174	69.6	
Disagrap 42 17.2	Neither agree nor disagree	52	20.8	
Disagree 43 17.2	Disagree	43	17.2	

Most of the respondents 192 (76.8%) agreed that SBA programme is useful to community and rest of them 58 (23.2%) do not agree to this statement. 122 participants (48.8%) think that open-air defecation can cause diarrhea due to flies, 163 participants (65.2%) – due to contamination of water, only 92 participants (36.8%) – due to contamination of food.

Most of them 195 (78.0%) of agree that improper washing of hands after defecation can cause entry of pathogen and cause infections. Only 168 (67.2%) of study participants agree to that improper disposal of waste can pollute water and 194 (77.6%) agree that improper disposal of waste can act as source of mosquito to breed. 154 (61.6%) of people agree to the statement that everyone should actively participate in SBA activities. Most of them 174 (69.6%) agree that SBA is propagated for political benefit.

Association between educational status and level of knowledge and perception among study subjects (Table 4) based on their response comes to statistically significant as the education status increases the level knowledge and perception score regarding SBA increases.

Table 5 shows practices of Swachh Bharat Abhiyan among the study subjects.

Most of them 182 (72.8 %) have toilet facilities in home, still 62 (24.8%) prefer for open-air defecation and 72 (28.8%) use community latrines for open-air defecation. Practices regarding personal hygiene, only 58.0% have the habit of handwashing after defecation, 92.4% do not use soap and water for cleaning hands, only 1.2% practice proper steps of handwashing. Only 56.8% use community dustbins for SWD, 67.2% prefer to throw garbage in and around house premise. Community participation is only 81 (32.4%) in SBA related activities and almost everyone 238 (95.2%) agreed to motivate people in participation of SBA related activities.



Table 4Association between Educational Status and Level of Knowledge and Perception among Study Subjects

Educational status	Knowledge, people (%)		Perception, people (%)			
Educational status	Good	Average	Poor	Good	Average	Poor
Illiterate	52 (47.3)	30 (26.5)	17 (15.0)	70 (63.6)	16 (14.2)	13 (15.0)
Up to High school	66 (58.4)	37 (33.6)	21 (19.1)	80 (70.8)	23 (20.9)	21 (15.5)
Graduate	24 (88.9)	3 (11.1)	-	24 (88.9)	3 (11.1)	-
	P<0.05*			P<0.05*		

Note. *p<0.05 significant by applying Chi Square test

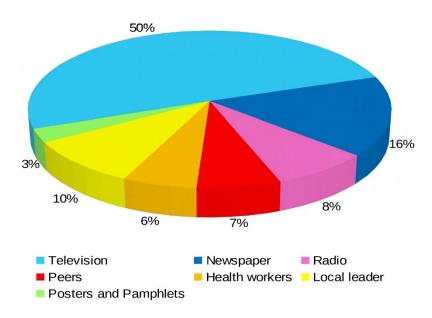
Table 5 *Practices of Swachh Bharat Abhiyan among the Study Subjects*

Component	Compliance -	Frequency		
Component	Comphance	people	%	
Subjects having toilet facilities in house	Yes	182	72.8	
Subjects having toilet facilities in house	No	68	27.2	
Subjects preferring open defeation free	Yes	62	24.8	
Subjects preferring open defecation free	No	188	75.2	
Using community sanitary latrines for defecation	Yes	72	28.8	
Osing community samuary fautines for defectation	No	178	71.2	
Proper handwashing after going to latrines	Yes	145	58.0	
Proper handwashing after going to lauriles	No	155	42.0	
Hains hath soon and water often defeartion	Yes	19	7.6	
Using both soap and water after defecation	No	231	92.4	
Practicing proper steps of handwashing	Yes	3	1.2	
Tractioning proper steps of mandwashing	No	247	98.8	
Using community bin for solid waste disposal	Yes	142	56.8	
Osing community on for solid waste disposar	No	108	44.2	
Throwing of garbage waste in nearby places	Yes	168	67.2	
Throwing of garbage waste in hearby places	No	82	33.8	
Participated in SBA activities	Yes	81	32.4	
i arucipated in SDA activities	No	169	67.6	
Motivate people to participate in SBA activities	Yes	238	95.2	
Motivate people to participate in SBA activities	No	12	4.8	

Television and Newspaper were found to be the main source of information about SBA (Figure 1): 126

participants (50.4%) and 41 participants (16.4%) accordingly.

Figure 1Distribution of Source for Information

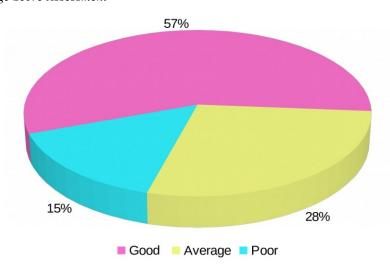




More than half of the study participants 142 (56.8%) had good knowledge score >5, others 70 (28.0%) had

average knowledge and 38 (15.2%) had poor knowledge (Figure 2).

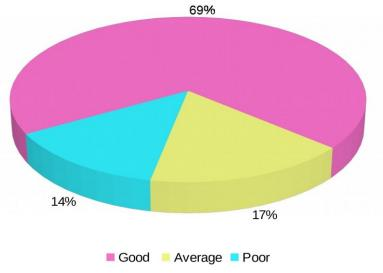
Figure 2
Distribution of Knowledge Score Assessment



More than half of the study participants 174 (69.6%) have good perception score >5, others 42 (16.8%) have

average perception and 34 (13.6%) have poor perception (Figure 3).

Figure 3Distribution of Perception Score Assessment



Discussion

In the present study, majority of the respondents belonged to 21-30 years' age group (29.6%). Mean age was 47.6 \pm 9.8; were females 156 (62.7%), and were Hindus 206 (82.4%). Most of them lived in joint family 167 (66.8%). Regarding educational status 99 (39.6%) were illiterate, and rest were literate, only 33 (13.2%) were unemployed rest of them were employed, majority belonged to Socioeconomic Status (SES) Class II and Class III as per BG Prasad Classification updated.

In a similar study conducted in Jharkhand (Asian Development Research Institute, 2017), it was found that 39.0% of their study participants belonged to 21–30 years' age group. Majority were female participants (76.0%) and 34.0% were illiterates.

Another study in Nalgonda district, Telangana (Kishore et al., 2018) showed that 29.6% belonged to 21–30 years' age group, with predominantly female participants (56.1%), 96.6% was Hindus, 62.5% were literates, and 38.4% belonged to middle class similar to our study.

In another study done in Karnataka (Jeratagi et al., 2017), most of them (49.2%) belonged to SES Class IV followed by Class V (42.8%), where as in the present study, no one belonged to SES Class V.

The present study revealed that most of the respondents 226 (90.4%) had heard about SBA, which is similar to the studies 91.31% (Pradhan, 2017) and 93.62% were aware of SBA (Asian Development Research Institute, 2017).

International Journal of Science Annals, Vol. 5, No. 1-2, 2022 print ISSN: 2617-2682; online ISSN: 2707-3637; DOI:10.26697/ijsa



Others studies done in Nalgonda districts that 204 (62.2%) out of 328 participants have heard about SBA (Kishore et al., 2018). In a study, conducted in Uttar Pradesh and Madhya Pradesh, was found that only 24.0% of their study participants were aware of SBA, which was quite low as compared to the present study (Swain & Pathela, 2016).

In the present study, out of 226 subjects who were aware about SBA, majority 165 (82.84%) of them have identified both eliminating open field defecation and promoting proper solid waste disposal as objectives of SBA, which is similar to this study (Kishore et al., 2018). Present study stated that 50 (95%) of the study subjects have identified eliminating open field defecation as one of the objective of SBA which is low compared to the findings in another study 93.0% (Asian Development Research Institute, 2017). 65.0% of the subjects in our study knew that promoting proper solid waste disposal as one of the objectives of SBA, where this is 87.7% (Kishore et al., 2018) and 62.3% (Asian Development Research Institute, 2017).

In our study most of them 183 (73.2%) are aware that ODF is a big threat to environment. Regarding major illness due to open-air defecation only 110 (44.0%) of them are aware about it, 80 (32.0%) of them told diarrhea as major illness followed by fever and cold. In a study conducted in rural areas of Tamilnadu a majority 87.2% (Anuradha et al., 2017) did not know that diseases could be spread due to the practice of open-air defecation, which is consistent with our study. However, in a study only a few out of the sample population (14.5%) were not aware of the harmful effects of open-air defecation (Geeta & Kumar, 2014).

More than half of my study population 142 (56.8%) were aware that handwashing after defecation is only for self-hygiene and 212 (84.8%) were aware about the sequence of events in defecation. Knowledge regarding availability of community latrine is known to most 204 (81.6%) of them in this village. However, similar other studies reported much higher prevalence of handwashing with soap after defecation by 69.8% (Kishore et al., 2018). In another study, 89.0% of their study participants used to wash their hands before eating and 92.0% of them washed after defecation (Swain & Pathela, 2016).

In our study most of them 156 (73.2%) are aware that SWD is a big threat to environment. Similarly, 74.7% respondents were aware solid waste management as very important (Usha et al., 2020).

Regarding major illness due to SWD, most of them 170 (68.0%) of them are aware about it. Knowledge regarding availability of community dustbin is known to most 196 (78.4%) of them in this village.

Television 126 (50.4%) and newspaper 41 (16.4%) were found to be the main source of information about SBA. Similar results television (84.31%) and newspaper (39.21%) were found to be the main source of information (Kishore et al., 2018).

Present study found that 76.8% of the subjects felt that SBA is a useful programme for the community. In another study 76.1% of the subjects agreed that SBA helps in the development of the country and 54.3%

agreed that SBA has brought changes on the ground level (Pradhan, 2017).

In another study conducted in Pune, it was found that 80.4% subjects thought that there is need of SBA and 72.8% felt that SBA is effective (Anuradhaet al., 2017). These findings reflect the positive perception of the community towards SBA. In another study found that 85.8% of the subjects felt that SBA is a useful programme for the community (Kishore et al., 2018).

Current study revealed that only 61.6% of the study subjects thought that all the people must actively participate in SBA activities. In similar study, done by Kishore et al. (2018), found 75.6% of the subjects wanted to participate.

Though majority of the participants had positive attitude, interestingly 69.6% felt that political benefits is other side of the coin for propagating SBA which is higher when compared to (Kishore et al., 2018).

Most of them 182 (72.8%) have toilet facilities in home, still 62 (22.0%) prefer for open-air defecation and 72 (28.8%) use community latrines for ODF.

The study conducted at Nalgonda district reported 26.5% as prevalence of open-field defecation, similar to the study findings 33.1% by Anuradha et al. (2017) and 17.0% by Kuberan et al. (2015).

Practices regarding disposal of household solid waste in community dustbins in the present study were 58.2%, 67.2% prefer to throw garbage's in and around house premises.

Although similar study reported even higher proportion (61.0%) of waste disposal at appropriate sites (community dustbins and dump trucks), still 39.0% of them indiscriminately threw the waste (Yaoda et al., 2014), which is slightly higher than the present study (32.4%). Only 4.0% were utilizing community dustbins and most of them (83.0%) disposed household waste in open field (Swain & Pathela, 2016).

Community participation is only 81 (32.4%) in SBA related activities and almost everyone 238 (95.8%) agreed to motivate people in participation of SBA related activities. Only 26.0% of the subjects have participated in SBA activities; however, 59.3% of the participants would like to motivate people to participate in SBA activities (Kishore et al., 2018). Contrast findings were observed in report (Asian Development Research Institute, 2017) which showed that 94.0% subjects have participated in SBA.

Practices regarding personal hygiene, only 58.0% have the habit of handwashing after defecation, 92.4% do not use soap and water for cleaning hands. Contrasting findings were observed 83.0% by Kuberan et al. (2015) and 82.0% by Jeratagi et al. (2017).

Conclusions

The present study found that majority of the subjects were aware of SBA and its objectives were known only less subjects and most of them were having positive attitude and perception towards SBA. Though most of the people were having positive perception only 32.4% have participated in SBA activities and the main source of information was found to be television and newspaper.

International Journal of Science Annals, Vol. 5, No. 1-2, 2022 print ISSN: 2617-2682; online ISSN: 2707-3637; DOI:10.26697/ijsa



24.8% of the subjects preferred open field defecation and 56.8% of the subjects were disposing solid waste in community bins. The proportion of people disposing solid waste in community bins and using soap and water for handwashing was significantly higher among people who were aware about SBA. Increasing awareness regarding health hazards of open-air defecation and improper disposal of waste will create a change in their behavior in adopting healthy lifestyle. Planning and conducting Information Education Communication activities on this important issue on a regular basis is necessary. Effective political extremely administrative support is needed to scale up the sanitation program.

Acknowledgments

Authors are thankful to Indian Council of Medical Research for considering this study under "Short Term Studentship Programme 2021". We heartily acknowledge the cooperation and support of Team Adiyakamangalam PHC for supporting this study.

Ethical Approval

Institutional Ethical Committee approval was obtained from the institution, No. 012/IEC/GTMC/2019 from 03/05/2019.

Funding Source

This research did not receive any outside funding or support.

References

- Anuradha, R., Dutta, R., Raja, J. D., Lawrence, D., Timsi, J., & Sivaprakasam, P. (2017). Role of community in Swachh Bharat mission. Their knowledge, attitude and practices of sanitary latrine usage in rural areas, Tamil Nadu. *Indian Journal of Community Medicine*, 42(2), 107-110. https://doi.org/10.4103/0970-0218.205213
- Asian Development Research Institute. (2017, July 05). Impact assessment of Swachh Bharat Abhiyan project implemented by Aarogya foundation India in blocks of Jharkhand state [Report]. https://www.ekal.org/pdf/swachh-bharatabhiyan-project.pdf
- Bhattacharya, S. K. (2003). Progress in the prevention and control of diarrhoeal diseases since Independence. *The National Medical Journal of India,* 16(2), 15-19. https://pubmed.ncbi.nlm.nih.gov/12816201/
- Chaudhary, A. (2017). Swachh Bharat mission Need, objective and impact. *International Journal for Research in Management and Pharmacy*, 6(2), 24-28. https://www.raijmr.com/ijrmp/wp-content/uploads/2017/11/IJRMP_2017_vol06_iss ue 01 02.pdf
- Ganesh, K. S, Sitanshu, K. S, & Animesh, J. (2011)

 Health and environmental sanitation in India:

 Issues for prioritizing control strategies. *Indian Journal of Occupational and Environmental Medicine*, 15(3), 93-96.

- https://doi.org/10.4103/0019-5278.93196
- Geeta, J., & Kumar, S. S. (2014). Open defecation: Awareness and practices of rural districts of Tamil Nadu, India. *International Journal of Scientific Research*, 3(5), 537-539. https://www.worldwidejournals.com/international-journal-of-scientific-research-(IJSR)/fileview.php?val=May_2014_1493041297 176.pdf
- Gopal, S., Sarkar, R., Banda, K., Govindarajan, J., Harijan, B. B., Jeyakumar, M. B., Mitta, P., Sadanala, M. E., Selwyn, T., Suresh, C. R., Devadason, P., Thomas, V. A., Kumar, R., Selvapandian, D., Kang, G., & Balraj, V. (2009). Study of water supply & sanitation practices in India using geographic information systems: some design & other considerations in a village setting. The Indian Journal of Medical Research, 129(3), 233-241. https://pubmed.ncbi.nlm.nih.gov/19491414/
- Jeratagi, S., Kumar, Y., & Mallapur, M. D. (2017).

 Awareness about sanitary toilets in a rural area of north Karnataka, India: A cross sectional study.

 International Journal of Community Medicine and Public Health, 4(2), 363-369. https://doi.org/10.18203/2394-6040.ijcmph20170256
- Kishore, Y. J., Naidu, N. K., Sreeharshika, D., Harikrishna, B., & Malhotra, V. (2018). Study to assess knowledge, perception and practices regarding Swachh Bharat Abhiyan among rural people of Nalgonda district in Telangana state. *International Journal of Community Medicine and Public Health*, 5(8), 3399-3405. https://doi.org/10.18203/2394-6040.ijcmph20183069
- Kuberan, A., Singh, A. K., Kasav, J. B., Prasad, S., Surapaneni, K. M., Upadhyay, V., & Joshi, A. (2015). Water and sanitation hygiene knowledge, attitude, and practices among household members living in rural setting of India. *Journal of Natural Science, Biology, and Medicine*, 6(Suppl. 1), S69–S74. https://doi.org/10.4103/0976-9668.166090
- Melnyk, Yu. B. (2020). International view at health: World after pandemic COVID-19. *International Journal of Science Annals*, 3(2), 24-32. https://doi.org/10.26697/ijsa.2020.2.4
- Ministry of Jal Shakti. (2017). About Swachh Bharat Mission. Department of Drinking Water and Sanitation.
- https://swachhbharatmission.gov.in/sbmcms/index.htm Nath, K. J. (2003). Home hygiene and environmental sanitation: A country situation analysis for India. *International Journal of Environmental Health and Research*, *13*(Suppl. 1), S19-S28. https://doi.org/10.1080/0960312031000102778
- Pandve, H. T. (2008). Environmental sanitation: An ignored issue in India. *Indian Journal of Occupational and Environmental Medicine*, 12(1), 40. https://doi.org/10.4103/0019-5278.40816
- Pradhan, P. (2017). Swachh Bharat Abhiyan and the Indian Media. *Journal of Content, Community & Communication*, 5, 43-51. https://www.amity.edu/gwalior/jccc/pdf/jcc-

International Journal of Science Annals, Vol. 5, No. 1-2, 2022 print ISSN: 2617-2682; online ISSN: 2707-3637; DOI:10.26697/ijsa



- journal-june-2017-06092017-50-58.pdf
- Pruss-Ustun, A., Bos, R., Gore, F., & Bartram, J. (2008). Safer water, better health: Costs, benefits and sustainability of interventions to protect and promote health. World Health Organization. https://apps.who.int/iris/handle/10665/43840
- Singh, M. (2008, November 18). *PM's speech at the third South Asian Conference on sanitation*. Archive PMO. https://archivepmo.nic.in/drmanmohansingh/spee ch-details.php?nodeid=729
- Swain, P., & Pathela, S. (2016). Status of sanitation and hygiene practices in the context of "Swachh Bharat Abhiyan" in two districts of India. *International Journal of Community Medicine and Public Health*, 3(11), 3140-3146. https://doi.org/10.18203/2394-6040.ijcmph20163925
- Usha, T., Ramandeep, Sachdev, A., Gupta, A. (2020). Knowledge, perception and practice about solid and liquid waste disposalin Shimla city of Himachal Pradesh. *Himalayan Journal of*

- Community Medicine and Public Health, 1(2), 34-38.
- https://www.himjournals.com/articles/68_Knowl edge_Perception_and_Practice_about_Solid_and _Liquid_Waste_Disposalin_Shimla_City_of_Hi machal Pradesh
- World Health Organization, & United Nations Children's Fund (UNICEF). (2014). *Progress on sanitation and drinking water: 2014 update.* World Health Organization.
 - https://apps.who.int/iris/handle/10665/112727
- World Health Organization, & United Nations Children's Fund (UNICEF). (2017). *Progress on drinking water, sanitation and hygiene: 2017 update and SDG baselines*. World Health Organization. https://apps.who.int/iris/handle/10665/258617
- Yoada, R. M., Chirawurah, D., & Adongo, P. B. (2014). Domestic waste disposal practice and perceptions of private sector waste management in urban Accra. *BMC Public Health*, *14*, 697. https://doi.org/10.1186/1471-2458-14-697

Cite this article as:

Madhankumar, V., Udhayabashkaran, K., Arularasan, S., & Kayalvizhli, P. (2022). Impact of knowledge and perception of the Swachh Bharat Abhiyan on the health behavior patterns of rural residents in India. *International Journal of Science Annals*, 5(1-2), 9–18. https://doi.org/10.26697/ijsa.2022.1-2.2

The electronic version of this article is complete. It can be found online in the IJSA Archive https://ijsa.culturehealth.org/en/arhiv



This is an Open Access article distributed under the terms of the Creative Commons Attribution License, which permits unrestricted use, distribution, and reproduction in any medium, provided the original work is properly cited (http://creativecommons.org/licenses/by/4.0/deed.en).