Vol. 02, No. 4 (2020) 463-478, doi: 10.24874/PES0204.013



Proceedings on Engineering Sciences



www.pesjournal.net

BIG DATA A PARADIGM SHIFT IN HRM RESEARCH FRONTIER REVIEW

Shujahat Ali¹ Wajahat Ali Ghulam Waqas Ali Rehan Najeeb Khan

Keywords:

Big Data; Human Resource Management; Analytics; Unstructured Data



A B S T R A C T

Every organization is moving towards new concepts and philosophies. Big Data is a growing broad concept and philosophy for many. A lot is need do on Big Data in context of IT world. In perspective of Human Resource and Big Data is at initial level where things are bit confusing and many HR Specialists still unaware of this term. Big data is such kind of data, which resides and keep evolving to grow more day-by-day due to its dynamic nature. Big Data imbue numerous potential can be used in area of HRM. Big Data will caste new paradigm shift is HRM, where HR managers can easily decide and execute new HR strategies of future. Big Data will replace the old HR practices by ministering new techniques and policies by Technology, Analytics and Software inclination in every organization with time to come. Through analysis of literature and published research, we revealed that most of researchers are using the observational technique and data produced by algorithms and software as well as organizational process.

© 2020 Published by Faculty of Engineering

1. INTRODUCTION

We are living in era where data generated by machines and humans reached to level called Big Data (Luís Pereira & Costa, 2019). Its valid ever for decision maker to have right data set and knowledge acquired from it (Badea et al., 2018b). Civilization has been constructing steady torrent of data since date of confinement. Data exists in every span of life. Exclusively in recent years, data start to grow and point towards newer dimensions where analytics, data mining, statistical data analysis and I.T is inculcated in the world over (Abbasi et al., 2016). With emergence progressive, term like Big Data HR moves towards a new paradigm shift where dynamics of Past HR practices modified to innovative techniques. Where as in past HR, recruiters need to follow lengthy recruitment and selection process to fill-up the vacancies, they also required to manage tedious reporting and follow-up's procedures. Moreover, they need to go through the piles of resumes, which make their job time-consuming and resource wasting (Zang & Ye, 2015).

Before, Big Data it seems like the job of HR department is just intuition based where things are monitored and evaluated based on one's perception and thoughts. HR became boring due to old practices of past but big data comes with the new add-on impulse to change old thoughts and practices (S. McLean et al., 2016). Now, one cannot move beyond without noticed there is examining you by the data which exists in any type of

¹ Corresponding author: Shujahat Ali Email: shujahat@must.edu.pk nature e.g. someone shows a desire for a coffee or a crisp his/her data is gathered, stored and maybe that organization is working on data to gather trends and statistics for future. Similarly, HR manager kept an eye on their employee's daily activities and observed them keenly(CIPD, 2013). So, that they can manage and gather data of all the employees.

The discovery of Big Data, administration & management, Human Resource Management would be precise, proficient and unbiased with times to come. World of business is tremendously facing new developments in their Human Resource Management with new concept of Big Data. Big Data brought in new venues for HRM. No doubt, Big Data is just a growing concept for many but those who are modifying their HR, they will get benefits out of it, and they will have a competitive edge over many. Big data brought is a new paradigm shift in HRM.

2. LITERATURE REVIEW

Big Data apprehension of large-volume, complex, increasing amount of data sets with autonomous sources of information. These characteristics make big data an emerging field and help to endeavor more in HR (X. Wu et al., 2013). Data type is growing with the amazing hustle, which is causing new emergent services such as phenomenon of cloud computing, high tech software and network based on social links. Data has become a basic resource. In Business, the management and utilization of big data are gearing much of the attention to every aspect (Xiaofeng & Xiang, 2013). The Big Data is blend of unstructured and semi structured data that relates to the datasets whose magnitude is beyond ability of commonly used automated software tools and techniques towards apprehend, manage, and process relevant data in an appropriate manner. Analyses of Big Data patterns will help in decision making and extend the needed for future potential growth of any organization or system (Abbasi et al., 2016).

2.1 Concept of Big Data

"Big Data" considered as whose relevant size is beyond the capability of the specialized automated database software tool and techniques which are used to capture, having the storage, as well as accomplish and analyze. Amount of data in this globe is on increment pace as exponentially, about 90% of data not captured or even if captured, not considered in process of analysis (Manyika et al., 2011). Just like most progressing views, scholars have not achieved unanimity how to define and describe Big Data. However, many ascribe Big Data five adjectives. These adjectives are huge, tremendous progress, expansion, a new approach, a more convincing result. Moreover, they hold different views on defining of Big Data, but they give a cohesive consideration that Big Data has four basic features: There are 4 V's Volume, Variety, Velocity, and Value (Turnbull et al., 2015). As Meerja et al. (2016) the understanding of big data will ease practices. Similarly, Y. Li (2018) it will help HR professional and practitioners to implement their strategies in an effective and efficient manner.

3. METHODOLOGY

The comprehensive literature review performed. We employed the summarized literature review, metaanalysis and at the final stage did the qualitative analysis of Meta-analysis using NVivo version 12. We conducted the word cloud and word tree analysis to understand the research frameworks. The results of meta-analysis and qualitative analysis compared. The conclusions drawn from the analysis for future researchers. As Ali et al. (2017) used qualitative analysis and advocated that is getting valid than ever to understand theory and practices.

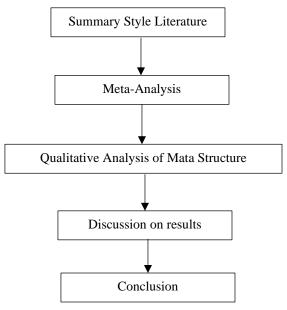


Figure 1. Proposed methodology for research

Textual Analysis of Systematic Literature Review

To make literature streams more clear. We have conducted a qualitative analysis using Nvivo for every section.

Analysis Technique

The text analysis of analysis technique (Analysis Technique Figure 2 Word Tree and Figure 3 World Cloud) revealed that observation analysis is the highly used technique. It was also evident that researchers used surveys, algorithm, and modeling as well. The words tree helps researchers to visualize the different context of the data; it is very interactive tool to represent the data.

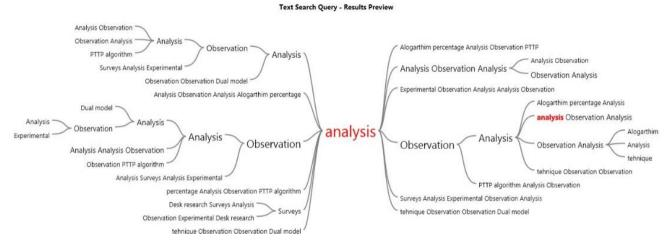


Figure 2: Analysis technique Word Tree



Figure 3. Analysis Technique Word Cloud

We analyzed and revealed that mostly the reseacheres are using health care, algoritham generated data available for decision making (Data Collection Figure 4 Word Tree and Figure 5 Word Cloud). Data from network systems is also employed for the research. Words cloud are always depends on the frequency of the words.

The researchers are mainly foucsed on big data leap forwarding for (Main Focus Figure 6 and Figure 7) system design, skill enhancement, knowldedge managemnt,corporate challenges, public policy, cloud computing, and learning strategies.

Text Search Query - Results Preview

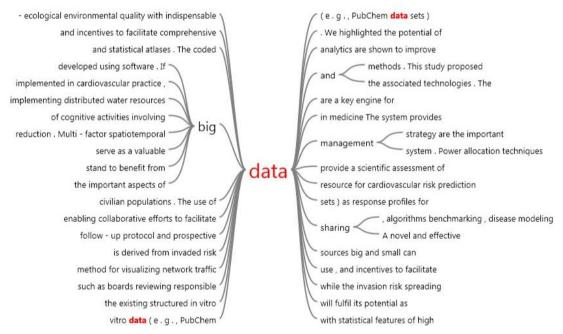


Figure 4. Data Collection Word Tree



Figure 5. Data Collection Word Cloud

Text Search Query - Results Preview




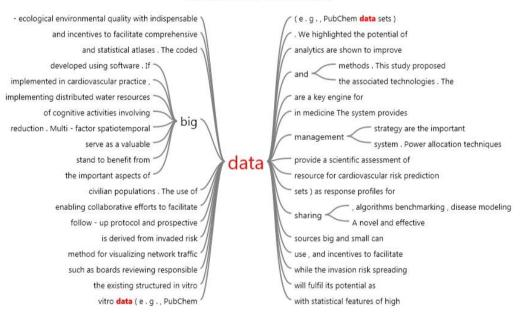




Figure 7. Main Focus Word Cloud

Major Findings

While investigting major findings of the literature it was revealed in (Major Findings Figure 8 and Figure 9) dveleoping as software, implentation, resource utilization, cognative factors, valuadtion, reduction, multifatorization and identification of important aspects where broughtout. These where vital areas in the upbringing of the organization. The spinoff of these findings is to implement associated technologies providing scientific assessments, risk prediction, benchmarking, modeling shaing of algorithems, novel effectivness.



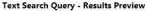
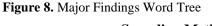




Figure 9. Major Findings Word Cloud



Sampling Method

Sampling technique analysis revealed that researchers in the filed of big data are using multistage random sampling, and stratefied sampling as shown (Figure 10 and Figure 11 of Sample).

Source

All the research used in the study is extracted from journals (table 1 in Appendix). Most of the papers were published in the juonrals (Figure 13 Word Cloud of Source and Figure 12 Word Tree) of information system, networks, cloud computing, environment, production, engineering tools and managemnet based journals.

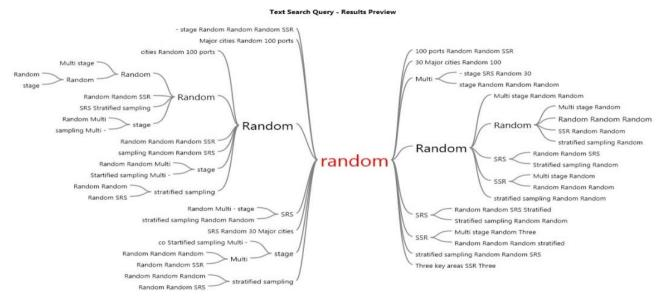

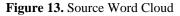


Figure 10. Sampling Method Word Tree



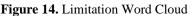
Text Search Query - Results Preview AGRO FOOD INDUSTRY HI - TECH ADVANCED MANUFACTURING TECHNOLOGY IEEE AND APPLICATIONS INFORMATION SYSTEMS FRONTIERS ANAESTHESIA IEEE JOURNAL OF AND SOFTWARE AD HOC NETWORKS BIOMEDICAL AND HEALTH INFORMATICS BRITISH JOURNAL OF ANAESTHESIA IEEE - FRONTIERS IN DATA IEEE CLOUD COMPUTING Chinese CIVIL ENGINEERING < - JOURNAL OF ENVIRONMENTAL RESEARCH Cluster Computing - The APPLIED ECOLOGY IN ECOLOGY AND THE ENVIRONMENT COMPLEXITY JOURNAL CLEANER PRODUCTION GENERATION COMPUTER SYSTEMS - THE JOURNAL OF OF ENVIRONMENTAL STUDIES ISPRS INTERNATIONAL OF ENVIRONMENTAL STUDIES ISPRS INTERNATIONAL journal SUPERCOMPUTING NATURE REVIEWS CARDIOLOGY ESCIENCE INFORMATION PROCESSING & MANAGEMENT NETWORKS ➢ JOURNAL OF CLEANER PRODUCTION gastrointestinal surgery BMC physiology PRODUCTION GEO - INFORMATION AGRO FOOD JOURNAL OF CLEANER PRODUCTION COMPLEXITY INTERNAL MEDICINE MULTIMEDIA TOOLS AND SOCIETY BMJ OPEN - KSCE MANAGEMENT INFORMATION SYSTEMS POLISH Tools and Applications NATURE -Networks Soware Tools and KSCE JOURNAL OF CIVIL ENGINEERING SUPERCOMPUTING NATURE REVIEWS CARDIOLOGY management IEEE ACCESS AMBIO BRITISH SYSTEMS AND SOFTWARE AD OF MANAGEMENT INFORMATION SYSTEMS POLISH

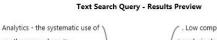


Limitation

Limitations sections revealed low efficiency, latency response, storage implication, use of training and resource handling, these limitations spinoff in low complexity objectivity comparison, data mining and management.







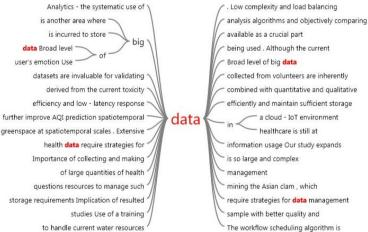


Figure 15. Limitation Word Tree

Proposed Frame Work for Big Data Adoption and Research

Based on results we revealed that a comprehensive frame work for efficient adoption of Big Data analysis, research forntiers in future research studies.

Volume (Capacity)

Large-scale in Capacity is the most fundamental feature of Big Data few years back data scaled up to the huge amount. Which are 2.5 Exabyte (2.5×1018) of data formulated by every passing day.

Scholars share three reasons:

- 1. Appeal in the usage of the Internet, which made the flow and sharing of data fast.
- 2. A considerable increase in capacity of data acquisition among people and devices, which lead to addition in unstructured data sizes.
- 3. The approaches and techniques of individual data processing have experienced new ways to measure and analyze the data (IBM big data hub). No one can measure its size, and it is hard to halt big data to specific limitations as data volume is adding day by day.

Variety (The Diversity)

Complex data (structured & amp; unstructured data) is a distinction of Big Data, mainly instructed data. From last many years, we have a large amount of data around us, which exists in a structured format but with fast evolution of the Internet and smart technology, more and more data formulated in the form of unstructured data, which gives birth to broad concept of Big Data. (Schöch, 2013). However, this unstructured data is still evolving and at the same time undefined.

Velocity (The Speed)

With the accelerated expansion of IT, volume of data increases, and new emerge of data everywhere. The fast-paced growing size of data needs speedy processing of data where data processed rapidly, and desired results gathered in little duration of time. (i.e. Super Computers) (Lu et al., 2014). If data not processed in real time, it will lose its value. Therefore, high-velocity devices are required for calculation of Big Data

Value (The Worth)

While the significant amount of unstructured data available everywhere. No one can say that every piece of information is useful and beneficial. There is availability of such data, which cannot be used (Hu et al., 2014). Therefore, inadequate form of information/ data directs to destruction, waste of time and resources and its and unwise approach to keep waged on such data whose worth is zero (Pääkkönen & Pakkala, 2015). Data value should be relative in nature.

The Utilization of Big Data in Today's HR Practices

As Big Data can add many new benefits, every organization to manage different kinds of Deficiencies which Past HR practices cannot curtail smoothly, HR manager in the future will modify their course of action with help of Big Data. Distinguish potential talent. As R. D. McLean and Pontiff (2016)

- 1. Calculate the costing & amp; return on investment.
- 2. Quantify the employee productivity.
- 3. Check the influence of HR training on performance.
- 4. Identify and foresee depletion rates.
- 5. Recognize potential leaders

With inclusion of Big Data, HR procedures and strategies will be more precise and accurate, as many of HR Specialists themselves do not know this term. Options like advanced Platforms of analytics; services based on cloud; and tools of visualization. HR managers can easily evaluate, improve and implement new practices with full confidence and freedom (Sánchez-Marín et al., 2019).

Big Data plays a vital role in HR talent acquisition, development, retention, and organizational development when organization properly implements integration and uses analytical skills while doing internal metrics, work on external yardsticks, find leads from social media data and government data (Badea et al., 2018a). Such New tools in Business world will help HR managers to take future decisions based on solid evidence. Moreover Najafabadi et al. (2015), those organizations that will implement Big Data strategies, they will become competitive nature. Those days are not far, when organizations become smarter efficient and data driven.

4. Conclusion

Now, it is hard to conclude much about Big Data because it is an emerging concept for many. This concept is for computer and IT industry but due to its dynamic nature, it is a superb prospect for HRM. Big Data can be very helpful in assisting future needs that will aid in the decision-making process, embrace future leaders and unlock new venues for HRM world. Now HR is equipped with unleashed power of Big Data. HR decisions backed by proper evidence and analytical techniques, which will lead to great progress. Organizations will have the competitive edge on those who are still unaware of this concept.

References:

- Abbasi, A., Sarker, S., & Chiang, R. (2016). Big data research in information systems: Toward an inclusive research agenda. *Journal of the Association for Information Systems*, 17(2), 3.
- Aggarwal, A. K. (2019). Opportunities and challenges of big data in public sector. In Web Services: Concepts, Methodologies, Tools, and Applications (pp. 1749-1761): IGI Global.
- Ali, S., Muhammad, S. N., Syeda, Z. Z., & Lu, W. (2017). Illustration of Corporate Social Responsibility by the Hydro Independent Power Producers. *Journal of Applied Environmental and Biological Sciences*, 7(12), 229-233.
- Badea, D., Coman, M. M., Iancu, D., & Bucoveţchi, O. (2018a). Critical Infrastructure Protection in the Knowledge Society: Increasing the Safety Level by Use of Learning based on Wargaming Expertise. 2018, 9(4), 11 %J BRAIN. Broad Research in Artificial Intelligence and Neuroscience. Retrieved from http://www.edusoft.ro/brain/index.php/brain/article/view/861.
- Badea, D., Coman, M. M., Iancu, D., & Bucovețchi, O. (2018b). Critical Infrastructure Protection in the Knowledge Society: Increasing the Safety Level by Use of Learning based on Wargaming Expertise. BRAIN. Broad Research in Artificial Intelligence and Neuroscience, 9(4), 38-48.
- Barba-González, C., García-Nieto, J., del Mar Roldán-García, M., Navas-Delgado, I., Nebro, A. J., & Aldana-Montes, J. F. (2019). BIGOWL: Knowledge centered Big Data analytics. *Expert Systems with Applications, 115*, 543-556.
- Cao, Y., Huang, L., Bai, Y., & Fan, Q. (2018). FDM Rapid Prototyping Technology of Complex-Shaped Mould Based on Big Data Management of Cloud Manufacturing. *Complexity*, 2018.
- Chen, J., Li, K., Tang, Z., Bilal, K., & Li, K. (2016). A parallel patient treatment time prediction algorithm and its applications in hospital queuing-recommendation in a big data environment. *IEEE Access*, *4*, 1767-1783.
- Chen, S., Kan, G., Li, J., Liang, K., & Hong, Y. (2018). Investigating China's Urban Air Quality Using Big Data, Information Theory, and Machine Learning. *Polish Journal of Environmental Studies*, 27(2).
- CIPD. (2013). Talent analytics and big data the challenge for HR. Retrieved from 151 The Broadway London.
- De Mauro, A., Greco, M., Grimaldi, M., & Ritala, P. (2018). Human resources for Big Data professions: A systematic classification of job roles and required skill sets. *Information Processing & Management*, 54(5), 807-817.
- Dong, Y., Xiao, D., Hu, B., Zhang, S., Liang, J., Nong, G., . . . Xu, Z. (2018). Key technologies of a distributed and unstructured water resources big data system. *Desalination and Water TreatmenT*, 122, 36-41.
- Elhoseny, M., Abdelaziz, A., Salama, A. S., Riad, A. M., Muhammad, K., & Sangaiah, A. K. (2018). A hybrid model of internet of things and cloud computing to manage big data in health services applications. *Future generation computer systems*, *86*, 1383-1394.
- Elzein, N. M., Majid, M. A., Hashem, I. A. T., Yaqoob, I., Alaba, F. A., & Imran, M. (2018). Managing big RDF data in clouds: Challenges, opportunities, and solutions. *Sustainable Cities and Society*, *39*, 375-386.
- Flouris, I., Giatrakos, N., Deligiannakis, A., Garofalakis, M., Kamp, M., & Mock, M. (2017). Issues in complex event processing: Status and prospects in the big data era. *Journal of Systems and Software*, 127, 217-236.
- Gligorijević, V., Malod-Dognin, N., & Pržulj, N. (2016). Integrative methods for analyzing big data in precision medicine. *Proteomics*, *16*(5), 741-758.
- He, F., Gu, L., Wang, T., & Zhang, Z. (2017). The synthetic geo-ecological environmental evaluation of a coastal coalmining city using spatiotemporal big data: a case study in Longkou, China. *Journal of Cleaner Production*, 142, 854-866.
- HSueh, S., & Cheng, A. (2017). Improving Air Quality in Communities by Using a Multicriteria Decision-Making Model Based on Big Data: A Critical Review. Applied Ecology And Environmental Research, 15(2), 15-31.
- Hu, H., Wen, Y., Chua, T.-S., & Li, X. (2014). Toward scalable systems for big data analytics: A technology tutorial. *IEEE Access*, 2, 652-687.
- Kelling, S., Fink, D., La Sorte, F. A., Johnston, A., Bruns, N. E., & Hochachka, W. M. (2015). Taking a 'Big Data'approach to data quality in a citizen science project. *Ambio*, 44(4), 601-611.
- Kern, H. P., Reagin, M. J., & Reese, B. S. (2016). Priming the Pump for Big Data at Sentara Healthcare. Frontiers of health services management, 32(4), 15-26.
- Kim, H.-W., Park, J. H., & Jeong, Y.-S. (2016). Human-centric storage resource mechanism for big data on cloud service architecture. *The Journal of Supercomputing*, 72(7), 2437-2452.
- Kim, J.-S., & Kim, B.-S. (2018). Analysis of Fire-Accident Factors Using Big-Data Analysis Method for Construction Areas. KSCE Journal of Civil Engineering, 22(5), 1535-1543.
- Laske, T. G., Garshelis, D. L., & Iaizzo, P. A. (2014). Big data in wildlife research: remote web-based monitoring of hibernating black bears. *BMC physiology*, 14(1), 13.

- Lehrer, C., Wieneke, A., vom Brocke, J., Jung, R., & Seidel, S. (2018). How big data analytics enables service innovation: materiality, affordance, and the individualization of service. *Journal of Management Information Systems*, 35(2), 424-460.
- Li, R., Zhao, Z., Yang, C., Wu, C., & Zhang, H. (2018). Wireless Big Data in Cellular Networks: The Cornerstone of Smart Cities. *IET Communications*.
- Li, X., Song, J., & Huang, B. (2016). A scientific workflow management system architecture and its scheduling based on cloud service platform for manufacturing big data analytics. *The International Journal of Advanced Manufacturing Technology*, 84(1-4), 119-131.
- Li, Y. (2018). Stable Modeling on Resource Usage Parameters of MapReduce Application. 2018, 9(2), 18. Broad Research in Artificial Intelligence and Neuroscience. Retrieved from http://www.edusoft.ro/brain/index.php/brain/article/view/806.
- Lian, L. (2015). Contemplation on the application of big data in clinical medicine. *Zhonghua wei chang wai ke za zhi*= *Chinese journal of gastrointestinal surgery*, *18*(1), 13-15.
- Lin, H., Tang, X., Shen, P., Zhang, D., Wu, J., Zhang, J., . . . Gao, P. (2018). Using big data to improve cardiovascular care and outcomes in China: a protocol for the Chinese Electronic health Records Research in Yinzhou (CHERRY) Study. *BMJ open*, 8(2), e019698.
- Lin, K., Xia, F., Wang, W., Tian, D., & Song, J. (2016). System design for big data application in emotion-aware healthcare. *IEEE Access*, *4*, 6901-6909.
- Lu, R., Zhu, H., Liu, X., Liu, J. K., & Shao, J. (2014). Toward efficient and privacy-preserving computing in big data era. *IEEE Network*, 28(4), 46-50.
- Luís Pereira, J., & Costa, M. (2019). From Nosql Databases yo Decision Support Systems: Developing a Business Intelligence Solution. *International Journal for Quality Research*, 13(4).
- Manyika, J., Chui, M., Brown, B., Bughin, J., Dobbs, R., Roxburgh, C., & Byers, A. H. (2011). Big data: The next frontier for innovation, competition, and productivity.
- Martin-Sanchez, F., & Verspoor, K. (2014). Big data in medicine is driving big changes. *Yearbook of medical informatics*, 9(1), 14.
- McLean, R. D., & Pontiff, J. J. T. (2016). Does academic research destroy stock return predictability? *Journal of Finance*, 71(1), 5-32.
- McLean, S., Stakim, C., Timner, H., & Lyon, C. (2016). Big Data and Human Resources: Letting the Computer Decide? *Scitech Lawyer*, 12(2), 20.
- Meerja, K. A., Almustafa, K. J. I. J. o. C. S., & Security, I. (2016). Big Data Outburst due to Wireless Internet of Things. *International Journal of Computer Science and Information Security*, 14(5), 31.
- Mokhtar, B., & Eltoweissy, M. (2017). Big data and semantics management system for computer networks. Ad Hoc Networks, 57, 32-51.
- Moulik, S., Misra, S., & Obaidat, M. S. (2015). Smart-evac: Big data-based decision making for emergency evacuation. *IEEE Cloud Computing*, 2(3), 58-65.
- Najafabadi, M. M., Villanustre, F., Khoshgoftaar, T. M., Seliya, N., Wald, R., & Muharemagic, E. (2015). Deep learning applications and challenges in big data analytics. *Journal of Big Data*, 2(1), 1.
- Nouraei, S., Hudovsky, A., Frampton, A., Mufti, U., White, N., Wathen, C., . . . Darzi, A. (2015). A study of clinical coding accuracy in surgery: implications for the use of administrative big data for outcomes management. *Annals of surgery*, 261(6), 1096-1107.
- Ozminkowski, R. J., Wells, T. S., Hawkins, K., Bhattarai, G. R., Martel, C. W., & Yeh, C. S. (2015). Big data, little data, and care coordination for medicare beneficiaries with medigap coverage. *Big data*, *3*(2), 114-125.
- Pääkkönen, P., & Pakkala, D. (2015). Reference architecture and classification of technologies, products and services for big data systems. *Big Data* Research, 2(4), 166-186.
- Peng, X., & Huang, Z. (2017). A novel popular tourist attraction discovering approach based on geo-tagged social media big data. *ISPRS International Journal of Geo-Information*, 6(7), 216.
- Peters, D. P., Burruss, N. D., Rodriguez, L. L., McVey, D. S., Elias, E. H., Pelzel-McCluskey, A. M., . . . Pauszek, S. J. (2018). An integrated view of complex landscapes: a big data-model integration approach to transdisciplinary science. *BioScience*, 68(9), 653-669.
- Popovič, A., Hackney, R., Tassabehji, R., & Castelli, M. (2018). The impact of big data analytics on firms' high value business performance. *Information Systems Frontiers*, 20(2), 209-222.
- Ruan, Z., Miao, Y., Pan, L., Xiang, Y., Zhang, J. (2018). Big network traffic data visualization. *Multimedia Tools and Applications*, 77(9), 11459-11487. doi:10.1007/s11042-017-5495-y

- Rumsfeld, J. S., Joynt, K. E., & Maddox, T. M. (2016). Big data analytics to improve cardiovascular care: promise and challenges. *Nature Reviews Cardiology*, 13(6), 350.
- Sánchez-Marín, G., Meroño-Cerdán, Á. L., & Carrasco-Hernández, A. (2019). Formalized HR practices and firm performance: an empirical comparison of family and non-family firms. *The International Journal of Human Resource Management*, 30(7), 1084-1110.
- Schöch, C. J. J. o. d. h. (2013). Big? smart? clean? messy? Data in the humanities. *Journal of Digital* Humanities, 2(3), 2-13.
- Simpao, A., Ahumada, L., & Rehman, M. (2015). Big data and visual analytics in anaesthesia and health care. *British journal of anaesthesia*, 115(3), 350-356.
- Song, M., Cen, L., Zheng, Z., Fisher, R., Liang, X., Wang, Y., & Huisingh, D. (2017). How would big data support societal development and environmental sustainability? Insights and practices. *Journal of Cleaner Production*, 142, 489-500.
- Song, Y., Huang, B., Cai, J., & Chen, B. (2018). Dynamic assessments of population exposure to urban greenspace using multi-source big data. *Science of the Total Environment*, 634, 1315-1325.
- Suinesiaputra, A., Medrano-Gracia, P., Cowan, B. R., & Young, A. A. (2015). Big heart data: advancing health informatics through data sharing in cardiovascular imaging. *IEEE journal of biomedical and health informatics*, 19(4), 1283-1290.
- Tambe, P. (2014). Big data investment, skills, and firm value. Management Science, 60(6), 1452-1469.
- Turnbull, B., Bowman, E. T., & McElwaine, J. N. (2015). Debris flows: experiments and modelling. Comptes Rendus Physique, 16(1), 86-96.
- Vie, L. L., Scheier, L. M., Lester, P. B., Ho, T. E., Labarthe, D. R., & Seligman, M. E. (2015). The US Army personevent data environment: a military–civilian big data Enterprise. *Big data*, *3*(2), 67-79.
- Wang, S., Wang, C., Wang, S., & Ma, L. (2018). Big data analysis for evaluating bioinvasion risk. *BMC bioinformatics*, 19(9), 151.
- Wu, X., Zhu, X., Wu, G.-Q., & Ding, W. (2013). Data mining with big data. IEEE transactions on knowledge and data engineering, 26(1), 97-107.
- Wu, Y., Zhang, W., Shen, J., Mo, Z., & Peng, Y. (2018). Smart city with Chinese characteristics against the background of big data: Idea, action and risk. *Journal of Cleaner Production*, 173, 60-66.
- Xiaofeng, M., & Xiang, C. (2013). Big data management: concepts, techniques and challenges [J]. Journal of Computer Research and Development, 1, 98.
- Yang, L. (2017). Construction and Optimization for Performance Appraisal Index System of Enterprise Human Resource in Big Data Era. AGro Food Industry Hi-Tech, 28(3), 3468-3470.
- Yang, Y.-c., Liao, L.-p., Yan, L.-b., Hu, X.-c., Huang, H.-b., & Xiao, S. (2016). The big data analysis of land use evolution and its ecological security responses in Silver Beach of China by the clustering of spatial patterns. *Cluster Computing*, *19*(4), 1907-1924.
- Yu, S.-C., Shin, D.-B., & Ahn, J.-W. (2016). A study on concepts and utilization of Geo-Spatial Big Data in South Korea. *KSCE Journal of Civil Engineering*, 20(7), 2893-2901.
- Zang, S., & Ye, M. (2015). Human Resource Management in the Era of Big Data. *Journal of Human Resource and Sustainability Studies*, 3(01), 41.
- Zhang, N., & Chen, Z. (2017). Sustainability characteristics of China's Poyang Lake Eco-Economics Zone in the big data environment. *Journal of Cleaner Production*, 142, 642-653.
- Zhu, H., Zhang, J., Kim, M. T., Boison, A., Sedykh, A., & Moran, K. (2014). Big data in chemical toxicity research: the use of high-throughput screening assays to identify potential toxicants. *Chemical research in toxicology*, 27(10), 1643-1651.

Shujahat Ali Mirpur University of Science and Technology, Mirpur AJK, Pakistan <u>shujahat@must.edu.pk</u>

Rehan Najeeb Khan

Mirpur University of Science and Technology, Mirpur AJK, Pakistan <u>rehannajeebkhan@gmail.com</u>

Appendix

Table 1. The Emerging Research Frontiers

Techni-Author Main Focus Sample **Major Finding** Limitation Data que Barba-González et al. (2019) research BIGOWL, an ontology in support Primary Random with level management of Semantic model is validated and Wide vocabulary knowledge with analytics of Big successfully evaluated Desk Data **TDMI** approach (Peters et al., 2018) Multi-stage Qualitative Human centered learning of machine Human centered learning of machine supported by Data Science trans disciplinary questions strategies aided and linked by DSIS Integration System (DSIS) et experiments (Elhoseny el al., 2018) Bring numerous opportunities to Resources to have Qualitative Set of management of data in medical IT, improve services of New model to vms in cloud-IoT SRS healthcare as well as systematic link services of health cloud-IoT premises and of innovation environmental setting (De Mauro et al., Clarity linked to different types of Analytical methodology tool and skills needed with Secondary Random Support leaders of business and classification of structured 2018) professions of Big Data, by managers of HR in constituting of job families and sets of performing process of analysis bulk strategies for development skill volume of actual globe opportunities of jobs which online published (Y. Song et al., 2018) Definite diurnal and daily of population Dynami Method 30 Major cities Dynamic procedure to evaluate presentation to circling green space, Primary Magnitude of exposure of urban green space exposure with elaborated relevantly highly linked and population to green space ntegration of MPL and HSR sensing correlated to allotment pattern of setting at scales of spatiotemporal. urban green space and changing of images mobility of human

Wajahat Ali Ghulam University of Science and Technology of China, Anhui Hefei, China <u>ali2019@mail.ustc.edu.cn</u> Waqas Ali Limkokwing University of Creative Technology, Cyberjaya, Malaysia waqas ali1125@yahoo.com

(R. Li et al., 2018)	Modelling of statistical procedures of three related representative of paradigm such like the spatial deployment density base stations, the length of packet or volume of traffic of mobile services, inter arrival of time factor and dwell mobility of human beings	Random	Highlight efficient application of such fiction to smarter networks based on cellular and cities.	Extensive data mining	Qualitative	Statistical modeling
(Wang et al., 2018)	To bring down issues and aspects of existing tasks, proposed dimension of triggering biosecurity mechanism, power of being stepping-stone	100 ports	Incoming bio risk of invasion being attained from risk based on invaded dimension of data while considering invasion spreading capability of risk of port evaluated by s-core decomposition of SIN.	Asian clam, which is considered as to be most invasive species of worldwide	Qualitative	species invasion network (SIN)
(Dong et al., 2018)	Challenging management of water resources emergence in development of social and economic phenomenon.	Random	Three vital prospects of performing the process designing and implementing the resources of water and its big data management.	Difficult to handle current water resources data.	Primary	Observation
(Dong et al., 2018)	(BD-SON) model for networks of wireless in which parameters of KPI affecting QoS assumed controlled through process of multidimensional decision-making.	Random	Allocation of Power techniques increase chances of exploring a solution based on optimal outcomes.	Low level of complexity and load balancing optimality in network.	Qualitative	Experimental
(Elzein et al., 2018)	A broad view of evolving opportunities, developments to manage big data RDF in clouds	SSR	Research gives studies based on comparative methods between current systems of storage and query processing dimensions in having their efficiency	Comparative study between two approaches	Qualitative	Desk research
(H. Lin et al., 2018)	To provide horizon to make different database of EHR in China for the purpose of research of scientific paradigm.	Multi stage	The CHERRY Study provide unique and different stage, serve as an important resource of big data for prediction of cardiovascular of risk management of population		Quantitative	Surveys
(JS. Kim & Kim, 2018)	Utilizes big-data procedure that collect articles on Internet on accidents due fire occurred at sites of construction from last few decades.	Random	As factors related to work, supervision of negligent and overall violations of regulations of safety were depicted to accidents of fire, elaborating manmade nature of accidents.	Efficiency of statistics aggregate	Primary	Analysis
(Gligorijević et al., 2016)	We elaborate three broad spaces from where Big Data differs from traditional analyses of samples of data: data are recorded more thoroughly, learning of machine and generating hypothesis	Three key areas	Number of different adjustments boards which are reviewing held responsible usage of data, and incentives to aid thorough sharing of data	Significance of collecting and combining of data available as a crucial part of endeavors of research	Qualitative	Surveys
(Ruan et al., 2018)	PCA and MDS are efficiently minimize dimensions and utilization of color map for quality based on visual for human.	SSR	New efficient procedure for the process of visualizing system of traffic of data with traits of statistical phenomenon.	Numeria Nature of information	Quantitative	Analysis
(Popovič et al., 2018)	To explore effect of BDA on operations in sector of process of manufacturing, being considered as infrequently phenomenon of research.	Three manufacturin g co	That BDA with readiness of organizational, factors of design aided utilization of BDA in manufacturing process of decision-making.		Qualitative	Experimental
(Y. Wu et al., 2018)	To put comprehensive development horizon of smart city with basic characteristics of Chinese on contrary side and background of big data.	Stratified sampling	Local government of China are used to organize the plan of smart city Chinese local governments to clinging the hot concept in rush.	Link and positivity of synergy of facts and figures could be ultimately linked in with ICTs	Qualitative	Observation

(Cao et al., 2018)	This research study takes investment mold -casting of spur gear as an exemplary setting.	Multi-stage	By quick test of prototyping, it is depicted that spur face mold gear master which is solely based on this technology can be considered as quick pace fabricated as critical occurrence with the limitation of different ranges	Complex shaped structure	Qualitative	Analysis
(Lehrer et al., 2018)	BDA technologies gives traits of sourcing, storage, event recognition and prediction, behavior recognition, prediction, and actions which are used on rule foundation, visualization which afford (1) automation of service (2) BDA which enabled human-material services.		Article depicting technologies linked to BDA considered as productive technologies of digital which give key resources of organizational for service innovation.	Multiple exploratory case studies	Exploratory	Analysis
(S. Chen et al., 2018)	To elaborate which dimensions most link quality of air and laid productive tools and technique to have assistance and prediction of pollution of the wastages of air environment in urban paradigms.		Research detected that permanency of quality of air has high linkage with absolute level of quality of air, that level of improvement of quality of air can improve the level of stability.	Utilization of training sample of data with portion of quality and organization to more prediction to improve AQI	Primary	Observation
(Peng & Huang, 2017)	By mining data based on spatiotemporal, incorporate collective wisdom of users'; build services of new and convenience facility to people at large.	Random	Comprehensive procedure for discovering attractions of tourist, which is used to extract hotspots by integrating clustering of spatial and mining of text approaches.	data based on spatiotemporal	Qualitative	Analysis
(L. Yang, 2017)	BDA can largely increase effectiveness of resources of management of human by linkage of information of Internet and massive inventory of data.	Random	Broad angle of appraisal performance index system, and puts optimized path for management of innovation of enterprise human resource performance for improvement appraisal index system	Broad level of big data information usage	Qualitative	Observation
(Flouris et al., 2017)	Provided comprehensive dimension on research claims addressed by Complex Event Processing (CEP) tools, linked as emphasis on numerous aspects of optimization.	Random	Extend on positive synergies between Analytics based on Predictive and CEP with firm emphasis on dimension of scalability and considering role of elasticity in platforms of cloud with potentially dispersed resources.	Research study explores on both deterministic and probability outcome models and spans from centralized to distribute settings of network.	Primary	Analysis technique
(Mokhtar & Eltoweissy, 2017)	We hypothesized intelligence of hybrid tools for reasoning of semantic collaborating LDA and HMM to press out network semantics based on patterns of learning and amenities with syntax and semantic connection	SSR	Simulation based study utilizing real network traffic elaborates benefits of NetMem and highlights benefits and limitations of aforementioned tool and techniques.	Increasing scale, level of complexity and heterogeneity of Internet make it firm to emergent of discover dimension.	Qualitative	Observation
(M. Song et al., 2017)	Thematic standpoint of this Special Volume (SV) aimed on continuous improvement management of natural reservoirs and health system of human to have assurance of sustainable development societal setting.	Random	Authors elaborated inspiring phenomenon of stand point that have constructed throughout globe for management of sustainable natural and rectify development of societal setting.	There is incremental that must be performed to get sustainability of societal in NRM	Primary	Observation

(Zhang & Chen, 2017)	Sustainability traits, including efficiency of environmental setting, slight price of pollutants factors, and dimension of substitutability among inputs and outputs, so that level of improve regulation of environmental in this area paradigm.	Random	Elaborate implications of policy involvement, including linking emissions from system of pollutant trading in China to boost technology innovation for the purpose of energy saving as well as reduction of emission.	Eco-Economic zone are not performing well	Qualitative	Dual model
(He et al., 2017)	Index of Synthetic evaluation organization was build up, constituting geography of physical setting, situations of geological, intensity of mining, recovery of ecological environmental and hazards of geological associated with mining.	Random	Multi-factor spatiotemporal of big data assessment of scientific based geo- ecological environmental quality in aid with indispensable data, techniques, tools, and methods.	Possible causes and linkage constituting situation of uncertainties dimensions and considering limitations in evaluation of geo- ecological of environmental outcome.	Qualitative	Analysis
(Hsueh & Cheng, 2017)	Research study explored topics on public issues of policy considering big data, education of community efficiency, and low level of interest relied loans.	stratified sampling	Research study obligated methods considering much grants and low level of financing based on interest to increase level of improvements.	Demand for development of industrial and competition of economic between countries have included CO2 emissions.	Qualitative	Analysis
(Yc. Yang et al., 2016)	In period of 1979-2013, areas of constructive relied land and artificial wetland are marginally considered and based on incremental, being transformed from cultivated, and forestland.	Random	To help understand mechanism of interaction among factors of multiple and to quantify contribution of respective to land utilization and evolution process and security of ecological, which would give vital instruction of scientific for management of development protection in Silver Beach.	Cost of ecosystem structure and stability destruction.	Qualitative	Observation
(Yu et al., 2016)	Role of Geo-Spatial Big Data (GSBD) and its application by defining concept of GSBD, and constructing productive applications of GSBD technology that will emerging in future.		Methods and procedures of GSBD at sector of public as well private for human, social, environmental, economic, political, technological and areas of fusion by keeping case studies and transformation in paradigms of trends	Volume, Variety, Velocity, Veracity, Visualization, Versatility and Value	Primary	Analysis
(Aggarwal, 2019)	Advances in technology dimensions and future opportunities.	Secondary	Advancements in opportunities and technology and manage data.			
(HW. Kim et al., 2016)	Storage level of big data has managed by companies that give out valued services of storage or by expertise linkage of storage companies.	Random	It gives high scalability of storage and it is standard XML-based storage system of integration constructed as utilizing automated software.	Significant level of expense is occurred to store big data efficiently and retain substantial requirements of storage.	Quantitative	Observation
(Rumsfeld et al., 2016)	Large Challenges and issues for big applications of data in cardiovascular care, methodological problems such as quality of data and dimension of validation.	SRS	Big data analytics are represented to eventually improve quality of care and outcomes of patient, and successfully being implemented in cardiovascular practice, and cater its potential as component such as vital of learning health-care system.	Implication of resulted data	Primary	Analysis
(X. Li et al., 2016)	Architecture of workflow of management system of scientific relied on manufacturing process of cloud service platform is considered as proposed.	Random	Proposed process of algorithm has performed much better than other classic linkage of algorithms with respect to total achievement linkage time and load of balancing.	Scheduling of workflow process of algorithm is rooted issue of system of management.	Qualitative	Alogarthim percentage

(K. Lin et al., 2016)	Research designed as automated system for application of big data in emotion aware healthcare (BDAEH), which provides as logic reasoning and emotion computing.	Random	Automated System of presented perceived to improve level of services of healthcare by involving emotion factor.	Ignore key factor of emotion of user.	Qualitative	Analysis
(Kern et al., 2016)	Environment of patient outside walls of hospital and office of physician as well as outside electronic health record (EHR)-has effective and substantial on objectives of clinical care.	SRS	Research have developed a close analytics of plan of strategic being separate from but being aligned with goals of corporate system and to ensure maximum level of investment of this important asset.	Utilize big data in system of healthcare at early level of stage in comparison aiding other industries.	Qualitative	Observation
(J. Chen et al., 2016)	Efficient queue of patient management is to lower delays in wait of patient and overcrowding of patient is one of major probelms to be faced by hospitals.	Stratified sampling	Extensive level of experimentation and results of simulation demonstrate efficiency and paradigm of application situation of proposed model to recommend a treatment of efficient broad plan for patients to lower their wait times in premises of hospitals.	Realistic closed dataset and requirement for response during real-time, process of PTTP of algorithm and HQR system mandate efficiency and low level of latency with response.	Qualitative	PTTP algorithm
(Kelling et al., 2015)	Research elaborate 'Big Data' dimension to gradullay improve quality of data in eBird, global citizen science project that combines bird observations.	Random	Research provide much examples of analyses based on novel exploring of population-level patterns in distributions of bird.	Data being gathered from all volunteers are considered as inherently being noisy and used as heterogeneous.	Primary	Analysis
(Simpao et al., 2015)	Advancements in technology related to computer, monitoring systems of patient, and health record of electronic systems have aided accumulation of rapid response of patient data in electronic form.	Random	Analytics based on Visual paradigm is science of reasoning and analytical aided by interactive based virtual interfaces and it can be aided productive results of cognitive activities involving big data.	Analytics- systematic utilization of data combined with linkage of quantitative and qualitative analysis to provide decisions.	Qualitative	Observation
(Suinesiaputra et al., 2015)	Sharing of data being capable of valuable and informative, one attained at much effort and expense, to be re utilized beyond objectives of original study.	Random	Research highlighted future of large cardiovascular epidemiological research studies which enabling efforts of collaborative to aid sharing of data, process of algorithms role of benchmarking, modeling of disease and statistical atlases.	Benchmark are considered, as datasets are not vital for validating all sets of analysis of data process of algorithms and objectively comparing results.	Qualitative	Analysis
(Nouraei et al., 2015)	Data based on coded drive hospital reimbursement system and utilized for research and audit paradigm, considered as benchmarking and objectives and purposes of management.	Multi stage	Data based on codes are considered as engine for driven of provision of knowledge health care. They utilized, incremental individual level of surgeon, to benchmark performance.	Accurate assumptions and informed decisions	quantitative	analysis
(Vie et al., 2015)	Complete groundbreaking collaboration of military and civilian that give advantages from an Army Department of Defense (DoD) big data of intelligence of business platform called the PDE.	Random	Make the well risk level of repository system of digitized based information in PDE being available through military civilian cooperation can aid to have solution of critical medical and issues of behavioral affecting system of health and well-being of our nations' military and civilian populations.	PDE research can give more relevant comprehensive insight into questions of health related aspects.	Qualitative	Observation

(Ozminkowski et al., 2015)	To elaborate how massive automated databases, consisting of individual of data, smaller level of types of data from surveys as well as interviews of personals, are utilized to aid comprehensive care program of coordination.	Random	Utilization of sources of data big and small can aid guide operations and elaborate if coordination of care programs are working to help older adult's live healthier.	 (1) Linking and establishing in care coordination of comprehensive program, (2) saving pool of money once under consideration, and (3) receiving much dimension of quality of care. 	Primary	Analysis
(Moulik et al., 2015)	Smart-Evac utilizes cloud computing and big data technologies have trace of group based on clusters of trapped people.	Random	Usage of network and then utilizing linked information in situation of decisions in emergency evacuation.		Qualitative	Analysis
(Lian, 2015)	Follow up of Patients, explained and well organized integration of resources of data, control of quality and standardized management of data are predominant approaches to avoid missing of data.	Random	Establishment of systemic level of patients' protocol and follow up system and management of prospective of data strategy are vital dimensions of big data in field of medicine.	Medicine is another area where big data being used.	Qualitative	Observation
(Laske et al., 2014)	Numerous set of innovations for management as well as collection of "big data" have given arise in relevant field of medicine and cure system.	Random	Automated system aids an opportunity to assess unnecessary-linked events, as they are incurring, enabling thorough investigation of animal and shortly airwards.	Research study was being lemmatized to borne in winter dens.	Primary	Analysis
(Zhu et al., 2014)	Current HTS research gives community with vast toxicology relevant information that has potential to have integration into research of toxicity.		Such review mainly focuses on prevailing structured in vitro data (e.g., PubChem data sets) as in action profiles for compounds of interest of environment.	Overall facts and figures being derived from data of current toxicity is so complex as well as large.	Primary	Observation
(Martin-Sanchez & Verspoor, 2014)	To elaborate and summarize research study that takes edge of "Big Data" in health and biomedical process and system of applications on informatics.	Random	Systems of Health, genetics and linkage of genomics, population and health of public; all close areas of biomedicine stand to aid from Big Data and associated dimensions of technologies.	Incremental level of availability and scale of quantities of data based on health require strategies for management of data.	Qualitative	Analysis
(Tambe, 2014)	Research study elaborated how factors relating to labor market have broadly executed early returns on investment of big data utilizing a novel broad source of data of LinkedIn skills automated database.	Random	Vital importance of broad geography, investment based on corporate and acquisition channels for explaining as well as growth of productivity differences during spread of novel raw facts and figures of innovations of technology.		Primary	Analysis