ISSN: 2089-9823 DOI: 10.11591/edulearn.v17i2.20785

The influence of professional attitude, welfare, self-sustaining development, and job satisfaction on teacher performance

Tri Murwaningsih¹, Muna Fauziah²

¹Department of Office Administration Education, Faculty of Teacher Training and Education, Universitas Sebelas Maret, Surakarta, Indonesia

²Department of Madrasah Ibtidaiyah Teacher Education, Faculty of Tarbiyah, Institut Agama Islam Nahdlatul Ulama Kebumen, Kebumen, Indonesia

Article Info

Article history:

Received Dec 21, 2022 Revised Mar 22, 2023 Accepted Apr 11, 2023

Keywords:

Job satisfaction Self-sustaining development Teacher performance Teacher professional attitude Teacher welfare

ABSTRACT

This study aims to identify: i) The effect of teacher welfare, self-sustaining development, job satisfaction, and teacher performance on the teaching professional attitude; ii) The effect of teacher welfare on self-development, job satisfaction, and teacher performance; iii) The effect of self-sustaining development on the professional attitude, welfare, job satisfaction, and teacher performance of teachers; and iv) The effect of teacher job satisfaction on teaching performance. This study was quantitative research with a correlational type. The sample was 155 vocational high school teachers in Central Java, Indonesia. Data was collected through a questionnaire technique. The data analysis technique used structural equation modeling with the linear structural relationship type. The study revealed that the teacher's professional attitude has an effect on teacher welfare but not on self-development, job satisfaction, or teacher performance. Teacher welfare has an effect on independent development but has no effect on teacher performance. Hence, independent development does not affect job satisfaction but affects teacher performance. Furthermore, job satisfaction has no effect on teacher performance. These findings can be used as study material for future researchers to analyze the research variables or other variables, such as leadership style, work motivation, work discipline, and others.

This is an open access article under the **CC BY-SA** license.



271

Corresponding Author:

Tri Murwaningsih

Department of Office Administration Education, Faculty of Teacher Training and Education Universitas Sebelas Maret

Ir. Sutami Street No. 36 Kentingan, Jebres, Surakarta, Central Java, Indonesia

Email: murwaningsih_tri@staff.uns.ac.id

1. INTRODUCTION

Educational development is a priority and a crucial issue, particularly in terms of improving the quality of human life and national development [1], [2]. Education development involves various stakeholders, including teachers as a strategic profession that can maximize educational success [3]. As a result, maximum effort and focus are required to support teacher self-development [4]. A teacher's professionalism can be seen in various ways, including knowledge mastery, teaching skills, and so on. This must be noted to improve educational quality [5], [6] as teachers must be active, dynamic, technologically literate, and competent in their fields [7], [8]. The competence can be observed in their performance, particularly in planning, implementing, and evaluating learning [9] which is consistent with another

viewpoint that teacher performance can be seen in lesson planning, learning activities, and learning evaluation [10].

It appears that the expectation of teacher professionalism has yet to be fulfilled. According to a survey conducted by Indonesia's Agency for Human Resource Development and Education Quality Improvement, the results of teacher competency tests in the last three years have not shown any significant improvement. Furthermore, another study on student exam results in several provinces found no significant increase [11], [12]. In addition, many teachers are absent from school [13]. Furthermore, the results of other surveys show that education in Indonesia is still quite competitive when compared to ssociation of Southeast Asian Nations (ASEAN) countries such as Singapore, Malaysia, and Thailand [14].

These findings indicate that teacher performance in Indonesia is still subpar. Teachers should ideally be able to demonstrate their professional attitude both inside and outside of the classroom. Teachers must review the five competencies required by the Minister of National Education of the Republic of Indonesia Regulation No. 16 of 2007 [5]. Teacher professionalism is defined as the ability to maximize teaching competence, teaching discipline, morals, and responsibility, as well as the ability to develop student study and career plans [15]. Teacher professionalism will be evident when teachers provide the best possible service in all aspects of learning [16]. Previous research [17] has shown that teacher professional attitudes can influence teacher performance.

Another important consideration is the well-being of teachers. Teacher welfare is a state of physical and mental well-being and peace experienced by teachers as a result of a guaranteed salary, ownership of housing, facilities, and infrastructure, and positive interactions among school members [18], [19]. The policies governing teacher welfare and workloads are governed by Government Law No. 14 of 2005, Article 35, and Minister of National Education Regulation No. 30 of 2011. According to these laws and policies, teachers must work a minimum of 24 hours per week and up to 40 hours per week if they have a certificate of educators. Unfortunately, the well-being of teachers in Indonesia has not yet been maximized [20]. Furthermore, the salary earned by honorary teachers cannot be considered appropriate [21].

Aside from teacher well-being, self-sustaining development is a factor that influences teacher performance. Self-sustaining development is a continuous and as-needed process of developing self-competencies [22]. Teacher self-development can be measured through lesson planning, implementation, evaluation, and reflection. Another critical factor is teacher job satisfaction. Teacher job satisfaction interpreted as a positive or negative reaction to the teacher's condition and working conditions [23]. Other researchers [24]–[27] define it as the level of feelings, motivation, and job satisfaction. Previous research [28], [29] has found that job satisfaction occurs when there is job stability, career growth, and employee comfort. The effect on performance is quite large because the higher the satisfaction, the better the performance [30], [31]. Job satisfaction can be measured by the nature of the job, salary eligibility, workplace comfort, and coworkers [32].

Findings on all factors influencing teacher performance have been extensively researched. Previous research [33] has shown that professional and pedagogical attitudes influence teachers' appearance and performance, as well as student achievement [34]. Other findings [35], [36] suggest that teacher welfare can help solve problems with teacher performance in schools. This is what happened to elementary school teachers in Uganda who felt their performance had been harmed by the lack of adequate teacher salaries [37].

Another relevant study [38], [39] reveals the role of teacher professional development in increasing teacher quality in India. Meanwhile, other findings [40], [41] indicate that teacher work performance is associated with job satisfaction and teacher work performance in the classroom. In addition, findings about job satisfaction were also carried out by previous researchers [42] where the investigation informed that there is a positive relationship between job satisfaction and teacher self-efficacy as a process of continuous self-development.

According to previous findings, many studies with similar variables have been conducted. However, combining five variables in research is still uncommon. The research location is also distinct from previous studies. Furthermore, the sample for this study is unique because it focuses on vocational high school teachers in Central Java, Indonesia. The combination of the four teacher performance factors is intriguing because it supports future progress that education governments all over the world must make. According to the explanation above, the purposes of this research are to: i) Identify the effect of teacher welfare, self-sustaining development, job satisfaction, and teacher performance on the teaching professional attitude; ii) Identify the effect the effect of teacher welfare on self-development, job satisfaction, and teacher performance; iii) Identify the effect of self-sustaining development on the professional attitude, welfare, job satisfaction, and teacher performance of teachers; and iv) Identify the effect of teacher job satisfaction on teaching performance.

2. RESEARCH METHOD

This was quantitative study employed correlational design. Correlational study was research that aims to explain, describe, and analyze the influence or relationship between the variables studied [43]. Correlational research involves the process of collecting data by finding out whether there is a relationship between two or more variables.

Population briefly as a research subject which includes the generalization area of the number and certain characteristics to be concluded [44]. The population in this study is all teachers at state vocational high schools majoring in the business and management department with a total of 21 schools. This research is located in the Surakarta Residency, Indonesia. In the residency, there are six regencies and one municipality. In the process of determining the sample, the researcher uses a proportional stratified random sampling technique. Sampling is a way of collecting data or research [45]. In this study, researchers used a proportional stratified random sampling technique. The technique is defined as a sampling technique in a diverse population. This technique is carried out by taking samples from the population based on levels and randomly [46] to obtain a representative sample. While the research sample is teachers who have the certificate of educators and other requirements with a total of 155 respondents.

Data collection instruments are the tools used to collect data [47]. The questionnaire instrument is used in this study. This technique is a series or list of questions or statements that are organized systematically, then sent to be filled in by the respondent [48]. Questionnaires are an efficient data collection technique when the variables to be measured are known with certainty and what can be expected and more appropriate to use if the number of samples includes a large area. The questionnaire contains closed statement sentences. There are five questionnaires, namely the teacher performance questionnaire, the teacher professional attitude, teacher welfare, self-sustaining development, and job satisfaction. The indicators for each variable are described in Table 1. This study used a Likert scale in the drafting process of questionnaires. The specified scale includes a scale of 1 to 5 with details 1 (strongly don't understand/disagree), 2 (don't understand/disagree), 3 (doubtful), 4 (understand/agree), and 5 (Completely understand/agree). The gradation used in this study is 5, as shown in Table 2.

Table 1. Research variable indicators

		Table 1. Research variable indicators
No	Research variables	Study indicators
1	Teacher performance	Learning process
		Conceptual ability
		Interpersonal relationship skills
2	Job satisfaction	Opportunities for career development
		Job suitability
		Support from co-workers
		Supervision intensity
3	Self-sustaining development	The intensity of functional training participation
		The intensity of participating in teachers' collective activities
		The intensity of participation in scientific activities
4	Teacher welfare	Obtaining adequate income
		Obtaining benefits or other incomes
		Obtaining the needs for sufficient food, clothing, housing, education, health, recreation,
		transportation, and communication
5	Teacher professional attitudes	Committing to improving the quality of education
		Academic qualification fulfillment
		Educational background suitability
		Competence suitability
		Guaranty of legal protection
		Being active in professional organizations

Table 2. Questionnaire scores [49]

No.	Statements	Scores
1	Completely understand/agree	5
2	Understand/agree	4
3	Doubtful	3
4	Don't understand/agree	2
5	Strongly don't understand/agree	1

The researcher first tested the validity and reliability of the instrument testing tools. Validity is the degree of precision and accuracy of an instrument in carrying out its measuring function [47]. An instrument is said to be valid if the tool performs the measuring function correctly. The validity test used the product moment formula because it only tested the validity of the contents. Meanwhile, the reliability test used the

274 □ ISSN: 2089-9823

Cronbach Alpha test with a record Cronbach Alpha value of >0.60 [50]. The questionnaire instrument trial was conducted on 30 respondents from three schools in the research population area. Table 3 presents the results of the validity and reliability of the instrument.

Table 3. Summary of instrument testing results

No	Variables	Number of items	Validity		Reliable
NO	variables	Number of items	Valid	Invalid	Renable
1.	Teacher professional attitude	12	11	1	0.81
2.	Teacher welfare	21	20	1	0.77
3.	Self-sustaining development	14	13	1	0.77
4.	Job satisfaction	12	10	2	0.79
5.	Teacher performance	49	49	0	0.93

Based on Table 3, the teacher's professional attitude obtained 12 valid items, teacher welfare obtained 20 valid items, self-sustaining development obtained 13 valid items, job satisfaction obtained 10 valid items, and teacher performance obtained 49 valid items. Each indicator was assessed by the principal and students. The test results also showed a correlation value of more than 0.30 so it can be said to be valid.

Reliability is called consistency, dependability, trustworthiness, stability, and constancy [51]. Reliability describes the measurement process can be trusted. The instrument is said to have good reliability if the instrument obtains the same results in several measurements. The reliability test showed a coefficient value that was greater than Cronbach's Alpha criteria of 0.60 so it can be said that the variable was feasible to use in this study. A cross-section is used in data collection because it is collected simultaneously and only once. The primary data is in the form of a questionnaire, while the secondary data is in the form of documents. Questionnaires were given to teachers, school principals, and research sample students.

Data analysis is the process of processing data from all samples/data sources [52]. Data analysis was carried out by grouping data, tabulating data, presenting data, and testing the hypotheses that had been proposed. Structural equation modeling (SEM) analysis technique is used to process the data. SEM analysis technique with linear structural relationship (LISREL) is used in the analysis of research results. The steps taken are: i) Developing a theory-based model; ii) Developing flowcharts to show causality; iii) Change the diagram into equation form; iv) Selecting input matrices and estimation techniques; v) Evaluate the good-of-fit criteria; vi) Interpreting the Sobel test model; and vii) Using the interview method to obtain additional data and explain the results of the hypothesis [53].

3. RESULTS AND DISCUSSION

There are several stages in the procedure for collecting and processing data with the structural equation model (SEM) technique. First, a sample of 155 people fulfilled the SEM requirements. Second, the researcher conducted a normality test with a record value of the critical skewness ratio and a multivariate value of 0.096. It means the data is normally distributed because it is less than 2.58 and the P-value is 0.924>0.05. Thus, the assumption of normality is met. Third, the researcher conducted a linearity test with regression analysis between variables. Table 4 contains the results of the linearity test.

Table 4. Linearity test results

Independent variable	Dependent variable	Test res	sults (α=0.05)	Description
Teacher profession	Teacher welfare	0.000	Significant	Linear
Teacher profession	Self-sustaining development	0.000	Significant	Linear
Teacher profession	Teacher performance	0.000	Significant	Linear
Teacher profession	Job satisfaction	0.000	Significant	Linear
Teacher welfare	Self-sustaining development	0.000	Significant	Linear
Teacher welfare	Teacher performance	0.000	Significant	Linear
Teacher welfare	Job satisfaction	0.000	Significant	Linear
Self-sustaining development	Teacher performance	0.000	Significant	Linear
Self-sustaining development	Job satisfaction	0.000	Significant	Linear
Job satisfaction	Teacher performance	0.000	Significant	Linear

The results in Table 4 show that all variables are linear because the value is Sig.<0.05 so that the data can be used for subsequent analysis. Fourth, the researcher tested for outliers using the Mahalanobis distance method. If the Mahalanobis distance value is greater than the x^2 table value, then the sample is an

outlier. Therefore, samples that are outliers must be removed from the overall sample. The x^2 value is calculated by taking into account the number of variable observers in the model at a level of 0.001 and a value of 49.7282. In this research, the largest Mahalanobis distance is 47.743. It means the value is smaller than the table value of 49.7282 or the research sample has no outliers. This means that all samples can be analyzed. Fifth, the Multicollinearity assumption requires that there is no perfect correlation between the independent variables. However, in this research, there was only one independent variable, namely teacher professionalism. So, researchers did not do the multicollinearity test.

The next stage is to assess the unidimensional and reliability of the construct with a reliability limit value of 0.70. The second reliability measure with variance extracted shows the amount of variance from the indicators extracted by the developed latent construct. Variance-extracted values are recommended at a level of at least 0.5. In this research, testing the significance of the loading indicator is done by analyzing the value of the critical ratio. If the critical ratio value is greater than the critical value at a significance level of 0.05 (critical value=1.96), then the indicator is significantly an indicator formed. If the reliability coefficient is 0.60, it can be said that the variable is reliable.

This evaluation is carried out by confirmatory factor analysis (CFA). This is because at this stage the model will confirm whether the observed variables reflect the factors being analyzed or not. First, confirmatory factor analysis constructs on the teacher's professional attitude. The results of the confirmatory analysis of the teacher's professional attitude are presented in Figure 1.

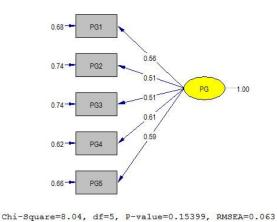


Figure 1. Confirmatory factor analysis of teacher's professional attitude variable

Figure 1 produces five manifests that measure the significance of the teacher's professional attitude variable. The measurement is based on the results of confirmatory factor analysis. To make it clearer, Table 5 shows the construct validity calculation. Table 5 shows the calculated T value and the lambda coefficient are valid and the value of the reliability construct of the teacher's professional attitude is reliable because the value is \geq 0.6. Then, to reduce the limitations of Chi-Square, we use relative or normed Chi-Square (χ 2/df) using LISREL analysis criteria. The results are presented in Table 6.

Table 5. Construct variables validity of teacher professional attitude

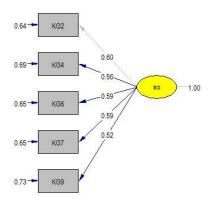
_						- F
	No	Manives	λ	\mathbb{R}^2	T-Value	Description
	1.	$X_{1.1}$	0.56	0.32	6.19	Valid
	2.	$X_{1.2}$	0.51	0.26	5.51	Valid
	3.	$X_{1.3}$	0.51	0.26	5.58	Valid
	4.	$X_{1.4}$	0.61	0.38	6.76	Valid
	5.	$X_{1.5}$	0.59	0.34	6.43	Valid

Table 6. The Conformity level of the single model of teacher professional attitude

_	comorning ic.	01 01 0110 011	igie iniouer or teue	mer proressio
	Model conformity	Coefisien	Criteria	Description
	Chi-Square	1.668	Minor (significant)	Perfect
	P-Value	0.15399	≥0.05	Perfect
	df	5		

276 ☐ ISSN: 2089-9823

Table 6 provides information that the teacher professional attitude construct has met the specified requirements, namely the Chi-Square coefficient of 1.668 is smaller than the cut-off of 2.0 and the P-value is 0.15399 greater than 0.05. Thus, it can be said to be a perfectly intact construct. Second, confirmatory factor analysis of teacher welfare constructs. The results of the confirmatory analysis of the teacher welfare construct are presented in Figure 2.



Chi-Square=10.08, df=6, P-value=0.12133, RMSEA=0.066

Figure 2. Confirmatory factor analysis of teacher welfare variables

The results of the single model confirmatory analysis show that there are five manifests. All of these manifests measure the significance of the teacher's welfare variable construct. The complete results can be seen in Table 7. The table shows the value of the lambda coefficient or loading factor of each manifest is valid. Meanwhile, the reliability value of the construct obtained 0.79. Chi-Square is used to reduce limitations by using the LISREL analysis criteria as presented in Table 8.

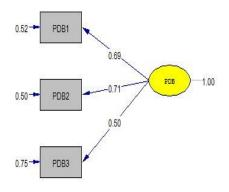
Table 7. Construct validity of teacher welfare variables

No	Manives	λ	\mathbb{R}^2	T-Value	Description
1.	Y _{1.2}	0.60	0.36	6.58	Valid
2.	$Y_{1.4}$	0.56	0.31	6.27	Valid
3.	$Y_{1.6}$	0.59	0.35	6.61	Valid
4.	$Y_{1.7}$	0.59	0.35	6.64	Valid
5.	$Y_{1.9}$	0.52	0.27	5.72	Valid

Table 8. The conformity level of the single model of teacher welfare

Model conformity	Coefisien	Criteria	Description
Chi-Square	1.7883	Minor (significant)	Perfect
P-value	0.097	≥0.05	Perfect
df	6		

Based on Table 8, it can be seen that the teacher welfare construct meets the Chi-Square requirements of 1.7883 which is smaller than the cut-off of 2.0 and the P-value of 0.097 is greater than 0.05 with 6 degrees of freedom. So, the existing manifests are perfectly intact constructs. Third, confirmatory factor analysis of self-sustaining development. The results of the confirmatory analysis of self-sustaining development are presented in Figure 3. The results of the single model confirmatory analysis in Figure 3 show that there are three manifests that measure the significance of the variable construct of sustainable self-development. To see the validity of the construct can be seen from the value of lambda (λ), coefficient of determination (R^2) and T-Value. The complete results can be seen in Table 9.



Chi-Square=0.00, df=0, P-value=1.00000, RMSEA=0.000

Figure 3. Confirmatory factor analysis of self-sustaining development variables

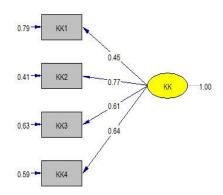
Table 9. Construct validity of self-sustaining development variables

No	Manives	λ	\mathbb{R}^2	T-Value	Description
1.	$Y_{2.1}$	0.69	0.48	6.67	Valid
2.	$Y_{2.2}$	0.71	0.50	6.77	Valid
5.	$Y_{2.3}$	0.50	0.25	5.32	Valid

Based on Table 9, it can be seen the construct validity of each indicator by comparing the T-value with the T-table on the degrees of freedom of each variable. The T-table value at 0 degrees of freedom with an alpha of 5% is 0.10. In addition, validity can also be seen from the loading factor value, namely the loading factor for each dimension is greater than 0.4. Thus, it can be concluded that the lambda coefficient or loading factor for each manifest is valid. For the level of reliability of the construct above, it is obtained 0.671. It can be said that the variable of sustainable self-development is reliable because it is \geq 0.60. Tests using the LISREL analysis criteria with the construct as a single model show the results as presented in Table 10. Based on the table, it is known that the Chi-Square coefficient of 0.000 is less than the cut-off of 2.0 and the P-value of 1.00 is greater than 0.05. Thus, it can be said to be a perfectly intact construct. Fourth, confirmatory factor analysis of teacher job satisfaction construct. The results of the confirmatory analysis of job satisfaction are presented in Figure 4.

Table 10. The conformity level of single model of self-sustaining development

Model conformity	Coefisien	Criteria	Description
Chi-Square	0.000	Minor (significant)	Perfect
P-Value	1.000	≥0.05	Perfect
df	0		



Chi-Square=4.22, df=2, P-value=0.12124, RMSEA=0.085

Figure 4. Confirmatory factor analysis variables of teacher job satisfaction

278 ☐ ISSN: 2089-9823

The results of the single model confirmatory analysis above show that there are four manifests that measure the significance of the construct variable of teacher job satisfaction. To see construct validity, it can be seen from the lambda value (λ), the coefficient of determination (R^2) and the T-value. Complete results can be seen in Table 11.

Table 11. Construct validity of teacher job satisfaction variables

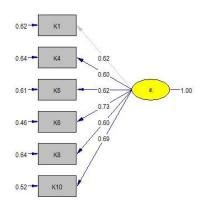
	No	Manives	λ	\mathbb{R}^2	T-Value	Description
Ī	1.	$Y_{3.1}$	0.45	0.21	5.10	Valid
	2.	$Y_{3.2}$	0.77	0.59	8.81	Valid
	3.	$Y_{3.3}$	0.61	0.37	7.01	Valid
	4.	$Y_{3.4}$	0.54	0.41	7.37	Valid

Based on Table 11, it can be seen the construct validity of each indicator by comparing the T-value with the T-table on the degrees of freedom of each variable. The T-table value at degrees of freedom 2 with an alpha of 5% is 2.920. All indicators have a T-count greater than T-table. In addition, validity can also be seen from the loading factor value, namely the loading factor for each dimension is greater than 0.4. Thus, it can be concluded that the lambda coefficient or loading factor of each manifest is valid. For the reliability level of the construct above, it is obtained 0.72, so it can be said that the teacher's job satisfaction variable is reliable because it is \geq 0.60. Tests using the LISREL analysis criteria with the construct as a single model show the results as presented in Table 12.

Table 12. The conformity level of the single model of teacher job satisfaction

Model conformity	Coefisien	Criteria	Description
Chi-Square	2.095	Minor (significant)	Perfect
P-Value	0.12	≥0.05	Perfect
df	2		

Based on Table 12, it is known that the construct of teacher job satisfaction has met the specified requirements, namely a low Chi-Square coefficient of 2.095 and a P-value of 0.12 which is greater than 0.05. Fifth, confirmatory factor analysis teacher performance construct. The results of the confirmatory analysis of the teacher performance construct are presented in Figure 5.



Chi-Square=13.04, df=9, P-value=0.16075, RMSEA=0.054

Figure 5. Confirmatory factor analysis of teacher performance variables

In this study, the construct of teacher performance consists of six indicators. The results of the single model confirmatory analysis in Figure 5 show that there are six manifests that measure the significance of the teacher performance variable construct. The complete results of the confirmatory factor analysis of teacher performance variables can be seen in Table 13.

Table 13. Construct validity of teacher performance variables

			,		
No	Manives	λ	\mathbb{R}^2	T-Value	Description
1.	$Y_{4.1}$	0.62	0.38	5.70	Valid
2.	$Y_{4.4}$	0.60	0.36	5.90	Valid
3.	$Y_{4.5}$	0.62	0.39	6.04	Valid
4.	$Y_{4.6}$	0.73	0.54	6.73	Valid
5.	$Y_{4.8}$	0.60	0.36	5.87	Valid
6.	$Y_{4.10}$	0.69	0.48	6.48	Valid

Table 13 shows that overall, the lambda coefficient or loading factor of each manifest is valid. The reliability value reached 0.86 (reliable because \geq 0.60). Tests using the LISREL analysis criteria with the construct as the single model for teacher performance variables show results as in Table 14.

Table 14. The conformity level of teacher performance single model

Conformity model	Coefisien	Criteria	Description
Chi-Square	1.564	Minor (significant)	Perfect
P-Value	0.12	≥0.05	Perfect
df	9		

Based on Table 14, it is known that the Chi-Square coefficient of 1.564 is smaller than the cut-off of 2.0 and the P-value of 0.12 is greater than 0.05. Thus, it can be said that the manifest in the performance variables above is a perfect intact construct. The next analysis process is carried out by testing the goodness of fit. The complete results are presented in Table 15.

Table 15. The goodness of fit test results

Criteria	Cut-off	The calculation results	Conclusion			
Absolute fit						
χ^2	A minor result is expected 853.79					
Significant	≥0.05	0.0000	Poor			
χ^2/DF	≤2.00	1.9546	Good			
RMSEA	≤0.08	0.076	Good			
AGFI	≥0.90	0.70	Poor			
GFI	≥0.90	0.74	Poor			
Incremental fit						
CFI	≥0.95	0.74	Poor			
NFI	≥0.90	0.59	Poor			
Parsimony fit						
PGFI	0.6-0.90	0.64	Good			
PNFI	expected to be close to 1	0.54	Poor			
D ::: G!:G (2) D ::: (DD)						

Descriptions: Chi Square (χ^2); Degree of freedom (DF);

Root mean square of approximation (RMSEA); Adjusted goodness of fit index (AGFI);

Goodness of fit index (GFI); Comparative fit index (CFI); Normed fit index (NFI);

Persimony goodnes of fit index (PGFI); Persimony normed fit index (PNFI)

Table 15 shows that the test model does not meet the criteria, especially the tests of absolute fit indices and parsimony fit indices. The results of the Chi-Square test show that the null hypothesis is rejected so that there is no difference between the model (population covariance) and the observed sample covariance. Based on the test results, it turns out that the x^2/df value of 1.9546 is smaller than the cut-off =2. From the data, it can be concluded that the model can be said to be a fit.

Furthermore, hypothesis testing is carried out to consider the significance value of the coefficients on each path. The significance value will be considered if the critical ratio is above 1.96 and the T-count is above 0.4. Table 16 shows the results of the hypothesis testing. To test the hypothesis that has a direct effect is done by looking at the results of the coefficient (standardized) and significance (p) on each path of the direct relationship. As for testing the indirect effect, a test will be carried out on the coefficient (standardized) of the indirect relationship with the Sobel test. Analysis using the structural equation model (SEM) was carried out to obtain the results of an analysis of the relationship between exogenous variables and endogenous variables either directly or indirectly. Based on the results of the analysis of Table 16, the following hypothesis testing can be carried out:

280 ☐ ISSN: 2089-9823

Table 16. The results of research hypothesis testing

Paths	Effects		Total	CR	Conclusion
rauis	Direct	Indirect	Total	CK	Conclusion
$TPA \rightarrow TW$	0.66	-	0.66	5.27	Proven
$TPA \rightarrow SSD$	0.21	-	0.21	1.14	Not proven
$TPA \rightarrow JS$	-0.05	-	-0.05	0.29	Not proven
$TPA \rightarrow TP$	0.09	-	0.09	0.55	Not proven
$TW \rightarrow SSD$	0.64	-	0.64	2.94	Proven
$TW \rightarrow JS$	0.82	-	0.82	2.36	Proven
$TW \rightarrow TP$	-0.24	-	-0.24	0.59	Not proven
$SSD \rightarrow JS$	0.06	-	0.06	0.21	Not proven
$SSD \to TP$	0.61	-	0.61	2.40	Proven
$JS \rightarrow TP$	0.42	-	0.42	1.53	Not proven

Description: Teacher's professional attitude (TPA); Teacher welfare (TW)

Self-Sustaining development (SSD); Job satisfaction (JS); Teacher performance (TP)

Sobel Test, if the t hits ≥1.96, mediation occurs

3.1. Teacher professional attitude toward teacher welfare, self-sustaining development, job satisfaction, and teacher performance

First, the results regarding the teacher's professional attitude towards teacher welfare, self-sustaining development, job satisfaction, and teacher performance. The results also show several things. The first result is that the teacher's professional attitude influences teacher welfare because the coefficient value of the standardized regression weight is 0.66 and the t-count is 5.27. The second result is that the attitude of the teaching profession does not affect self-sustaining development because the coefficient value of the standardized regression weight is 0.21 and the t-count is 1.14. The third result is that the teacher's professional attitude does not affect teacher job satisfaction because the coefficient value of the standardized regression weight is 0.06 and the t-count is -0.29. The fourth result is that the teacher's professional attitude does not affect teacher performance because the coefficient value of the standardized regression weight is 0.09 and the t-count is 0.55.

The results of the study show that teachers' professional attitude has a significant effect on teacher welfare. The results are due to several things, such as the attitude of obeying school rules. The impact is that teachers get additional income so that their needs are met and more prosperous. This study is in line with the previous research [54], [55] stating that certification is more about increasing teacher welfare than increasing professionalism.

Then, the teacher's professional attitude does not influence self-sustaining development because of a lot of administrative workloads, strict school rules, other expensive expenses, and retirement age. The results of this study are concerned to the previous findings [56] showing that teacher professional development is not positively related to teacher welfare. However, these results are in contrast to Adkoli's research [57] stating that the progress of professionalism provides a good future for teachers.

The next result is that the teacher's professional attitude does not affect teacher job satisfaction. This is due to teachers' incompatibility with their teaching assignments and lack of teaching expertise. The results of this study are same match with the results of other studies [41] showing that attitudes toward schools do not give teachers job satisfaction, but the results are not same with Buric and Moe's findings [58] showing that teacher enthusiasm affects job satisfaction.

The final result is that the teacher's professional attitude does not affect teacher performance. This result is due to the feeling of comfort in the presence of professional allowances and the additional workload outside of the main teaching duties. The results of this study are aligned with previous findings [59] showing that the professional attitude of teachers does not make teacher performance effective.

3.2. Teacher welfare on self-sustaining development, job satisfaction, and teacher performance

Second, the results regarding teacher welfare on self-sustaining development, job satisfaction, and teacher performance. The results also show several things. The first result is that the teacher's welfare influences the teacher's self-sustaining development because the coefficient value of the standardized regression weight is 0.64 and the t-count is 2.94. The second result is that teacher welfare influences teacher job satisfaction because the coefficient value of the standardized regression weight is 0.82 and the t-count is 2.38. The third result is that teacher welfare does not affect teacher performance because the coefficient value of the standardized regression weight is -0.24 and the t-count is -0.59.

The second finding is about teacher welfare on self-sustaining development, job satisfaction, and teacher performance. There are three findings at once. First, teacher welfare towards self-sustaining development. This is due to the availability of funds, motivation, as well as facilities and infrastructure such as seminars, workshops, education, and training related to the profession. The results of this study are aligned

with the findings of Maba *et al.* [60] stating that teacher welfare affects school education services. Second, teacher welfare affects job satisfaction. Previous findings [61]–[65] also show similar data, namely that there is a relationship between satisfaction and employee welfare. Third, teacher welfare does not affect teacher performance. The results of this study are aligned with the previous findings [66] stating that an increase in teacher allowances has no impact on teacher qualifications.

3.3. Self-sustaining development on job satisfaction and teacher performance

Third, the results regarding self-sustaining development on job satisfaction and teacher performance. The results also note several things. The first result, self-sustaining development does not affect teacher job satisfaction because the coefficient value of the standardized regression weight is 0.06 and the t-count value is 0.21. The second result is self-sustaining development influences teacher performance because the coefficient value of the standardized regression weight is 0.61 and the t-count value is 2.40. The results of the first study show that self-sustaining development does not affect teacher job satisfaction. This is due to the lack of time for self-development. Besides, government policies do not support teacher self-development. This research is in line with other findings [67] showing that job satisfaction does not affect the professionalism of employees at public hospitals. However, this finding was refuted by Toropova *et al.* [68], Ismail and Rishani [69] because their research proves that professional development affects job satisfaction. The second result is that self-development affects teacher performance. The results of this research are aligned to previous study [70], [71] showing that career development has proven effective in improving employee performance.

3.4. Teacher job satisfaction on teacher performance

Fourth, job satisfaction does not affect teacher performance because the coefficient value of the standardized regression weight is 0.42 but the t-count value is 1.53. The final finding shows that job satisfaction does not affect teacher performance. This is due to the lack of smooth disbursement of professional allowances and the lack of teacher dedication. This research is in line with other findings [72], [68] showing that job satisfaction has no impact on employees' performance. However, other researchers [73], [74] argue the finding because they can prove that job satisfaction affects teacher performance.

4. CONCLUSION

It is possible to conclude that teacher professional attitude has an impact on teacher welfare but has no impact on self-sustaining development, job satisfaction, or teacher performance. Teacher well-being influences self-sustaining development and job satisfaction, but not teacher performance. Self-sustaining development improves job satisfaction but has no effect on teacher performance, and job satisfaction improves teacher performance but has no effect on teacher performance.

There are several limitations to this study, including a lack of focus on teachers' age characteristics. As a result, teachers may perceive instruments with varying outcomes. Future researchers should pay close attention to sample characteristics. The teacher's condition is then in a different area, so the teacher may have different insights. As a result, future researchers are encouraged to conduct a similar study in the same area. Furthermore, other researchers can conduct research with elementary or junior high school teachers as subjects.

These findings provide theoretical and practical implications. The resulting theoretical implications are in the form of the availability of theories about the attitude of the teaching profession, teacher welfare, sustainable self-development, job satisfaction, and teacher performance. Meanwhile, the practical implication of these findings is that the research results can be used as material for further studies for future researchers, for example conducting an in-depth analysis of all the variables of this study or just a few variables. Future researchers can also upgrade research variables related to teacher performance, such as teacher wages, principal managerial, work discipline, leadership style, and others.

ACKNOWLEDGEMENTS

Author thanks to Universitas Sebelas Maret because the campus has facilitated researchers to complete research.

REFERENCES

- [1] F. Armini, "Efforts to Improve National Standards in Education Management," *Indonesian Journal of Education (INJOE)*, vol. 2, no. 2, pp. 104–114, 2022, doi: 10.54443/injoe.v2i2.16.
- [2] J. Shaturaev, "2045: Path to nation's golden age (Indonesia Policies and Management of Education)," Science and Education,

- vol. 2, no. 12, pp. 866-875, 2021.
- [3] S. Andriani, N. Kesumawati, and M. Kristiawan, "The influence of the transformational leadership and work motivation on teachers performance," *International Journal of Scientific and Technology Research*, vol. 7, no. 7, pp. 19–29, 2018, doi: 10.2991/assehr.k.210716.299.
- [4] R. Dantes, S. Taman, and M. Yudana, "The Contribution of Achievement Motivation, Work Discipline and Adversity Resilience to the Professionalism Performance of Public High School Teachers in Karangasem District, Karangasem Regency," *Journal Program Pascasarjana Universitas Pendidikan Ganesha*, vol. 4, 2013.
- [5] O. N. Furqatovna, N. I. Niyozovna, and A. H. Nutfulloyevna, "Approaches aimed at ensuring a high quality of education in the training of economists," *Journal of Ethics and Diversity in International Communication*, vol. 2, no. 3, pp. 78–83, 2022.
- [6] K. Komalasari, Y. Arafat, and M. Mulyadi, "Principal's management competencies in improving the quality of education," Journal of Social Work and Science Education, vol. 1, no. 2, pp. 181–193, 2020.
- [7] I. Bafadal, A. Nurabadi, A. Y. Sobri, and I. Gunawan, "The competence of beginner principals as instructional leaders in primary schools," *International Journal of Innovation, Creativity and Change*, vol. 5, no. 4, pp. 625–639, 2019.
- [8] Siagian, Leadership Theory and Practice (in Indonesian). Jakarta: Rineka Cipta, 2017.
- [9] A. Sanusi, S. Sauri, and Y. Nurbayan, "Non-native Arabic language teacher: Low teacher's professional competence low quality outcomes?," *Arabiyat: Jurnal Pendidikan Bahasa Arab dan Kebahasaaraban*, vol. 7, no. 1, pp. 45–60, 2020, doi: 10.15408/a.v7i1.12722.
- [10] A. Syakur, Sugirin, Margana, E. Junining, and Y. Sabat, "Improving English language speaking skills using 'Absyak' on-line learning model for second semester in higher education," *Budapest International Research and Critics in Linguistics and Education (BirLE) Journal*, vol. 3, no. 2, pp. 684–694, 2020, doi: 10.33258/birle.v3i2.897.
- [11] S. Dost, A. Hossain, M. Shehab, A. Abdelwahed, and L. A.- Nusair, "Perceptions of medical students towards online teaching during the COVID-19 sectional pandemic: A national cross- sectional survey of 2721 UK medical students," *BMJ Open*, vol. 10, no. e042378, pp. 1–10, 2020, doi: 10.1136/bmjopen-2020-042378.
- [12] Efa, "The effect of work culture pedagogic competence and work commitment toward task performance teacher Vocational High School Bandar Lampung," *Jurnal Ilmiah Educational Management*, vol. 7, no. 1, 2016.
- [13] H. Saneba, H. N. Tambingon, and M. M. Wullur, "The ability of administrative management and work motivation on teacher performance catholic religious teacher at the primary school Manado City, Indonesia," *Journal of Education and Practice*, vol. 9, no. 12, pp. 155–163, 2018.
- [14] M. Fernandez, M. M. Almaazmi, and R. Joseph, "Foreign direct investment in Indonesia: An analysis from investors' perspective," *International Journal of Economics and Financial Issues*, vol. 10, no. 5, pp. 102–112, 2020, doi: 10.32479/ijefi.10330.
- [15] M. M. Habibi, Margono, and Sudirman, "Citizenship capability in gender perspective, activists, and specialization of science," in Proceedings of the 1st International Conference on Citizenship Education and Democratic Issues, 2020, pp. 163–168, doi: 10.1201/9781003180128-31 163.
- [16] R. C. Kalloo et al., "Responding to the COVID-19 pandemic in Trinidad and Tobago: challenges and opportunities for teacher education Responding to the COVID-19 pandemic in Trinidad and Tobago: challenges and opportunities for teacher education," *Journal of Education for Teaching*, vol. 46, no. 4, pp. 452–462, 2020, doi: 10.1080/02607476.2020.1800407.
- [17] D. Kartini, M. Kristiawan, and H. Fitria, "The influence of principal's leadership, academic supervision, and professional competence toward teachers' performance," *International Journal of Progressive Sciences and Technologies (IJPSAT)*, vol. 20, no. 1, pp. 156–164, 2020, doi: 10.52155/ijpsat.v20.1.1730.
- [18] M. Busro, Human Resource Management Theories (in Indonesian). Jakarta: Prenamedia Group, 2018.
- [19] N. F. binti Mosbiran, A. F. Ibrahim, M. Y. Omar, M. A. bin H. A. G. Mokhtar, and M. N. bin Nordin, "Elements of welfare in job satisfaction of special education teachers in Malaysia," *Turkish Journal of Computer and Mathematics Education*, vol. 12, no. 11, pp. 5264–5268, 2021.
- [20] H. Niemi, "Teacher professional development in Finland: Towards a more holistic approach," *Psychology, Society, & Education*, vol. 7, no. 3, pp. 279–294, 2015, doi: 10.25115/psye.v7i3.519.
- [21] S. Awaliyah, "Legal protection on the rights of school honorary teachers," in *Proceedings of the 1st International Conference on Citizenship Education and Democratic Issues*, 2020, pp. 28–33, doi: 10.1201/9781003180128-6.
- [22] R. Dewita, Rusdinal, and N. Gistituati, "Implementation of Continuing Professional Development (CPD) in MAN 3 City Of Padang Panjang," *International Journal of Progressive Sciences and Technologies (IJPSAT)*, vol. 32, no. 1, pp. 119–125, 2022.
- [23] B. J. Ali and G. Anwar, "An empirical study of employees' motivation and its influence job satisfaction," *International journal of Engineering, Business and Management (IJEBM)*, vol. 5, no. 2, pp. 21–30, 2021, doi: 10.22161/ijebm.5.2.
- [24] M. Basyir, "The effect of physical evidence on customer loyalty in Islamic Banks: The role of satisfaction as a mediating variable (in Indonesian)," *Jurnal Ekonomi dan Manajemen Teknologi*, vol. 4, no. 2, 2020.
- [25] J. Idiegbeyan-Ose, R. Opeke, A. Aregbesola, S. Owolabi, and T. A. Eyiolorunshe, "Relationship between motivation and job satisfaction of staff in private university libraries, Nigeria," Academy of Strategic Management Journal, vol. 18, no. 1, 2019.
- [26] S. Martono and N. A. Wulansari, "Remuneration reward management system as a driven factor of employee performance," International Journal of Business and Society, vol. 19, no. 4, pp. 535-545, 2018.
- [27] R. Tepayakul and I. Rinthaisong, "Job satisfaction and employee engagement among human resources staff of Thai private higher education institutions," *The Journal of Behavioral Science*, vol. 13, no. 2, pp. 68–81, 2018.
- [28] K. Amri, "The influence of leadership behavior and motivation in increasing work productivity of employees of PT Bank Sinarmas Tbk Banda Aceh branch [Pengaruh perilaku kepemimpinan dan motivasi dalam meningkatkan produktivitas kerja karyawan PT Bank Sinarmas Tbk]," Jurnal Ekonomi Manajemen dan Bisnis, vol. 3, no. 1, pp. 522–536, 2015.
- [29] A. Aruldoss, K. B. Kowalski, and S. Parayitam, "The relationship between quality of work life and work life balancemediating role of job stress, job satisfaction and job commitment: evidence from India," *Journal of Advances in Management Research*, vol. 18, no. 1, pp. 36–62, 2020, doi: 10.1108/JAMR-05-2020-0082.
- [30] R. Kapa and B. Gimbert, "Job satisfaction, school rule enforcement, and teacher victimization," School Effectiveness and School Improvement, vol. 29, no. 1, pp. 150–168, 2018, doi: 10.1080/09243453.2017.1395747.
- [31] F. Tentama, "The role of job satisfaction on performance in Civil Servants (PNS) teachers in Yogyakarta (in Indonesian)," Journal Psikologi Undip, vol. 14, no. 1, pp. 1–8, 2015.
- [32] F. Werdati, D. Darmawan, and N. R. Solihah, "The role of remuneration contribution and social support in organizational life to build work engagement," *Journal of Islamic Economics Perspectives*, vol. 1, no. 2, pp. 20–32, 2020.
- [33] K. Murkatik, E. Harapan, and D. Wardiah, "The influence of professional and pedagogic competence on teacher's performance," The influence of professional and pedagogic competence on teacher's performance, vol. 1, no. 1, pp. 58–69, 2020, doi:

- 10.52690/jswse.v1i1.10.
- [34] R. Bakar, "The influence of professional teachers on Padang vocational school students' achievement," Kasetsart Journal of Social Sciences, vol. 39, no. 1, pp. 67–72, 2018, doi: 10.1016/j.kjss.2017.12.017.
- [35] D. E. Kusumaningrum, R. B. Sumarsono, and I. Gunawan, "Professional ethics and teacher teaching performance: Measurement of teacher empowerment with a soft system methodology approach," *International Journal of Innovation, Creativity and Change*, vol. 5, no. 4, pp. 611–624, 2019.
- [36] X. Zheng, X. Shi, Y. Liu, and D. Adams, "Leading teachers' emotions like parents: Relationships between paternalistic leadership, emotional labor and teacher commitment in China," *Frontiers in Neurorobotics*, vol. 11, no. 519, pp. 1–9, 2020, doi: 10.3389/fpsyg.2020.00519.
- [37] J. Cilliers, I. Kasirye, C. Leaver, P. Serneels, and A. Zeitlin, "Pay for locally monitored performance? A welfare analysis for teacher attendance in Ugandan primary schools," *Journal of Public Economics*, vol. 167, pp. 69–90, 2018, doi: 10.1016/j.jpubeco.2018.04.010.
- [38] J. D. Vermunt, M. Vrikki, N. Van Halem, P. Warwick, and N. Mercer, "The impact of Lesson Study professional development on the quality of teacher learning," *Teaching and Teacher Education*, vol. 81, pp. 61–73, 2019, doi: 10.1016/j.tate.2019.02.009.
- [39] P. K. Misra, "MOOCs for teacher professional development: Reflections, and suggested actions," *Open Praxis*, vol. 10, no. 1, pp. 67–77, 2018.
- [40] A. K. Wolomasi, S. I. Asaloei, and B. R. Werang, "Job Satisfaction and performance of elementary school teachers," International Journal of Evaluation and Research in Education (IJERE), vol. 8, no. 4, pp. 575–580, Dec. 2019, doi: 10.11591/ijere.v8i4.20264.
- [41] G. R. Baluyos, H. L. Rivera, and E. L. Baluyos, "Teachers' Job Satisfaction and Work Performance," Open Journal of Social Sciences, vol. 07, no. 08, pp. 206–221, 2019, doi: 10.4236/jss.2019.78015.
- [42] M. E. Türkoğlu, R. Cansoy, and H. Parlar, "Examining relationship between teachers' self-efficacy and job satisfaction," Universal Journal of Educational Research, vol. 5, no. 5, pp. 765–772, 2017, doi: 10.13189/ujer.2017.050509.
- [43] J. W. Creswell, Research design: qualitative, quantitative, and mixed methods approach. California: SAGE Publications, 2014.
- [44] J. W. Creswell, "Research design: Qualitative, quantitative and mixed methods." Sage Publication, New York, p. 273, 2013.
- [45] S. J. Stratton, "Population research: convenience sampling strategies," Prehospital and disaster Medicine, vol. 36, no. 4, pp. 373–374, 2021, doi: 10.1017/S1049023X21000649.
- [46] P. Bhardwaj, "Types of sampling in research," Journal of the Practice of Cardiovascular Sciences, vol. 5, no. 3, p. 158, 2019, doi: 10.4103/jpcs.jpcs_62_19.
- [47] P. Pandey and M. M. Pandey, Research methodology tools and techniques. Bridge Center, 2021.
- [48] T. Kaya, "The changes in the effects of social media use of Cypriots due to COVID-19 pandemic," *Technology in society*, vol. 63, p. 101380, 2020, doi: 10.1016/j.techsoc.2020.101380.
- [49] T. L. Chen, T. C. Hsiao, T. C. Kang, T. Y. Wu, and C. C. Chen, "Learning programming language in higher education for sustainable development: Point-earning bidding method," *Sustainability (Switzerland)*, vol. 12, no. 11, 2020, doi: 10.3390/su12114489.
- [50] I. Ghozali, *Multivariate Analysis Application with SPSS Program (in Indonesian)*. Semarang: Badan Penerbit Universitas Diponegoro, 2009.
- [51] M. D. Gower and R. A. Shanks, "Research design-qualitative, quantitative, & mixed methods approaches," in 4th ed, California: Sage Publication, 2014, p. 273.
- [52] D. Andriani et al., "Understanding the number concepts through learning Connected Mathematics (CM): A local cultural approach," Universal Journal of Educational Research, vol. 8, no. 3, pp. 1055–1061, 2020.
- [53] I. Ghazali and Fuad, Structural Equation Modelling. Theory, Concept, Application with Lisrel 8.80 (in Indonesian). Semarang: Badan Penerbit Universitas Diponegoro, 2008.
- [54] M. Fahmi, A. Maulana, and A. A. Yusuf, "Teacher certification in Indonesia: A confusion of means and ends," Bandung, 2011.
- [55] D. Tyas, P. Phytanza, and E. Burhaein, "The effects of tenure, teacher certification, and work motivation on special needs teacher performance," *Universal Journal of Educational Research*, vol. 8, no. 9, pp. 4348–4356, 2020, doi: 10.13189/ujer.2020.080962.
- [56] L. Coscieme, L. F. Mortensen, S. Anderson, J. Ward, I. Donohue, and P. C. Sutton, "Going beyond Gross Domestic Product as an indicator to bring coherence to the Sustainable Development Goals," *Journal of Cleaner Production*, vol. 248, p. 119232, 2020, doi: 10.1016/j.jclepro.2019.119232.
- [57] B. V. Adkoli, "Assessment of professionalism and ethics," *Journal of Education Technology in Health Sciences*, vol. 6, no. 1, pp. 2–9, 2019, doi: 10.18231/j.jeths.2019.002.
- [58] I. Buric and A. Moe, "What makes teachers enthusiastic: The interplay of positive affect, self-efficacy and job satisfaction," Teaching and Teacher Education, vol. 89, no. 103008, pp. 1–10, 2020, doi: 10.1016/j.tate.2019.103008.
- [59] L. Bardach and R. M. Klassen, "Smart teachers, successful students? A systematic review of the literature on teachers' cognitive abilities and teacher effectiveness," *Educational Research Review*, vol. 30, no. 100312, 2020, doi: 10.1016/j.edurev.2020.100312.
- [60] W. Maba, I. B. K. Perdata, I. N. Astawa, and I. B. N. Mantra, "Conducting assessment instrument models for teacher competence, teacher welfare as an effort to enhance education quality," *International Research Journal of Management, IT & Social Sciences*, vol. 5, no. 3, pp. 46–52, 2018.
- [61] C. Jaworski, S. Ravichandran, A. C. Karpinski, and S. Singh, "The effects of training satisfaction, employee benefits, and incentives on part-time employees' commitment," *International Journal of Hospitality Management*, vol. 74, pp. 1–12, 2018, doi: 10.1016/j.ijhm.2018.02.011.
- [62] N. Langove and A. S. N. Isha, "Impact of rewards and recognition on Malaysian IT executives well-being and turnover intention: A conceptual framework," *Global Business and Management Research*, vol. 9, no. 1s, p. 153, 2017.
- [63] K. I. Sudiardhita, S. Mukhtar, B. Hartono, T. Sariwulan, and S. I. Nikensari, "The effect of compensation, motivation of employee and work satisfaction to employee performance Pt. Bank Xyz (Persero) Tbk," *Academy of Strategic Management Journal*, vol. 17, no. 4, pp. 1–14, 2018.
- [64] S. Tehseen and N. U. Hadi, "Factors influencing teachers' performance and retention," Mediterranean journal of social sciences, vol. 6, no. 1, p. 233, 2015, doi: 10.5901/mjss.2015.v6n1p233.
- [65] S. Wolf, J. L. Aber, J. R. Behrman, and E. Tsinigo, "Experimental impacts of the 'Quality Preschool for Ghana' interventions on teacher professional well-being, classroom quality, and children's school readiness," *Journal of Research on Educational Effectiveness*, vol. 12, no. 1, pp. 10–37, 2019, doi: 10.1080/19345747.2018.1517199.
- [66] T. Pugatch and E. Schroeder, "Teacher pay and student performance: evidence from the Gambian hardship allowance," *Journal of Development Effectiveness*, vol. 10, no. 2, pp. 249–276, 2018, doi: 10.1111/saje.12227.
- [67] J. I. Ryu and K. Kim, "The influence of nursing care integration services on nurses' work satisfaction and quality of nursing care,"

- Journal of Nursing Management, vol. 26, no. 8, pp. 1024–1032, 2018, doi: 0.1111/jonm.12629.
- [68] A. Toropova, E. Myrberg, and S. Johansson, "Teacher job satisfaction: the importance of school working conditions and teacher characteristics," *Educational Review*, vol. 73, no. 1, pp. 71–97, 2021, doi: 10.1080/00131911.2019.1705247.
- [69] H. N. Ismail and M. Rishani, "The relationships among performance appraisal satisfaction, career development and creative behavior," *The Journal of Developing Areas*, vol. 52, no. 3, pp. 109–124, 2018, doi: 10.1353/jda.2018.0040.
- [70] Y. Lee and J. Y. Lee, "A multilevel analysis of individual and organizational factors that in fluence the relationship between career development and job-performance improvement," *European Journal of Training and Development*, vol. 42, no. 5/6, pp. 286–304, 2018, doi: 10.1108/EJTD-11-2017-0097.
- [71] Sofia, "The influence of training and career development to employee performance among academic civities at Sekolah Tinggi Ilmu Ekonomi Muara," *International Journal for Educational and Vocational Studies*, vol. 2, no. 8, pp. 675–678, 2020, doi: 10.29103/ijevs.v2i8.2758.
- [72] T. G. Ford and A. S. P. Wilson, "Exploring the effect of supportive teacher evaluation experiences on U.S. teachers' job satisfaction," *Education Policy Analysis Archives*, vol. 26, no. 59, pp. 1–36, 2018, doi: 10.14507/epaa.26.3559.
- [73] S. Arif, Zainudin, and A. H. K, "Influence of leadership, organizational culture, work motivation, and job satisfaction of performance principles of senior high school in Medan City," *Budapest International Research and Critics Institute-Journal* (*BIRCI-Journal*), vol. 2, no. 4, pp. 239–254, 2019, doi: 10.33258/birci.v2i4.619.
- [74] A. Purwanto, J. T. Purba, I. Bernarto, and R. Sijabat, "Effect of transformational leadership, job satisfaction, and organizational commitments on organizational citizenship behavior," *Inovbiz: Jurnal Inovasi Bisnis*, vol. 9, no. 2021, pp. 61–69, 2021, doi: 10.35314/inovbiz.v9i1.1801.

BIOGRAPHIES OF AUTHORS





Muna Fauziah is a teacher education lecturer at Madrasah Ibtidaiyyah at the Institute Agama Islam Nahdlatul Ulama Kebumen. Muna Fauziah holds a master's degree from Universitas Sebelas Maret, Indonesia. She has written several papers in the field of basic education, both elementary schools and madrasah ibtidaiyyah. Her research interests also include elementary education. She can be contacted via email: fauziah@iainu-kebumen.ac.id.