

# EFFECT OF HALL CURRENT AND ROTATION ON THERMAL STABILITY OF FERROMAGNETIC FLUIDS SATURATING IN A POROUS MEDIUM

Urmil Kumari<sup>1</sup> & Prakash Chand Chopra<sup>2</sup>

<sup>1</sup>P.hd Schlor, Mathematics Carrier Point University Kota <sup>2</sup>Head of Department, AS & H Govt Polytechnic College, Sundernagar

Paper Received On: 21 DEC 2021 Peer Reviewed On: 31 DEC 2021 Published On: 1 JAN 2022

Abstract

This paper deals with the theoretical investigation of the effect of the Hall current and rotation on ferromagnetic fluids saturating in a porous medium under the varying gravity field. To find the exact solution for a ferromagnetic fluid layer contained between two free boundaries, we have used a linear stability analysis and normal mode analysis methods. A dispersion relation governing the effect of Hall current, rotation and magnetic field is derived. From the study, we have found that the Hall current has stabilizing effect on the system under the condition  $T_{AI} > P_{-}e^{2}M$  and  $\lambda > 0$ . For  $\lambda < 0$ , Hall current has destabilizing effect on the system. Further, rotation is found to have stabilizing effect on the system is to stabilize the system under the condition  $T_{AI} < 4_{-}Me_{P}^{2}^{2}$  and  $\lambda > 0$  and to destabilize the system for  $\lambda < 0$ . The principle of exchange of stabilities is not satisfied for the present problem while in the absence of rotation and Hall current, it is found to be satisfied under certain condition.

Keywords: Hall current, Magnetic field, Ferromagnetic fluid, Rotation, Thermal stability

② ③ <u>Scholarly Research Journal's</u> is licensed Based on a work at <u>www.srjis.com</u>

# 1 Introduction

Ferromagnetic fluid (also called ferrofluid or magnetic fluid) is electrically non-conducting colloidal suspensions of solid ferromagnetic particles in a non-electrically conducting carrier fluid like water, kerosene, hydrocarbon or organic solvent etc. These colloidal particles are coated with a stabilizing dispersing agent (surfactants) who prevents particle agglomeration even when a strong magnetic field gradient is applied to the ferromagnetic fluid. These suspensions are stable and maintain their properties at extreme temperatures and over a long period of time. Rosenweig (1985) has discussed, in detail, an authoritative introduction to this

subject in his celebrated monograph. In this monograph, he reviews several applications of heat transfer through ferromagnetic fluids. Ferromagnetic fluids have very large potential applications in electronic devices, mechanical engineering, material science, analytical instrumentation, medicines, optics, arts etc. Owing the applications of the ferromagnetic fluid, its study is important to researchers. Ferrofluid technology is well established and capable of solving a wide variety of technical problems. There are many successful applications of this engineering material and there is an immense scope of further research. There are various stability problems on ferromagnetic fluids. The convective instability, also known as Bénard convection (Chandrasekhar, 1981), is one of the instability of ferromagnetic fluid. Finlayson (1970) have studied the convective instability of the ferromagnetic fluid for a fluid layer heated from below in the presence of uniform vertical magnetic field and explained the concept of thermo-mechanical interaction in ferromagnetic fluids. Lalas and Carmi (1971) have discussed the thermo-convective stability of ferromagnetic fluids without considering the buoyancy effect. Many authors (Siddheswar, 1993, 95; Venkatasubramaniam, et al., 1994; Sunil, et al., 2006, 07 and Aggarwal, et al., 2009) have considered the Bénard convection in ferromagnetic fluid in non-porous medium and many authors (Lapwood, 1948; Wooding, 1960 and Sunil, et al., 2008) have studied the stability of fluid flow through a porous medium. A porous medium is defined as a solid with holes in it. It is characterized by the manner in which the holes are imbedded, how they are interconnected and the description of their location and shape. The flow of a fluid through isotropic and homogeneous porous medium is governed by Darcy's law. In 1982, Sharma and Sharma have been discussed the rotation and solute gradient on the thermal instability of fluids through a porous medium. Rotation also plays an important role in the thermal instability of fluid layer. In case of stationary convection, rotation stabilizes the fluid layer while magnetization parameters destabilize the fluid (Chand and Bala, 2013).

The Hall currents are also likely to be important in flows of laboratory plasma as well as in many geophysical and astrophysical situations. When a strong electric field is applied, the electric conductivity is affected by the magnetic field. As a result, the conductivity parallel to the electric field is reduced and hence, the current is reduced in the direction normal to both electric and magnetic field. This phenomenon is called Hall Effect and the current is known as Hall current. The effect of Hall current on thermal instability has also been discussed by several authors (Gupta, 1967; Raghavachar, et al., 1988; Sharma, et al., 1993; Sharma, et al., 2000; Sunil, et al., 2005 and Gupta et al., 2011, 12). Aggarwal and Makhija (2014) have studied the effect of Hall current on thermal stability of ferromagnetic fluids heated from below in porous

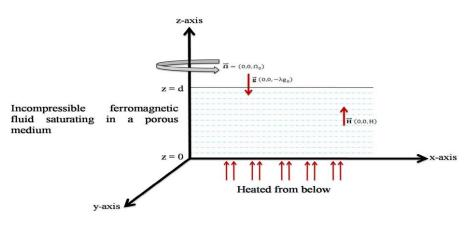
medium in the presence of horizontal magnetic field. They found that Hall currents have a destabilizing effect while magnetization has a stabilizing effect. In all the above studies, the gravity field was assumed to be constant. However, the earth's gravity varies with height from its surface. But usually we neglect this variation of gravity for laboratory purposes and treat the field as a constant. This may not be the case for large scale flows in the ocean or the atmosphere. Considering the gravity as a quantity varying with distance from the centre can become imperative.

In the present study, we have studied the effect of Hall current and Rotation on thermal stability of ferromagnetic fluids saturating in a porous medium under varying gravity field. We have assumed that the gravity is varying as,  $g = \lambda g_0$ , where  $g_0$  is the value of g at the Earth's surface, which is always positive and  $\lambda$  can be positive or negative as gravity increases or decreases upwards from its value  $g_0$ .

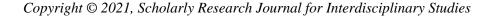
#### 2. Mathematical Formulation of the Problem

We consider an infinite, incompressible, electrically non-conducting and thin layer of ferromagnetic fluid which is bounded by the planes z = 0 and z = d, as shown in Fig 1. The fluid layer is heated from below so that a uniform temperature gradient  $\beta = {}^{dT}$  is

dz maintained within the fluid. The system is acted upon by a uniform vertical magnetic field  $\mathbf{H}^{\vec{}}(0,0, H)$  and variable gravity field  $\mathbf{g}^{\vec{}}(0,0, -g)$ , where  $g = \lambda g_0$ ,  $g_0$  is the value of g at z = 0 which is always positive and  $\lambda$  can be positive or negative as gravity increases or decreases upwards from its value  $g_0$ . The whole system is assumed to be rotating about z-axis with uniform angular velocity  $\mathbf{\Omega}^{\vec{}} = (0,0, \Omega_0)$ . The ferromagnetic fluid layer is assumed to be flowing through an isotropic and homogeneous porous medium of porosity  $\varepsilon$  which



**Fig.1: Geometrical Configuration** 



The governing equations of motion of a ferromagnetic fluid under the Boussinesq approximation, saturating a porous medium following darcy's law are as follows:

The equation of continuity, conservation of momentum, temperature and equation of state of ferromagnetic fluids through porous medium are

$$\nabla \cdot \mathbf{q}^{2} = 0$$

$$\frac{1}{\epsilon} \frac{\partial \vec{\mathbf{q}}}{\partial t} + \frac{1}{\epsilon} (\vec{\mathbf{q}} \cdot \nabla)_{\mathbf{q}^{2}} = -\frac{1}{\rho_{0}} - \nabla p^{-\rho} \lambda_{\mathbf{g}_{0}} \mathbf{e}_{z}^{-1} \mathbf{v}_{\mathbf{q}^{2}} + {}^{\mathbf{M}\nabla\mathbf{H}^{2}} + \boldsymbol{\mu}^{e} \quad \vec{\mathbf{v}} \times \mathbf{H}^{2} + \mathbf{q}^{2} \quad \vec{\mathbf{z}} \times \mathbf{\Omega}^{2} \quad \nabla \times \mathbf{H}^{2} + \mathbf{q}^{2} \quad \vec{\mathbf{z}} \times \mathbf{\Omega}^{2} \quad \nabla \times \mathbf{H}^{2} + \mathbf{q}^{2} \quad \vec{\mathbf{z}} \times \mathbf{\Omega}^{2} \quad \nabla \times \mathbf{H}^{2} + \mathbf{q}^{2} \quad \vec{\mathbf{z}} \times \mathbf{\Omega}^{2} \quad \nabla \times \mathbf{H}^{2} + \mathbf{q}^{2} \quad \vec{\mathbf{z}} \times \mathbf{\Omega}^{2} \quad \nabla \times \mathbf{H}^{2} = \mathbf{u}^{2} \quad \mathbf{u}^{2}$$

where,  $\mathbf{q}^{\rightarrow}(\mathbf{u}, \mathbf{v}, \mathbf{w}) = \text{fluid velocity}$ ,  $\mathbf{p} = \text{the fluid pressure}$ ,  $\rho = \text{fluid density}$ ,  $\rho_0 = \text{reference}$ density,  $\mathbf{T} = \text{temperature}$ ,  $\mathbf{T}_0 = \text{reference temperature}$ ,  $g_0 = \text{gravitational acceleration}$ ,  $\alpha$ = thermal coefficient of expansion,  $\mu e = \text{magnetic permeability}$ ,  $\nu = \text{kinematic viscosity}$ ,  $\kappa =$ thermal diffusivity,  $\mathbf{E} = \varepsilon + (1 - \varepsilon) \rho^{\rho} 0^{\underline{s}_{-c}} c^{\underline{s}_{i}}$ ,  $\rho_{s}$ ,  $c_{s} = \text{density and specific heat of solid/porous}$ material,  $\rho_0$ ,  $c_i = \text{density}$  and specific heat of fluid.

Since ferromagnetic fluids respond so rapidly to a magnetic torque, so we assume the following conditions to be hold

$$\mathbf{M}^{2} \times \mathbf{H}^{2} = 0 \tag{5}$$

In ferrohydrodynamics, the free charge and the electric displacement are assumed to be absent, therefore Maxwell's equations becomes

 $\nabla \cdot \mathbf{B}^{\dagger} = 0 \qquad \nabla \times \mathbf{H}^{\dagger} = 0 \qquad (6) \text{ In Chu formulation of electrohydrodynamics,}$ the relation between the magnetic field, magnetization and magnetic induction is given by  $\mathbf{B}^{\dagger} = \mu_0 \mathbf{H}^{\dagger} + \mathbf{M}^{\dagger} \qquad (7)$ 

Here,  $\mathbf{M}$  stands for magnetization,  $\mathbf{H}$  stands for the magnetic field intensity and  $\mathbf{B}$  for magnetic induction.

We assume that the magnetization is aligned with the magnetic field, but allow a dependence on the magnitude of the magnetic field and temperature, which can be expressed as

$$\mathbf{M}^{\vec{*}} = \underline{\mathbf{H}^{\vec{*}}} \mathbf{M} \mathbf{H}^{\vec{*}}, \mathbf{T}^{\vec{*}}$$
(8)

Where,  $\mathbf{H}^{\dagger} = (0,0, H)$ , i.e.  $\mathbf{H}^{\dagger} = H\mathbf{e}_{z}$ ,  $\mathbf{e}_{z}$  is the unit vector along z-axis and H is the uniform magnetic field of the fluid layer and

$$\nabla^2 = \frac{\partial^2}{\partial x^2} + \frac{\partial^2}{\partial y^2} + \frac{\partial^2}{\partial z^2}, \quad H = \mathbf{H}^3, \mathbf{M} = \mathbf{M}^3 \text{ and } \mathbf{B} = \mathbf{B}^3$$

The Maxwell's equations in the presence of Hall currents is given by

$$\varepsilon \frac{\partial \vec{\mathbf{H}}}{\partial t} = \nabla_{\times} \mathbf{q}^{\vec{*}} \times \mathbf{H}^{\vec{*}} + \varepsilon \eta \nabla^2 \vec{\mathbf{H}} - \frac{\varepsilon}{4\pi Ne} \nabla \times \left[ \left( \nabla_{\times} \mathbf{H}^{\vec{*}} \times \mathbf{H}^{\vec{*}} \quad (9) \text{ and } \nabla \cdot \mathbf{H}^{\vec{*}} = 0 \right]$$
(10)

Generally, for completing a system, it is necessary that the equation of state will specify M in two thermodynamics variables (say H and T), but in present study, we consider that the magnetization is independent of the magnetic field intensity i.e. M = M(T). Thus, as a first approximation, we assume that

$$M = M_0 [1 - \gamma (T - T_0)]$$
(11)

Where  $M_0$  is the magnetization at  $T = T_0^{and} \gamma = \frac{1}{-1} \left( \frac{\partial M}{\partial T_M 0} \right) H$ 

The basic state is assumed to be quiescent state which is given by

$$\mathbf{q}^{\vec{}} = \mathbf{q}^{\vec{}}_{b} = (0, 0, 0), \ \rho = \rho_{b}(z), \ p = p_{b}(z), \ \mathbf{M}^{\vec{}} = \mathbf{M}^{\vec{}}_{b} = \mathbf{M}^{\vec{}}_{b}(z), \ \mathbf{H}^{\vec{}} = \mathbf{H}^{\vec{}}_{b} = \mathbf{H}^{\vec{}}_{b}(z), \ \mathbf{B}^{\vec{}} = \mathbf{B}^{\vec{}}_{b}$$
$$T = T_{b}(z) = -\beta z + T_{0}, \ \rho = \rho_{b} = \rho_{0}(1 + \alpha\beta z), \ \mathbf{M} = \mathbf{M}_{0}(1 + \gamma\beta z)$$
(12)

## **3** The Perturbations Equations

Let  $\mathbf{q}^{\vec{}}$ ,  $\mathbf{p}^{'}$ ,  $\mathbf{n}^{'}$ ,  $\mathbf{\theta}$  and  $\mathbf{\vec{h}}\mathbf{h}_{x}$ ,  $\mathbf{h}_{y}$ ,  $\mathbf{h}_{z}$  denote respectively the small perturbations in  $\mathbf{q}^{\vec{}}$ ,  $\mathbf{p}$ ,  $\mathbf{\rho}$ ,  $\mathbf{M}$ ,  $\mathbf{T}$  and  $\mathbf{H}^{\vec{}}$ . Therefore the new variables becomes  $\mathbf{q}^{\vec{}} = \mathbf{q}^{\vec{}}_{b} + \mathbf{q}^{\vec{}}$ ,  $\mathbf{p} = \mathbf{p}_{b} + \mathbf{p}^{'}$ ,  $\mathbf{M} = \mathbf{M}_{b} + \mathbf{M}^{'}$ ,  $\mathbf{H}^{\vec{}} = \mathbf{H}^{\vec{}}_{b} + \mathbf{h}^{\vec{}}$ ,  $\mathbf{T} = \mathbf{T}_{b} + \mathbf{\theta}$ Applying these perturbations and linearising equations (1) – (11), we get  $\nabla$ .  $\mathbf{q}^{\vec{}} = 0$   $\mathbf{\nabla}$ .  $\mathbf{q}^{\vec{}} = 0$   $\mathbf{\nabla} \cdot \mathbf{q}^{\vec{}} = -\mathbf{1} - \nabla \mathbf{p}' + \lambda g \mathbf{0} \alpha \mathbf{\theta} \mathbf{e} \mathbf{z} - \mathbf{1} \mathbf{v} \mathbf{q}^{\vec{}} - \gamma \mathbf{M} \mathbf{0} \nabla \mathbf{H} \mathbf{\theta} \mathbf{e} \mathbf{z} + \mathbf{\mu} \mathbf{e} \mathbf{H} \nabla \times \mathbf{h}^{\vec{}} \times \mathbf{e} \mathbf{z}$   $\mathbf{\partial} \mathbf{t}$   $\mathbf{\rho}_{0}$   $\mathbf{k}_{1}$   $\mathbf{\rho}_{0}$   $4\pi \mathbf{\rho}_{0}$  $+ \frac{2\Omega_{0}}{\epsilon} \mathbf{q}^{\vec{}} \times \mathbf{e} \mathbf{z}$ 

$$\frac{\partial \theta}{\partial t} = \beta w + \kappa \nabla^2 \theta \tag{15}$$

(14)

$$\varepsilon \frac{\partial \mathbf{\hat{h}}}{\partial t} = \mathbf{H} \nabla_{\mathbf{X}} \mathbf{q}^{\mathbf{J}} \times \mathbf{e}_{\mathbf{z}} + \varepsilon \eta \nabla^{2} \mathbf{\hat{h}} - \frac{\varepsilon \mathbf{H}}{4\pi \mathrm{Ne}} \nabla \times \left[ \left( \nabla_{\mathbf{X}} \mathbf{\hat{h}} \times \mathbf{e}_{\mathbf{z}} \right) \right]$$
(16)

$$\nabla \cdot \mathbf{h} = 0 \tag{17}$$

Writing the scalar components of equation (14) and eliminating  $\nabla p'$ , u, v, h<sub>x</sub>, h<sub>y</sub> between them by using equations (13) – (17), we get

$$\frac{1}{\varepsilon}\frac{\partial}{\partial t} + \frac{1}{k_1}\nu\right)\nabla^2 w = \begin{pmatrix} \frac{\partial^2}{\partial x^2} + \frac{\partial^2}{\partial y^2}\lambda g^0 & \gamma M \nabla H & \mu H \\ \frac{\partial}{\partial z}\nu g^0 & \rho_0 & 4\pi\rho_0 \nabla^2 \frac{\partial h}{\partial z} & \varepsilon \frac{\partial \zeta_Z}{\partial z} \end{pmatrix}$$

$$\alpha - \frac{0}{2}\theta + \frac{e}{z} - \frac{0}{z} \qquad (18)$$

Again from equation (14), taking z-component, we get

$$\frac{\frac{1}{\varepsilon}\frac{\partial}{\partial t} + \frac{1}{k_1}}{_{V\zeta_Z}} = \frac{\mu^{e}H}{4\pi\rho_0}\frac{\partial\xi}{\partial z} + \frac{2\Omega^0}{\varepsilon}\frac{\partial w}{\partial z}$$
(19)

From equation (15), taking z-component, we obtain

$$\frac{\partial}{\partial t} - \kappa \nabla^2 \Big) \theta = \beta_{\rm W} \tag{20}$$

From equation (16), taking z-component, we get

$$\frac{\partial}{\partial t} - \eta \nabla_2_{h_z} = \frac{1}{\epsilon} \frac{\partial}{\partial z} - \frac{\partial}{4\pi Ne} \frac{\partial}{\partial z} H \partial W \qquad H \qquad \partial \xi$$
(21)

Again from equation (16), taking z-component, we obtain

 $4\pi Ne$   $\partial z$ 

### 4 Normal Mode Analysis

Now we analyze the perturbations into normal modes by assuming the following forms of perturbation quantities

w, 
$$\theta$$
,  $\xi$ ,  $\zeta_Z$ ,  $h_z = [W(z), \Theta(z), X(z), G(z), K(z)]expik_x + ik_y + \sigma t$  (23)

Where  $k_x$ ,  $k_y$  are wave numbers along x and y directions respectively,  $a = k_x^2 + k_y^2$  is the resultant wave number of the disturbance and  $\sigma$  is the growth rate. (Complex constant) For functions with this dependence on x, y and t,  $\frac{\partial^2}{\partial x^2} + \frac{\partial^2}{\partial y^2} = -a^2$ ,  $\nabla^2 = \frac{\partial^2}{\partial z^2} - a^2$ Using equation (23), equations (18) – (22) in non-dimensional form becomes

(24)

$$+ \underline{G} = \underline{eHd DX} + 2\Omega \underline{0d}$$

$$DW \sigma 1 \mu$$

$$\epsilon P1 4\pi\rho 0\nu \nu\epsilon$$
(25)

$$(D^{2} - a^{2} - E\sigma p_{1}) \odot = -\frac{\beta d_{2}}{2} W$$

$$(26)$$

$$\frac{\sigma}{\epsilon} + \frac{1}{P_{1}} (D^{2} - a^{2}) W = -\frac{a^{2} d^{2} \alpha \lambda}{\nu} (g_{0} - \frac{\gamma M_{0}}{0} O \nabla H \odot + \underline{\mu} e H d D (D2 - a2) K - 2\Omega$$

$$\underline{0} d3 D$$

$$\rho 0 \alpha \lambda 4 \pi \rho 0 \nu \qquad \epsilon \nu$$

$$(D^{2} - a^{2} - \sigma p_{2})K = {}^{-Hd}\underline{}_{\varepsilon\eta}DW + \underline{}_{4\pi Ne\eta}{}^{Hd}DX$$

$$(27)$$

$$(D^{2} - a^{2} - \sigma p_{2})X = {}^{-Hd}\underline{}_{\varepsilon\eta}DG - \underline{}_{4\pi Ne\eta}{}^{H}D(D^{2} - a^{2})K$$

$$(28)$$

Where, we have expressed the coordinates in non-dimensional parametric form by using the following non-dimensional parameters, $(x, y, z) = (dx^*, dy^*, dz^*)$ ,  $a = \frac{a}{\tau}$ ,  $\sigma = \frac{\sigma v}{2}$ ,  $D = d^* d^* dz$ .  $dz \_ d^*$ ,  $p_1 = \kappa^v$  is the prandtl number,  $p_2 = \eta^v$  is the magnetic prandtl number and  $P = \frac{1}{2} d^k$  (dropping \* for convenience)

#### 5 Exact solution for free boundaries

κ

Here, we have considered that both the boundaries are free and perfect conductor of heat. The boundary conditions for the problem are (Chandrasekhar, 1981)

$$W = D^2 W = 0$$
,  $\Theta = DG = 0$ ,  $K = DX = 0$  when  $z = 0$  and 1 (29)

Eliminating  $\odot$ , K, X and G from equations (24) – (28), we obtain

$$\lambda a^{2} R_{f} W = \left(\frac{\sigma}{\epsilon} + \frac{1}{P_{1}}\right) (D^{2} - a^{2} - E\sigma p_{1}) (D^{2} - a^{2}) W + \frac{(D^{2} - a^{2} - \sigma p_{2})(D^{2} - a^{2} - E\sigma p_{1})}{\epsilon} \left[Q(D^{2} - a^{2})\right] \left[\left\{\left(\frac{\sigma}{\epsilon} + \frac{1}{P_{1}}\right)\epsilon(D^{2} - a^{2} - \sigma p_{2}) + QD^{2}\right\} + 2 MT_{A}D^{2} + T_{A}\{(D^{2} - a^{2} - \sigma p_{2})^{2} + MD^{2}(D^{2} - a^{2})\} + D^{2} \left[\left\{\left(\frac{\sigma}{\epsilon} + \frac{1}{P_{1}}\right)\epsilon(D^{2} - a^{2} - \sigma p_{2}) + QD^{2}\right\} \left\{(D^{2} - a^{2} - \sigma p_{2})^{2} + MD^{2}(D^{2} - a^{2})\right\} - MQD^{4}(D^{2} - a^{2}) W$$
(30)

Where  $R_f = g - \frac{\gamma M_0 \nabla H}{0} \frac{\alpha \beta}{\rho} 0 \alpha_{\lambda \nu \kappa}^{d4}$  is the Rayleigh number for ferromagnetic fluids with varying gravity field. If  $\lambda = 1$ , then this reduces to general Rayleigh number (Aggarwal and Makhija,

2012). 
$$Q = \frac{e}{4\pi\rho_0 v\eta}$$
  
2 is the Chandrasekhar number,  $M = \underline{\qquad}$  is the Hall parameter and  $4\pi Ne\eta$ 

 $T_{A} = \frac{2\Omega_{0}d^{2}}{\nu}$ Copyright © 2021, Scholarly Research Journal for Interdisciplinary Studies

If  $\lambda > 0$ ,  $g_0 > \frac{M_0 \gamma \nabla H}{\lambda \rho_0 \alpha}$ , then  $R_f < R$ , this implies that the convection starts in the ferrofluid at a higher thermal Rayleigh number and If  $\lambda < 0$ , then  $R_f > R$ , which implies that the convection starts in the ferrofluid at a lower thermal Rayleigh number.

Using the boundary conditions (29) we can show that all the even order derivatives of W must vanish at boundaries z = 0 and 1. Hence the proper solution for W characterizing the lowest mode is

$$W = W_0 \sin \pi z \tag{31}$$

Where,  $W_0$  is a constant. Substituting the proper solution (31) in equation (30), we get

$$i\sigma_{1} \quad 1 \qquad (1+x)$$

$$R_{1} = \left(\frac{1}{\epsilon} + \frac{1}{p}\right)(1 + x + i\sigma_{1}Ep_{1}) \frac{1}{x} \lambda$$

$$(1 + x + i\sigma_{1}p_{2})(1 + x + i\sigma_{1}Ep_{1}) \frac{1}{\epsilon}(1+x)\left[\left\{\left(\frac{-1}{\epsilon} + -\right)\epsilon(1 + x + i\sigma_{1}p_{2})\right) - \frac{1}{\epsilon}\right\}$$

$$+Q + Q_{1}\epsilon$$

$$+Q + Q_{1}\epsilon$$

$$\frac{1}{2MT_{A1} + T_{A1}}\left\{(1 + x + i\sigma_{1}p_{2})^{2} + M(1+x)\right\}$$

$$-1$$

$$\left\{\left\{\left(\frac{i\sigma_{1}}{\epsilon} + \frac{1}{\epsilon}\right)(1 + x + i\sigma_{1}p_{2}) + Q_{1}\right\}\left\{(1 + x + i\sigma_{1}p_{2})^{2} + M(1+x)\right\} - MQ_{1}(1+x)\right\}$$

$$\epsilon \quad P$$

$$(32)$$

where R1 =  $\pi$ \_R4f, Q1 =  $\epsilon\pi$ \_Q2, x =  $\pi$ \_a22, i $\sigma$ 1 =  $\pi$ \_ $\sigma$ 2, P =  $\pi$ 2Pl, TA1 = T $\pi$ <u>A</u>4 Equation (32) is the required dispersion relation including the effect of Hall current, rotation and magnetic field on a layer of ferromagnetic fluid saturating in a porous medium under the influence of varying gravity field. In the absence of rotation and constant gravity field, this relation agrees with the dispersion relation derived by Aggarwal and Makhija (2012) for Ferromagnetic fluid, if solute concentration is removed from his study.

## 6 The Case of Stationary Convection

For the case of stationary convection, the marginal state will be characterized by  $\sigma_1 = 0$ , therefore the dispersion relation (32) reduces to

$$\frac{(1+x) Q1\epsilon^2(1+x)}{R1 = P \lambda x} + \frac{\lambda x \epsilon^2 P}{\lambda x} + \frac{(1+x)Q1\epsilon^2(1+x)}{L+x}$$

(33)

The dispersion relation (33) expresses the modified Rayleigh number  $R_1$  as a function of the rotation parameter ( $T_{A1}$ ), medium permeability (P), Hall current parameter (M), magnetic field parameter ( $Q_1$ ) and dimensional wave number x. In the absence of rotation ( $T_{A1} = 0$ ), the above Rayleigh number reduces to

$$\frac{(1+x)}{R1 = P} \frac{1}{\lambda x} \frac{(1+x)^2}{+ \lambda x} + \frac{Q_1(1+x)}{\lambda x} \frac{P^{+Q_1}}{1+x} \frac{P+Q_1}{+ Q_1}$$
(34)

which agree with the expression for  $R_1$  derived by Aggrawal and Makhija (2012) if the solute gradient  $S_1$  is vanishing.

In the above expression (34), if we remove Hall current parameter (M), the expression for Rayleigh number  $R_1$  will become identical with the expression for  $R_1$  derived by Sharma et al (71) in the absence of solute gradient.

In order to investigate the effects of rotation ( $T_{A1}$ ), Hall current (M) and magnetic field ( $Q_1$ ), we examine the behavior of  $\__d^{R1}$ ,  $^{dR1}$  and  $^{dR1}$  analytically.

$$\frac{dT_{A1} dM \quad dQ_{1}}{\sqrt{M} \epsilon Q_{1} + 1 + x + M}$$

$$= (1 + 2x) \qquad \underline{1T_{A \pm 1} x + M} \quad dT_{A} 1 \ \lambda x \epsilon$$

$$P \qquad + Q_{1}$$
(35)

This equation confirms that for stationary convection, rotation has a stabilizing effect if  $\lambda > 0$  and destabilizing effect for  $\lambda < 0$ .

$$\frac{dR_1}{dM} = \frac{(1+x)Q_1}{\lambda x \epsilon^2} \xrightarrow{P} + \overline{MT_{A_1}} + \epsilon Q_1 \quad \frac{A_1}{\sqrt{M}} - \frac{\epsilon}{P} \qquad \frac{\epsilon(1+x)}{2} \qquad T$$

$$P$$

(36)

This equation shows that the Hall current has stabilizing effect on the system if  $T_{A1} > P_{2}^{\epsilon_{2}} M$ and  $\lambda > 0$ . In the absence of rotation, Hall current has destabilizing effect on the system for  $\lambda > 0$  and stabilizing effect for  $\lambda < 0$ .

$$\frac{(1+2x)(1+x+M)\underline{\varepsilon}2(\underline{1}P2\underline{+x}) + \underline{2}QP\underline{1}\underline{\varepsilon}2 + \underline{2}\underline{\varepsilon}PMT\underline{A}1 - T\underline{A}1}{x\varepsilon}$$

$$= 2^{2}$$

$$dQ_{1} \qquad \underline{1+x+M}\lambda \quad P + Q_{1}$$

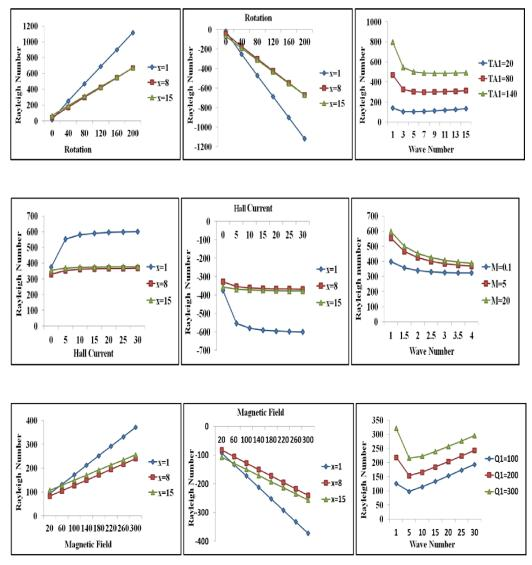
$$(37)$$

This shows that in the absence of rotation, magnetic field has stabilizing effect on the system for  $\lambda > 0$  and destabilizing effect for  $\lambda < 0$ , but if rotation is present on the system the stabilizing effect of magnetic field depends on the condition that  $T_{A1} < 4$ \_\_\_\_\_M $\epsilon_P 2^2$  and  $\lambda > 0$ . The dispersion relation (33) is analyzed numerically also. In Fig.2, R<sub>1</sub> is plotted against modified rotation parameter  $T_{A1}$  for M = 10, P = 0.13,  $\epsilon = 0.15$ , Q<sub>1</sub> = 10,  $\lambda > 0$  ( $\lambda = 2$ ), x = 1, 8, 15. In Fig.3, R<sub>1</sub> is plotted against modified rotation parameter  $T_{A1}$  for M = 10, P = 0.13,  $\epsilon = 0.15$ , Q<sub>1</sub> = 10,  $\lambda > 0$  ( $\lambda = 2$ ), x = 1, 8, 15. In Fig.3, R<sub>1</sub>

0.13,  $\varepsilon = 0.15$ ,  $Q_1 = 10$ ,  $\lambda < 0$  ( $\lambda = -2$ ), x = 1, 8, 15 and in Fig.4,  $R_1$  is plotted against wave number x for M = 10, P = 0.13,  $\varepsilon = 0.15$ ,  $Q_1 = 10$ ,  $\lambda = 2$ ,  $T_{A1} = 20$ , 80, 140. Fig.2 and Fig.4 shows the stabilizing effect of rotation for  $\lambda > 0$ , as Rayleigh number increases with the increase in modified rotation parameter while Figure 3 shows the destabilizing effect of rotation for  $\lambda <$ 0. In fig.5,  $R_1$  is plotted against Hall current parameter M for  $Q_1 = 10$ , P = 0.13,  $\varepsilon = 0.15$ ,  $\lambda =$ 2, x = 1, 8, 15. In fig.6,  $R_1$  is plotted against Hall current parameter for  $Q_1 = 10$ , P = 0.13,  $\varepsilon =$ 0.15,  $\lambda = -2$ , x = 1, 8, 15 and in fig.7,  $R_1$  is plotted against wave number x for P = 0.13,  $\varepsilon =$ 0.15,  $Q_1 = 10$ ,  $\lambda = 2$ ,  $T_{A1} = 100$ , M =

0.1,0.2,0.3. Fig.5 and 7 shows the stabilizing effect of Hall current as the Rayleigh number increases with the increase in Hall current parameter M for the case  $\lambda > 0$  while Fig.6 shows the destabilizing effect of Hall current for  $\lambda < 0$ . In fig.8 shows the variation of R<sub>1</sub> with

modified magnetic field parameter  $Q_1$  for  $T_{A1} = 10$ , P = 0.13,  $\varepsilon = 0.15$ ,  $\lambda = 2$ , x = 1, 8, 15. In Fig.9 shows the variation of  $R_1$  with modified magnetic field parameter  $Q_1$  for  $T_{A1} = 10$ , P = 0.13,  $\varepsilon = 0.15$ ,  $\lambda = -2$ , x = 1, 8, 15 and in fig.10,  $R_1$  is plotted against wave number for  $T_{A1} = 10$ ,  $\varepsilon = 0.15$ ,  $\lambda = 2$ ,  $Q_1 = 100$ , 200, 300. Fig.8 and Fig.10 shows the Rayleigh number increases with the increase in modified magnetic field parameter  $Q_1$  which confirms the stabilizing effect of magnetic field on the system for the case  $\lambda > 0$  while Fig.9 shows the destabilizing effect of Hall current for  $\lambda < 0$ .



# 7 Conclusions

We have concluded following results from the present study:

- 1- For stationary convection, when  $T_{A1} > P_{-}^{\epsilon^2} M$  and gravity increases upwards (i.e.  $\lambda > 0$ ), the Hall Current has stabilizing effect on the system. In the absence of rotation, Hall current has to stabilize the system for the case  $\lambda > 0$  and destabilizing effect for  $\lambda < 0$ .
- 2- When gravity increases upward (i.e  $\lambda > 0$ ), the rotation has stabilizing effect on the system whereas it has destabilizing effect for  $\lambda < 0$ .
- 3- For stationary convection, in the absence of rotation, magnetic field has stabilizing effect if  $\lambda > 0$ , while it has destabilizing effect when  $\lambda < 0$ , but in the presence of rotation, the stabilizing effect of magnetic field depends on the condition  $T_{A1} < 4$ \_\_\_\_\_\_ $M\epsilon_P 2^2$  and  $\lambda > 0$ .

4- Principle of exchange of stabilities in not satisfied for the problem. In the absence of

rotation and hall current, it is valid under the condition  $\lambda g_0 > \frac{0}{\rho_0 \alpha} \gamma_M \gamma_H$ .

## References

- Aggarwal A. K., Makhija S., "Hall effect on thermal stability of ferromagnetic fluid in the presence of suspended particles", International Journal of Applied Mechanics and Engineering, 2012, vol.17, No. 2, pp. 349-365.
- Aggarwal, A. K., Makhija, S.: Hall Effect on Thermal Stability of Ferromagnetic Fluid in Porous Medium in the presence of Horizontal Magnetic Field, Thermal Science, 2014, Vol. 18, Suppl. 2, pp. S503-S514.
- Aggarwal, A. K., Prakash, K., Effect of Suspended Particles and Rotation on Thermal Instability of Ferrofluids, Int. J. of Applied Mechanics and Engineering, 2009, Vol. 14, No.1, pp. 55-66.
- Chand, R. and Bala, A., International J. of Modern Engineering Research, 2013, Vol.3, pp.1019-1025.
- Chandrasekhar, S., Hydrodynamic and Hydromagnetic Stability, Dover publication, New York, 1981.
- Finlayson B. A., Convective instability of ferromagnetic fluids, Journal of Fluid Mechanics, 1970, Vol. 40, pp. 753-767.
- *Gupta, A. S., Hall Effects on Thermal Instability, Rev. Roum. Math. Pure Appl., 1967, Vol.12, pp. 665-677.*
- Gupta, U., Aggarwal, P., Thermal Instability of Compressible Walters' (Model B') Fluid in the Presence of Hall Currents and Suspended Particles, Thermal Science, 2011, Vol.15, No.2, pp.487-500.
- Gupta, U., et al., Thermal Convection of Dusty Compressible Rivlin-Ericksen Fluid with Hall Currents, Thermal Science, 2012, Vol.16, No.1, pp.177-191.
- Lalas D. P., Carmi S., "Thermoconvective stability of ferrofluids", Physics of Fluids, 1971, Vol. 14, pp. 436-437.
- Lapwood, E. R., Convection of a Fluid in a Porous Medium, Math. Proc. Cambridge Phil. Soc., 1948, Vol.44, No.4, pp.508-521.
- Raghavachar, M. R., Gothandaraman, V. S., Hydromagnetic Convection in a Rotating Fluid Layer in the Presence of Hall Current, Geophys. Astro. Fluid Dyn., 1988, Vol.45, No.3-4, pp. 199-211.
- Rosenwieg R. E., "Ferrohydrodynamics", Cambridge University Press, Cambridge, 1985.
- Sharma R. C., Sharma K. N., "Thermal instability of fluids through a porous medium in the presence of suspended particles, rotation and solute gradient", Journal of Mathematical and Physical Sciences, 1982, Vol. 16, pp. 167-181.
- Sharma, R. C., Gupta, U., Thermal Instability of Compressible Fluids with Hall Currents and Suspended Particles in Porous Medium, Int. Journal of Engg. Sci., 1993, Vol.31, No.7, pp. 1053-1060.
- Sharma, R. C., Sunil, Chand, S., Hall Effect on Thermal Instability of Rivlin-Ericksen Fluid, Indian J. Pure Appl .Math. 2000, Vol.31, No.1, pp.49-59.
- Shliomis M. I., "Magnetic fluids", Soviet Physics Uspekhi (English Translation), 1974, Vol. 17, pp. 153-169.
- Siddheswar, P. G., Rayleigh-Benard Convection in a Ferromagnetic Fluid with Second Sound, Japan Soc. Mag. Fluids, 1993, Vol.25, No.1, pp.32-36.
- Siddheswar, P. G., Convective Instability of a Ferromagnetic Fluids Bounded by Fluid Permeable Magnetic Boundaries, J. Magnetism and Magnetic Materials, 1995, Vol.49, No.12, pp.148-150.
- Sunil, Sharma, Y. D., et al., Thermosolutal Instability of Compressible Rivlin-Ericksen Fluid with Hall Currents, Int. J. Applied Mechanics and Engineering, 2005, Vol.10, No.2, pp.329343.
- Copyright © 2021, Scholarly Research Journal for Interdisciplinary Studies

- Sunil, Sharma, A. Shandil, R. C., Effect of Rotation on a Ferromagnetic Fluid Heated and Soluted from Below in the Presence of Dust Particles, Applied Mathematics and Computation, 2006, Vol.177, No.2, pp. 614-628.
- Sunil, Kumar, P., Sharma, D., Thermal Convection in Ferrofluid in a Porous Medium, Studia Geotechnica et Mechanica, 2007, Vol.29, No.3-4, pp. 143-157.
- Sunil, Sharma, A., et al., Effect of Magnetic Field Dependent Viscosity on Thermal Convection in a Ferromagnetic Fluid, Chemical Engineering Communications, 2008, Vol.195, No.5, pp. 571-583.
- Venkatasubramaniam, S., Kaloni, P. N., Effect of Rotation on the Thermoconvective Instability of a Horizontal Layer of Ferrofluids, Int. J. Engg. Sci., 1994, Vol.32, No.2, pp. 237-256.
- Wooding, R. A., Rayleigh Instability of a Thermal Boundary Layer in Flow Through a Porous Medium, J. Fluid Mech., 1960, Vol.9, No.2, pp. 183-192.