#### Hygeia:: journal for drugs and medicines

April 2013 - September 2013 **OPEN ACCESS** 

A half yearly scientific, international, open access journal for drugs and medicines Research article section: Medicinal Natural products Researcher ID: C-8458-2013, Article ID- Hygeia.J.D.Med/86/13





# Anti diabetic activity of Dolichos lablab (seeds) in Streptozotocin-Nicotinamide induced diabetic rats.

# Krishnaveni kante and Challa Srinivas Reddy

Vaagdevi college of Pharmacy, Ramnagar, Hanamkonda, Warangal-District. Andrapradesh, India.

Article history: Received: 12 November 2012, revised: 23 December 2012, accepted: 5February 2013, Available online: 3 April 2013

#### **Abstract**

Plan: The present study was designed to investigate the antidiabetic activity of methanolic extract of Dolichos lablab seeds. Preface: In traditional medicine plants are generally used for treatment of various acute and chronic disease and abnormalities in the body. Due to the present fast life of the human a drastic increase in chronic disease conditions mainly diabetes has been determined. The present study therefore justifies its use in the folklore remedies as an antidiabetic drug of natural origin.

**Methodology**: Antidiabetic activity was evaluated by Streptozocin-Nicotinamide induced diabetic model. The methanolic extract of the seeds of Dolichos lablab was given by Oral route at doses of 200mg/kg and 400mg/kg b.wt.

Outcome: Treated diabetic rats with MEDL dose dependely(P<0.001) reduced blood glucose levels, total cholesterol, triglycerides, SGPT, SGOT levels compared to untreated diabetic rats in STZ induced diabetic model. MEDL 400mg/kg b.wt was found to possess more promising antidiabetic activity compared to 200mg/kg b.wt

Key words: Dolichos lablab seeds, Streptozotocin, type 2 diabetes.

#### 1. Introduction:

Diabetes mellitus (DM) is a chronic disease and major endocrine disorder caused by inherited and/or acquired deficiency in the production of insulin by the pancreas, or by the ineffectiveness of the insulin produced. It is a growing health problem in most countries and its incidence is considered to be high(4%-5%) all over the world<sup>1</sup>. Chronic hyperglycemia causes complications linked to diabetes, such as heart disease, retinopathy, kidney disease and neuropathy. It is also a common cause of chronic morbidity and disability among the working population in the world. Several drugs, such as sulfonylureas, metformin and  $\alpha$ -glucosidase inhibitors are used presently to reduced the hyperglycemia. The increased blood glucose levels in diabetes produce superoxide anions, which generate hydroxyl radicals via Haber-Weiss reaction, resulting in peroxidation of membrane lipids and protein glycation, leads to oxidative damage to cell membranes.



These radicals further damage other important biomolecules including carbohydrates, proteins and DNA<sup>2</sup>. Streptozotocin selectively destroy  $\beta$ -cells of pancreas by generating excess ROS and carbonium ion (CH3) leading to DNA breaks by alkylating DNA bases. The N nitroso-N methyl urea portion of the molecule exhibits diabetogenic activity. Glucose may act as carrier for this cytotoxic group<sup>3</sup>. Plants have been commonly used to treat diabetes since ancient times and have served as a good source of medicine<sup>4</sup>. We have recently reviewed the Indian plants that may have an antidiabetic potential. The treatment of DM in clinical practice has been confined to use of oral hypoglycemic agents and insulin, the former being reported to be endowed with characteristic profiles of serious side effects<sup>5</sup>. *Dolichos lablab* (Leguminosae) is a traditional medicinal plant recognized to be effective in the treatment of DM<sup>6</sup>.

Lablab purpurea is a climbing or erect perennial herbaceous crop often grown as an annual. It grows upto 40 inches tall with long stems in climbing types extending as much as 25ft(6m) from the base of the plant. The leaves are trifoliate and the flowers are white in colour. The fruit is a flat, broad pod, with wavy margins 4-5 inches long. When immature, the pods and their nutritious seeds can be eaten. Dolichos lablab seed contain carbohydrates, sterols, alkaloid like trigonelline (which exhibits hypoglycemic activity), flavonoids like genestein, saponins, glycosides and proteins <sup>8,9</sup>.

The whole plant, roots, leaves, stem, flowers are extensively used in traditional system of medicine for various ailments like anticholesterolemic, antidote, carminative, hypoglycemic. The stem is used in the treatment of cholera, vomiting, diarrhea. The juice from the pods is used to treat inflamed ears and throats. The seeds are used as an anthelmintic, antispasmodic, astringent, digestive, febrifuge and stomachic<sup>10</sup>. Survey of current literature revealed that there is no scientific data documented for the effect of *Dolichos lablab* seeds in the treatment of type 2 diabetes mellitus. Therfore ,the present study was undertaken to investigation the antidiabetic activity of MEDL in diabetic rats<sup>11</sup>.

#### 2. Materials and Methods

- 2.1. Plant material: Dried seeds of Dolichos lablab were collected from local market and authentificated by an taxonomist, retired professor Dr.V.S.Raju, Department of Botany, Kakatiya University, Warangal. Dried seeds were powdered using mechanical grinder and stored in air tight container.
- 2.2. Preparation of methanolic extract of Dolichos lablab seeds (MEDL): Dried powdered seeds were extracted with methanol using soxhlet apparatus for 20-24 hrs. The extract was concentrated under vacuum and stored for further pharmacological studies.

#### 2.3. Priliminary phytochemical screening:

Freshly prepared crude extracts were qualitatively tested for the presence of chemical constituents. Phytochemical screening of the extracts was performed using the following reagents and chemicals:

Alkaloids with Dragondroff's reagent, flavonoids with the use of Mg and HCI: Tannins with ferric chloride and potassium dichromate solutions and saponins with ability to produce stable foam and steroids with Libermann-Buchard reagent. These were identified by characteristic colour changes using standard procedure<sup>12</sup>.

# 2.4. Drugs and chemicals:

Streptozotocin, Nicotinamide, Glibenclamide were procured from Sigma Aldrich Labs, GOD-POD Kits were procured from Renckon diagnostics, Total cholesterol and Triglyceride kits were procured from Excel diagnostics Pvt Ltd, Hyderabad.

#### 2.5. Experimental Animals:

Wistar rats of both sexes weighing 150-200gm were used for study (Mahaveer Enterprises, Hyderabad). All animals were maintained under standard laboratory conditions (temperature  $22\pm2^{0}$ C and humidity  $50\pm15\%$ ) with 12 hours day: 12 hours night cycle. The animals were fed with normal laboratory diet and allowed to drink water *ad libitum*. All protocols were performed in accordance with the Institutional Animal Ethical Committee (IAEC) as per the directions of the CPCSEA (Committee for the purpose of Control and Supervision of Experiments on Animals).

## 2.6. Acute toxicity studies:

Acute oral toxicity study was performed as per Organization for Economic Cooperation and Development (OECD) guidelines 423<sup>13</sup>. Administration of stepwise dose of extract MEDL (50 mg/kg-2000mg/kg b.wt), animals were observed individually atleast once during the first 30 minutes and periodically during the first 24 hours, with special attention given during the first 4 hours and daily thereafter, for total of 14 days. The dose 2000mg/kg was found to be safe and no toxicity was observed. One-fifth and one-tenth of upper limit dose were selected as the label for examination of antidiabetic activity.

## 2.7. Experimental Design for Hypoglycemic activity and Oral glucose Tolerance Test:

## The animals were divided into four groups (n=6)

*Group-1:* Rats served as normal-control-received 0.5% Carboxy methyl cellulose (CMC).

Group-II: Rats served as Standard-received Glibenclamide (10 mg/kg b.wt).

Group-III: Rats were administered methanolic extract of Dolichos lablab (200mg/kg b.wt) in 0.5% CMC as a fine suspension orally.

Group-IV: Rats were administered methanolic extract of Dolichos lablab (400mg/kg b.wt) in 0.5% CMC as a fine suspension orally.

All animals were fasted for 18 hr, before experimentation, but allowed free access to water. Blood samples were collected for the measurement of blood glucose level by puncture of retero-orbital plexus at 0hr, 2hr, 4hr and 6hr from control and test group animals after feeding the plant extract.

For oral glucose tolerance test the animals were loaded with glucose (2gm/kg) and the blood samples were collected on 0, 30, 60,120 minutes time interval. The blood glucose levels were determined by using GOD-POD method<sup>13</sup>. The anti diabetic activity was conducted as per IAEC approval number *IAEC/CPCSEA Approval number-* 2012/11/3110.

#### 2.8. Induction of diabetes.

Streptozotocin (STZ) was dissolved in citrate buffer (pH 4.5) and nicotinamide was dissolved in normal saline. NIDDM was induced in overnight fasted Wistar strain albino rats by a single intraperitoneal injection of 60 mg/kg streptozotocin, 15 min after the i.p. administration of 120 mg/kg of nicotinamide. Hyperglycemia was confirmed by the elevated glucose levels in plasma, determined at 72 h after administration. Rats with fasting blood sugar levels around 160 to 300 mg/dl were selected for the study<sup>14</sup>.

# 2.8.1. Experimental design for Antihyperglycemic Activity:

The animals were divided into five groups (n=6)

*Group-1:* Rats served as normal-control and received 0.5% Carboxy methyl cellulose(CMC).

Group-II: Diabetic rats served as diabetic-control and received 0.5% Carboxy methyl

cellulose (CMC)

Group-III: Diabetic rats served as Standard-received Glibenclamide (10 mg/kg b.wt).

Group-IV: Diabetic rats were administered methanolic extract of Dolichos lablab (200mg/kg b.wt) in

0.5% CMC as a fine suspension orally.

Group-V: Diabetic rats were administered methanolic extract of Dolichos lablab (400mg/kg b.wt) in

0.5% CMC as a fine suspension orally.

Blood samples were collected for the measurement of blood glucose level by puncture of retro-orbital plexis at 0hr, 2hr, 4hr and 6hr from control and test group animals after feeding the plant extract<sup>13</sup>.

### 2.9. Sub Acute Study:

All the test and standard drugs are administered for 14 days. Blood samples were collected by retroorbital puncture at 1<sup>st</sup>, 7<sup>th</sup>, 14<sup>th</sup> days at 0,1,2,4,6 and 8 hr and blood glucose levels were estimated by GOD-POD kit. On 14<sup>th</sup> day, plasma lipid profiles and liver enzyme levels were estimated by using biochemical kits.

# 3. Statistical Analysis:

The results are expressed as mean  $\pm$  SD. Comparison between the groups was made by analysis of variance (ANOVA), followed by Dunnet's test as per suitability.

#### 4. Results

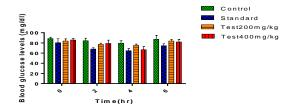
## Phytochemical screening

Phytochemical analyses of the crude extract revealed the presence of flavonoids, steroids, alkaloids, glycosides and saponins.

# Acute toxicity study:

From the acute studies no toxicity was found to dose of 2000mg/kg hence, 1/10th (200mg/kg b.wt) and 1/5th (400mg/kg b.wt) of this dose was selected for further study.

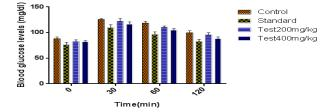
Figure .1: Hypoglycemic effect of methanolic extract of Dolichos lablab in normal rats.



Data represents mean  $\pm$  S.D.(n= 6). \*p<0.05.\*\*p<0.01 significant compared to control, analysed by one-way ANOVA followed by Dunnett's test. Parenthesis indicates % reduction in blood glucose levels.

Effect on Normal Rats: The effect of different doses of methanolic extract of Dolichos lablab on fasting blood sugar level was assessed in normal rats at various time intervals (Figure.1). It produced significant (P<0.01) maximum reduction in blood glucose level of 9.92±6.54% and 22.17±6.99% at dose of 200mg/kg and 400mg/kg and effect was dose dependent.

Figure 2: Effect of Methanolic extract of Dolichos lablab on glucose tolerance test in normal rats.



Data represents mean  $\pm$  S.D.(n= 6). \*p<0.05.\*\*p<0.01 significant compared to control, analysed by one-way ANOVA followed by Dunnett's test.


## Effect on Oral glucose Tolerance Test:

Administration of glucose load, there was a progressively increase in postprandial blood glucose level of all the rats which peaked at 60 min, the MEDL treated groups (200 and 400mg/kg) has shown significant reduction (P<0.01) in blood glucose levels (Figure.2).

Effect on Streptozotocin-Nicotinamide Induced Diabetic Rats:

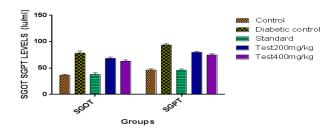
Figure.3 showed the antidiabetic activity of D.lablab in the  $14^{th}$  day study of different doses 200 and 400 mg/kg. Methanolic extract of D.lablab at the dose of 400 mg/kg produced significant (P<0.001) fall in blood glucose levels than 200 mg/kg. The percentage reduction for the doses 200 and 400 mg/kg was found to be  $10.16 \pm 1.96\%$  and  $25.11 \pm 1.18\%$ .

Figure.3: Anti diabetic effect of methanolic extract of Dolichos lablab in diabetic rats.



Data represents mean  $\pm$  S.D.(n= 6). \*p<0.05, \*\*p<0.01, \*\*\*P<0.001 significant compared to diabetic control, analysed by one-way ANOVA followed by Dunnett's test. Parenthesis indicates % reduction in blood glucose levels

Figure.4: Effect of methanolic extract of Dolichos lablab on liver enzyme (SGOT,SGPT)levels in diabetic rats.



Data represents mean  $\pm$  S.D.(n= 6). \*p<0.05, \*\*p<0.01, \*\*\*P<0.001 significant compared to diabetic control, analysed by one-way ANOVA followed by Dunnett's test. Parenthesis indicates % reduction in blood glucose levels.

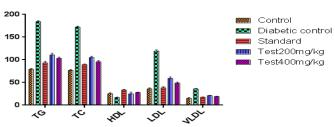


Figure.5: Effect of methanolic extract of Dolichos lablab on lipid profiles in diabetic rats.

Data represents mean  $\pm$  S.D.(n= 6). \*p<0.05, \*\*p<0.01, significant compared to diabetic control, analysed by one-way ANOVA followed by Dunnett's test.

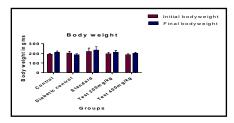
# Effect on SGPT, SGOT and Lipid profile:

Figure.4, 5 showed the effect of treated diabetic rats with methanolic extract of *D.lablab* significant reduction (p<0.05) in the levels of SGOT, SGPT, Triglycerides and Total cholesterol when compared to untreated diabetic control rats.

## Body weight:

Administration of MEDL to diabetic rats resulted in an increased in the body weight compared to untreated diabetic rats. Results suggested that *Dolichos lablab* treatment has possitive effect on maintaining body weight.

Figure.6: Effect of methanolic extract of Dolichos lablab on body weight in diabetic rats.



Data represents mean  $\pm$  S.D.(n= 6). \*p<0.05, \*\*p<0.01 , significant compared to diabetic control, analysed by one-way ANOVA followed by Dunnett's test.

#### 5. Discussion

Phytochemical analysis of the crude extract revealed the presence of flavonoids, steroids, alkaloids, glycosides and saponins. In acute toxicity study, methanolic extract of *Dolichos lablab* seeds did not show significant toxicity signs when observed for the parameters during the first four hours and followed by daily observations for 14 days and no mortality was also observed, the drug was found to be safe at the tested dose level of 2000mg/kg b.wt. Methanolic extract of *Dlochos lablab* reduced elevated blood glucose levels in Streptozotocin-Nicotinamide induced diabetic rats.

Administration of methanolic extract of *Dolichos lablab* seeds to diabetic rats(Grps-IV,V) significantly recovered the levels of blood glucose, serum lipid profiles and liver enzymes, resulted in an increased in body weight compared to untreated diabetic rats(Grp-II)

#### 6. Conclusion

The extracts exhibited significant antihyperglycemic activity in streptozotocin-induced diabetic rats. Further studies are necessary to elucidate in detail the mechanism based investigations has to be carried out. Methanolic extract also showed improvement in parameters like body weight, lipid profile and other biochemical parameters.

#### Acknowledgements

Authors are thankful to the A.I.C.T.E for providing stipend and to the management of Vaagdevi College of Pharmacy for providing all the facilities in performing this experiment.

# References

- 1. Tharkar S, Devarajan A,V iswanathan V.The socioeconomof diabetes from adeveloping country: A population based cost of illness study. *Diabetes Research and Clinical Practice* **2000**; 89(3):334-340.
- Lobo V, Patil A, Chandra N. Free radicals, antioxidants and functional foods: Impact on human health. Phar Review 2010; 4(8):118-126.
- 3. Verspohl EJ. Recommended testing in diabetic research. Planta Med 2002;68:581-590.
- Kumar BD, Mitra A, Manjunatha M. Invitro and invivo studies of antidiabetic Indian Medicinal Plants: a review. Journal Of Herbal Medicinal Toxicology 2009;3(2):9-14.
- 5. Tripathi AK, Bhoyar PK, Baheti JR, Biyani DM, Khalique M, Kothmire MS. Herbal antidiabetics: A review. *International Journal Research Pharma Science* **2011**;2(1):30-37.
- 6. Kyriacou A, Ahmed AB, Exenatide use in the management of type 2 diabetes mellitus. Pharmaceuticals 2010;3:2554-2567.
- 7. Nagarajan S, Jain HC, Aulakh GS. Indigenous Plants used in the control of diabetes. New Delhi: CSIR:586-590,1987.
- 8. Duke J A. Lablab purpureus. Handbook of legumes of world economic importance 102-106,1983.
- 9. Luck P E. Dolichos lablab available grazing crop. Queensland Agricultural Journal 1965;91:308-309.
- 10. Madhava chetty K, Tulasi Rao K. Flowering plants of chittoor district.1st edition: 324-325,2003.
- 11. Higgins TJ, Chandler PM, Zurawski G, Button SC, Spencer D. The Biosynthesis and primary structure of pea seed lectin. *Journal of Biol Chemistry* **1983**; 258(15): 9544-9549.
- 12. Khandewal KR. Practical Pharmacognosy. Nirali prakashan pune.14<sup>th</sup> edition :,**2000**;146-157.

- 13. OECD ,Guideline 423 Acute oral toxicity: Environmental Health and Safty Monograph series on Testing and Assessment No.24(2000).
- 14. Thirumalai S, Viviyan T, Elumalai EK, David E. Hypoglycemic effect of *Brassica juncea* seeds on streptozotocin induced diabetic rats. *Asian Pacific Journal Of Tropical Biomedicine* 2011;323-325.
- 15. Trinder P. Determination of blood glucose level using 4-amino phenazone as oxygen acceptor. *Journal of Clinical Pathology* 1969;22:246.
- 16. Nagappa AN, Thakurdesai PA, Venkat NR, Jiwan S. Antidiabetic activity of *Terminalia catappa* fruits. *Journal of Ethnopharmacology* **2003**;88:45-50.
- 17. Stanley P, Prince M, Menon VP. Hypoglycemic and other releted actions of *Tinospora cordifolia* roots in alloxan induced diabetic rats. *Journal Of Ethnopharmacology* **2000**; 70(1):9-11.

Krishnaveni kante and Challa Srinivas Reddy. Anti diabetic activity of Dolichos lablab (seeds) in Streptozotocin- Nicotinamide induced diabetic rats. *Hygeia.J.D.Med*. **2013**; 5(1): 32-40. Available from <a href="http://www.hygeiajournal.com/">http://www.hygeiajournal.com/</a> / Article ID- Hygeia.J.D.Med/86/13