Original Article



Quantitative and qualitative characteristics of hospital waste in the city of Behshahr-2016

Zabihollah Yousefi^{1*}, Mitra Avak Rostami²

Environmental Health

Management Journal

Engineering and

¹Professor, Department of Environmental Health, Health Faculty, Mazandaran University of Medical Sciences, Sari, Iran ²BSc in Environmental Health, Student Research Committee, Mazandaran University of Medical Sciences, Sari, Iran

Abstract

HE

MJ

Open Access Publish Free

Background: Recently, the rapid increase in quantity and type of waste has resulted to environmental pollution and health hazards which serve as a major challenge to humans. The level of this waste can be so high that dangerous chemicals and biological contaminants can be found in ordinary household waste. Major sources of waste in every city are mostly from care/health centers. Hence, this study aims to investigate the quantitative and qualitative waste taken from hospitals in the city.

Methods: In this cross-sectional study, four city hospitals were examined in the city. For this purpose, a questionnaire was designed for quantitative analysis method and weighing scales based on the Ministry of Health questionnaire. Data were analyzed using SPSS software and for statistical analyses, Excel and Graph Pad Prism 5 were used.

Results: According to findings, the total amount of hospital waste comprising infectious waste, sharp and pharmaceutical chemicals were related to Imam Khomeini hospital with values of 44 220 012 and 10 kg per day respectively, with 220 kg per day of general waste related to same hospital. Hence, the total weight of waste produced per capita, for infectious waste, general waste, chemical waste, and sharp - machinery were 2.35 ± 0.25 , 0.39 ± 0.075 , 1.25 ± 0.66 , 0.05 ± 0.028 and 0.021 ± 0.015 kg per day per bed respectively.

Conclusion: The data should be more focused on waste management and frequent orientation to hospitalized patients. This evaluation indicates the poor management of hospital wastes in view of collection, separation, infectious waste care, temporary storage station and on-time transmission and health disposal.

Keywords: Hospital, Medical, Infectious, Solid wastes, Characteristics, Behshahr, Iran

Citation: Yousefi Z, Avak Rostami M. Quantitative and qualitative characteristics of hospital waste in the city of Behshahr-2016. Environmental Health Engineering and Management Journal 2017; 4(1): 59–64. doi:10.15171/EHEM.2017.09

Article History: Received: 26 April 2016 Accepted: 3 June 2016 ePublished: 17 January 2017

*Correspondence to: Zabihollah Yousefi Email: zyousefi2004@gmail.com

Introduction

The rapid increase in quantity and type of waste has led to environmental pollution and health hazards which poses a major challenge to the human society (1-3). The level of this waste can be so high that dangerous chemicals and biological contaminants can be found in ordinary household waste. Major sources of waste in every city are mostly from care/health center (4). Medical waste (from health centers and hospitals), the types of residuals in hospitals, clinics, physicians' offices (for both humans and animals), elderly care centers and laboratories that use microorganisms as they are produced are responsible for. 75% to 90% of waste produced in hospitals (5). Regular waste, similar to household waste and municipal waste ranging from 10% to 25% of medical waste does not require special rules for collection, transportation and disposal according to the regulations of environmental protection agency. Special and hazardous waste consist of infectious waste, pathological, geotaxis, pharmaceutical, chemical and pharmaceutical which contain toxic substances, harmful, and wastes from cancer patients (6,7).

The remarkable thing about the waste of health care centers is that this waste should not be mixed with municipal waste, because the scattered chemical and biological materials containing dangerous pathogens can lead to health and environmental hazards. Classification and composition of waste in health centers requires special attention for collection and disposal, including a range of different materials ranging from conventional or quasidomestic waste, infectious, potentially infectious forms of the chemical and pharmaceutical. Various disposable tools and equipment such as sharp instruments contain contaminated blood products and laboratory cultures. According to the World Health Organization (WHO) rules, infectious waste includes waste that contains high levels of pathogens capable of causing diseases in susceptible hosts (6).

Infectious waste is defined in diverse ways and there are

^{© 2017} The Author(s). Published by Kerman University of Medical Sciences. This is an open-access article distributed under the terms of the Creative Commons Attribution License (http://creativecommons.org/licenses/by/4.0), which permits unrestricted use, distribution, and reproduction in any medium, provided the original work is properly cited.

different opinions about it. For instance, in a study carried out in Australia, all residual waste, sharp waste, vials containing droplets and visible blood stains were considered as infectious waste. While in Turkey, the study was on blood-saturated waste that was classified as infectious waste (8). Sharp waste, such as needles, syringes, broken glass and knives are wastes from minor surgeries (9,10). Since these components can cause injury and contain infectious pathogens such as hepatitis and AIDS on the human body, they need to be separated from other infectious waste during collection and disposal (11,12).

An important step in implementing a proper medical waste management is to create awareness on the quantity and quality in each city. In this regard, studies have been carried out in Iran and abroad on how medical waste management can be evaluated in teaching hospitals of Tabriz University of Medical Sciences, Tehran, Sistan and Baluchistan and Bandar Abbas (13-15) and hospitals abroad such as Bahrain, Mongolia, Turkey, Africa, Libya, Nigeria and Korea were noted (16,17).

Behshahr city in northern Iran with green nature has several environmental importance, especially in the field of ecotourism. The systematic management of medical waste in order to maintain a sustainable environment is of utmost importance. The aim of this study was to determine the quality and quantity of infectious waste quantities and management practices within and outside hospitals in Behshahr city.

Methods

This is a cross-sectional study conducted on four hospitals in the city. The duration of the study extended for about three months and all four hospitals were used as sample to search for waste as designed in the questionnaire. All hospitals in Behshar city selected as statistical population of this study was four (n=4). The questionnaire consists of two parts: the general information of hospital waste and the amount of production, which were tested for various parameters in each section. To determine the amount of waste produced, qualitative and quantitative analysis of waste was conducted three times a week under the supervision of health experts. Small amount of waste and infectious waste, general (domestic) and sharp waste weighing \pm 100 g were determined using a weighing balance. To simultaneously determine the amount of waste, wt% of plastic, paper and cardboard, textiles, glass, metals, food waste and infectious waste, etc in public wastes were analyzed. SPSS software, Excel and GraphPad Prism 5 were used for data analysis.

Results

Based on the findings of this study (Table 1), the highest amount of total hospital waste, infectious waste, sharp waste, pharmaceutical chemical wastes was related to Imam Khomeini hospital and the values were obtained as 442, 200, 12 and 10 kg/d respectively (Figure 1). Also, the maximum amount of general waste (220 kg/d) was related to the same hospital. The highest general waste produced by the Mehr hospital was obtained as 3.01 kg per bed-day (Figure 2). The results of this study demonstrated that the total hospital waste was 833 kg/d (304 tons per year). A percentage of 62% general waste, 33% infectious, 1% chemical and pharmaceutical and 4% sharp waste were obtained (Figure 3).

Based on the weight of waste, infectious, general, chemical and sharp wastes were determined as 2.35 ± 0.25 , 0.39 ± 0.075 , 1.25 ± 0.66 , 0.05 ± 0.028 and 0.021 ± 0.015 kg/d/bed respectively (Table 1). Highest weight of food waste was related to public hospitals (Figure 4).

In hospitals, medical wastes are kept in various temporary places to prevent where they are later disposed from the hospital. Elimination of general and infectious wastes occurs in all hospitals and they are collected by municipalities. Reservation time for wastes in hospitals is 72 hours in wet season and 48 hours in dry season. General wastes were collected by the municipality every night. In hospitals, some staff were trained in relation to methods of transportation and disposal of medical wastes. In this regard, managers at every single service, nurses were trained. Lectures on health education and training were often face to face.

The highest infectious, chemical and pharmaceutical wastes as kilogram per bed-day related to the Imam hospital are shown in Figures 5 and 6. The highest sharp wastes based on kilogram per bed-day related to the Omidy hos-

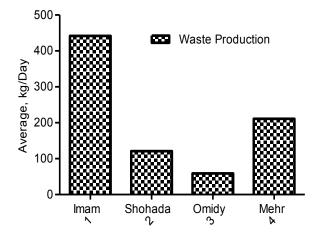


Figure 1. Waste production solid wastes in different hospitals of Behshar city

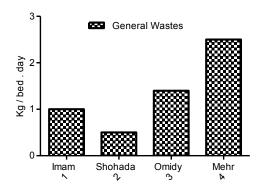


Figure 2. Average of hospital waste production per bed

ed.day
and kg/be
production
of wastes p
a in view c
pitals data
Ishahr hos
ults of Beh
stical resu
I. Stati
Table '

		Average hospital	tal wastes, kg/bed. day	ed. day			Average hosp	Average hospital wastes, kg/day	s/day		
	Chemical and pharmaceutical	Sharp wastes	Infectious wastes	General Wastes	Waste Production	Chemical and pharmaceutical	Sharp wastes	Infectious wastes	General Wastes	Waste Production	Beds
Number of Hospitals	4	4	4	4	4	4	4	4	4	4	4
Minimum	0/0040	0/0400	0060/0	0/2000	1/900	1/000	3/000	10/00	45/00	59/00	31/00
25% Percentile	0/0050	0/0425	0/1425	0/6250	1/925	1/000	4/000	12/50	51/25	74/50	35/25
Median	0/0190	0/0200	0/3000	1/200	2/250	1/000	8/500	31/50	125/0	166/0	59/00
75% Percentile	0/0375	0/08000	0/7500	2/225	2/883	7/750	11/50	160/8	210/0	384/3	182/5
Maximum	0/0400	0060/0	0006/0	2/500	3/010	10/00	12/00	200/0	220/0	442/0	220/0
Mean	0/0205	0/0575	0/3975	1/350	2/353	3/250	8/000	68/25	128/8	208/3	92/25
Std. Deviation	0/01731	0/02217	0/3493	0/8505	0/5109	4/500	3/916	88/91	84/50	167/9	86/65
Std. Error	0/008655	0/01109	0/1747	0/4252	0/2555	2/250	1/958	44/46	42/25	83/93	43/33
Lower 95% Cl of mean	-0/007046	0/02222	-0/1584	-0/003327	1/540	-3/911	1/769	-73/23	-5/703	-58/86	-45/63
Upper 95% Cl of mean	0/04805	0/09278	0/9534	2/703	3/165	10/41	14/23	209/7	263/2	475/4	230/1
Actual mean	0/0205	0/0575	0/3975	1/350	2/353	3/250	8/000	68/25	128/8	208/3	92/25
P value (two tailed)	0/0986	0/0139	0/1073	0/0503	0/0027	0/2444	0/0265	0/2223	0/0555	0/0892	0/1231
Significant (α =0.05)	No	Yes	No	No	Yes	No	Yes	No	No	No	No
Coefficient of variation	84/44%	38/56%	87/88%	63/00%	21/72%	138/46%	48/95%	130/28%	65/63%	80/61%	93/93%
Geometric mean	0/01400	0/05477	0/2922	1/150	2/312	1/778	7/085	36/21	105/7	160/6	69/19
Lower 95% CI of geo. mean	0/002471	0/03152	0/06544	0/3948	1/650	0/2848	2/663	4/684	31/68	41/35	18/18
Upper 95% CI of geo. mean	0/07932	0/09519	1/305	3/351	3/242	11/10	18/85	280/0	352/5	624/0	263/3
Sum	0/0820	0/2300	1/590	5/400	9/410	13/00	32/00	273/0	515/0	833/0	369/0

[DOI: 10.15171/EHEM.2017.09]

Downloaded from ehemj.com at 12:49 +0430 on Monday April 3rd 2017

pital are shown in Figure 7. As indicated in Figures 1, 8, 9, 10, 11 and 12, the Imam hospital in view of the number of beds and all types of wastes was rank first among these hospitals.

Discussion

Based on the findings of hospital wastes produced, different values were obtained not only in hospitals but also in other cities of Iran and other countries. This difference is primarily due to factors such as waste management, provision of hospital services, the number of active beds, cultural and economic status of the community etc.

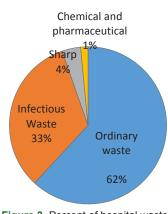


Figure 3. Percent of hospital waste.

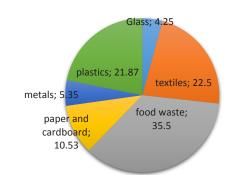
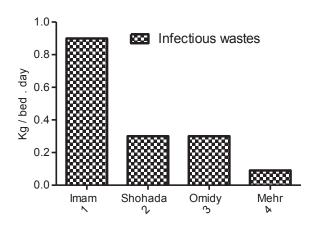


Figure 4. Physical composition of normal and infectious wastes.





The results of Taghipour et al showed that the average weight of the total waste produced in hospitals in Tabriz, dangerous infectious and domestic wastes based on the results of the corresponding list and observation were 3.48, 1.039, 2.439 kg/bed-day respectively. Also, the contribution of each infectious waste, sharp and normal was 29.44%, 0.45%, 70.11%, respectively (13). The results from

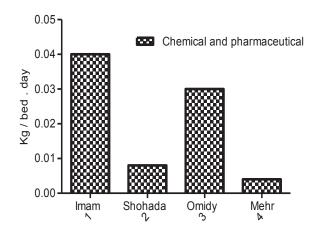


Figure 6. Average of hospital Chemical and pharmaceutical waste per bed.

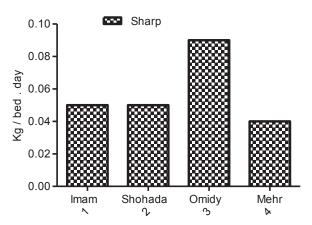


Figure 7. Average of hospital Sharp waste per bed.

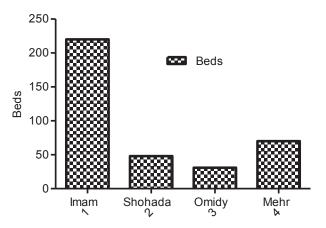


Figure 8. Number of beds in different hospitals of Behshar city

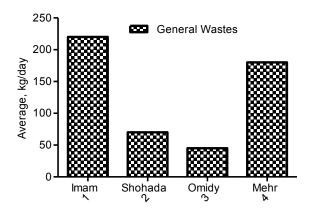


Figure 9. General solid wastes in different hospitals of Behshar city.

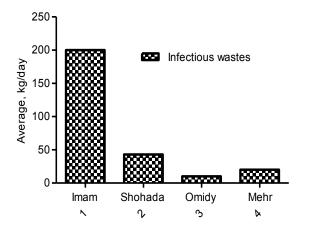


Figure 10. Infectious wastesl solid wastes in different hospitals of Behshar city.

the study of Dehghani et al at Tehran hospital waste per capita per bed were between 4.4-4.6 kg/d (18).

The study of Nemathaga et al in South Africa showed that among the total waste, ordinary waste had an average of 60.74%, medical waste was 30.32% while sharp waste was 8.94%. The average rate of medical waste production was obtained as 0.6 g/patient/d (19). In other study, the amount of infectious waste, general, sharp and pharmaceutical chemicals were 82.7%, 61.32%, 3.84% and 1.5% of all waste produced respectively (20).

The results of Habibzadeh et al on waste management from hospitals in Buchan, Mahabad and turpentine showed that 61% of hospital wastes are public waste, 23% are infectious waste while 16% are sharp waste (21).

A study of Binavapor in Bandar Abbas showed that the production of overnight domestic waste, potentially infectious, toxic chemical and pharmaceutical, and sharp wastes were 23526.92, 16177.08, 3817.42, 3168.49 kg/y respectively. The highest share in the production of waste, like household waste was obtained as 50.39% and potentially infectious waste was obtained as 34.65% (22).

In a study of Bahrami in 2008, combined sanitary-health waste of Kerman city were 59.3% of overnight domestic waste, 18.4% infectious, 16.3% sharp waste, 1.9% pharmaceutical and chemical and 4.1% pathological wastes

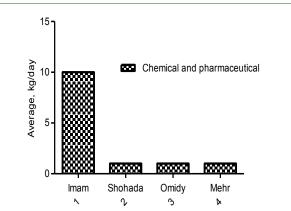


Figure 11. Chemical and Pharmaceutical solid wastes in hospitals of Behshar city.

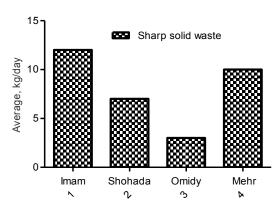


Figure 12. Sharp solid wastes in different hospitals of Behshar city.

respectively (23).

Study problems regarding hospital waste and lack of proper implementation of laws and principles, and the rules for proper implementation and management of hospital waste need to be revised. This can reduce the quantity and quality of waste in the country to a minimum. Environmental health education is needed for nurses on hospital waste management followed by strict monitoring for compliance (24). The main focus should be primarily on minimizing waste production, especially hospital waste (25). The study of waste in government hospitals is lower than those of in private hospitals. Hence, inter-sectoral cooperation, especially the Ministry of Health, Treatment and Medical Education, Department of Environment and municipalities is of great importance in solving the problems mentioned. On the other hand, one of the most important health and environmental problems is to reduce management costs of hospital waste and proper implementation of waste segregation program and supervising the proper disposal and sanitation is also necessary.

Conclusion

The results of this study showed that the total hospital waste was 833 kg/d, 61.82% of general waste, 32.7% infectious waste, 1.5% chemical and pharmaceutical waste

and 32% as sharp waste. This evaluation indicated the poor management of hospital wastes in view of collection, separation, infectious waste care, temporary storage station and on-time transmission and health disposal. A proper program for solid waste management requires having a good arrangement of waste bins with different colors and an appropriate site selection in the hospital for different types of wastes. Moreover, hospital solid wastes transmission system by private contractors and special landfill sites with future health care should be checked by the authorities.

Acknowledgements

The authors are indebted to the Sari Public Health School and Vice Chancellor for Research and Technology in Mazandaran University of Medical Sciences who provided financial support for this project, and also all health experts in the hospital of Behshahr city for their cooperation. It should be noted that this article was extracted from BS research project of M. A. Rostami in Mazandaran University of Medical Sciences.

Ethical issues

There were no ethical issues for writing of this article.

Competing interests

We affirm that this article is the original work of the authors and have no conflict of interest to declare.

Authors' contributions

All authors were involved in all stages of the article. On behalf of the co-authors, the corresponding author bears full responsibility for this submission.

References

- 1. Tchobanoglous G, Thisan H, Vigil S. Integrated Solid Waste Management. 1st ed. New. York: McGraw Hill; 1993.
- LaGrega MD, Buckingham PL, Evans JC. Hazardous Waste Management. 2nd ed. New York: McGraw Hill; 2001.
- Birpinar ME, Bilgili MS, Erdoğan T. Medical waste management in Turkey: a case study of Istanbul. Waste Manag 2009; 29(1): 445-8.
- Verma LK, Mani S, Sinha N, Rana S. Biomedical waste management in nursing homes and smaller hospitals in Delhi. Waste Manag 2008; 28(12): 2723-34.
- 5. Bagchi A. Design of Landfills and Integrated Solid Waste Management. 3rd ed. USA: John Wiley & Sons; 2004.
- 6. Pruss A, Giroult E, Rushbrook P. Safe management of waste from health-care activities. 2nd ed. Geneva: WHO; 1999.
- Diaz LF, Eggerth LL, Enkhtsetseg Sh, Savage GM. Characteristics of healthcare wastes. Waste Manag 2008; 28(7): 1219-26.
- Kizlary E, Iosifidis N, Voudrias E, Panagiotakopoulos D. Composition and production rate of dental solid waste in Xanthi Greece. Waste Manag 2005; 25(6): 582-91.
- 9. Halbowachs H. Solid Waste Disposal in District Health

Facilities Agency for Technical Cooperation. Germany: World Health Forum Switzerland; 1994.

- 10. Tissat F, Fabres B. Health care waste Solid waste. Regional center for environmental health activities (CEHA); 1998.
- Johannessen LM, Dijkman M, Bartone C, Hanrahan D, Gabriela Boyer M, Chandra C. Health Care Waste Management Guidance Note. Washington, DC: World Bank; 2000.
- Shinee E, Gombojav E, Nishimura A, Hamajima N, Ito K. Healthcare waste management in the capital city of Mongolia. Waste Manag 2008; 28(2): 435-41.
- Taghipour H, Mosaferi M. Characterization of medical waste from hospitals in Tabriz, Iran. Sci Total Environ 2009; 407(5): 1527-35.
- Koolivand A, Mahvi AH, Azizi K, Binavapour M, Alipour V. Quality analysis and management of healthcare Waste-Products. Hormozgan Medical Journal 2010; 14 (1): 72-9. [In Persian].
- Bazrafshan E, Kord Mostafapoor F. Survey of quantity and quality of hospital wastes in Sistan and Balouchestan province. Journal of Zahedan University of Medical Sciences (Tabib-e-shargh) 2010; 12(1): 26-32. [In Persian].
- Mohamed LF, Ebrahim SA, Al-Thukair AA. Hazardous healthcare waste management in the Kingdom of Bahrain. Waste Manag 2009; 29(8): 2404-9.
- Jang YC, Lee C, Yoon OS, Kim H. Medical waste management in Korea. J Environ Manage 2006; 80(2): 107-15.
- Dehghani MH, Azam K, Changani F, Dehghanifard E. Quantity and quality of medical wastes in hospitals of Tehran University Medical Sciences. Hakim 2008; 11(1): 40-7. [In Persian].
- Nemathaga F, Maringa S, Chimuka L. Hospital solid waste management practices in Limpopo Province, South Africa: A case study of two hospitals. Waste Manag 2008; 28(7): 1236-45.
- Coker A, Sangodoyin A, Sridhar M, Booth C, Olomolaiye P, Hammond F. Medical waste management in Ibadan, Nigeria: Obstacles and prospects. Waste Manag 2009; 29(2): 804-11.
- 21. Habibzadeh S, Adib Hesami M, Mahmoudfar Y. Hospital waste management in Bukan, Mahabad, Saghez and Miandoab hospitals in 2005. Sci Res J 2007; 9(26): 52-67. [In Persian].
- 22. Binavapor M. Investigation on healthcare wastes quantity & quality analysis and related management in Bandar Abbas -2008.
- Bahrami H. Investigation on health care wastes and Possibility of related management in Kerman [MS Thesis]. Kerman: Kerman University of Medical Sciences; 2008; p. 132-152. [In Persian].
- 24. Jaafari J, Dehghani MH, Hoseini M, Safari GH. Investigation of hospital solid waste management in Iran. World Review of Science, Technology and Sustainable Development 2015; 12(2): 111-25.
- 25. Farzadkia M, Emamjomeh MM, Golbaz S, Sajadi HS. An investigation on hospital solid waste management in Iran. Global NEST Journal 2015; 17(4): 771-83.