REVIEW ARTICLE

www.ijapc.com

e-ISSN 2350-0204

Review on Kasturi: A JantavaDravya (Animal Product)

Kumar Sanjeev^{1*}, Ram Bhuwal² and Dwivedi Kamal Nayan³

^{1,2,3}Department of Dravyaguna, I.M.S, B.H.U, Varanasi, India

Abstract

The name of Musk is known to the entire mankind but today, only a few persons have the privilege to smell its odor. There is a perfume so famous that everyone on earth knows its name but it is so rare that only very few living human beings can boast at having ever smelled it. All kind of deer do not have "The Musk" The musk found in which deer, that is Known as Kasturimrig (Sanskrit), Hiranmuski (Unani). The Musk comes from a small deer that has two fangs; he uses to scratch forest lichens on which it feeds. Musk has been a key constituent in many perfumes since its discovery, being held to give a perfume long-lasting power as a fixative. Practitioners of Indigenous Systems of Medicine claim to obtain beneficial results with musk in various disorders viz. Visha (Toxicity), Chardi (Vomiting), Daurgandhya (fetid smell), Kilas (leucoderma).

Keywords

Musk, Kasturi, Ayurveda, MoschusMoschiferous



Received21/08/15 Accepted31/10/15Published10/11/15

INTRODUCTION

Musk is the dried secretion from the prepucial follicles of male musk deer. Practitioners of Indigenous Systems of Medicine claim to obtain beneficial results with musk in various ailments.

This is an anti-inflammatory agent like hydrocortisone. Attempts have been made to substitute its effectiveness in reducing the mortality and the bleeding tendencies¹. Karady et al. showed that extracts prepared from different animal organs such as rat, guinea-pig liver, lung, spleen from human urine inhibited the action of histamine on smooth muscle preparations². Kovacs and Melville reported that extracts of normal human urine exerted a wide range of activity in antagonizing in vitro effects of histamine, 5-hydroxytryptamine and the reaction^{3,4}. Schultz-Dale Bhide*et* al.observed that extracts of frog antagonized in vitro effects of histamine on guinea-pig ileum, capillary permeability and the Schultz-Dale reaction⁵. On the basis of these observations it was decided to investigate whether or not this histamine antagonist is also present in musk, which is a prepucial secretion. The name, originated from Sanskrit 'muská' meaning "testicle," has come to encompass a wide variety of substances with somewhat similar odors although many of them are quite different in their chemical structures. They include glandular secretions from animals other than the musk deer, numerous plants emitting similar fragrances, and artificial substances with similar odors⁶.

The general pharmacological properties of musk were studied for hundreds years. From the first report regarding the male sex hormonal modification in 1936^{7,8}, there are numerous pharmacological actions listed in the literatures, such as, cardiovascular stimulation^{9,10}, anti-inflammatory action^{11,12}, inhibition of leukocyte migration¹² and the platelet aggregation induced by collagen but not ADP and AA in rats¹³ and the effect¹⁴. b-adrenergic potentiation of of CCl4-induced protection acute hepatitis¹⁵...

Chemistry

The fresh musk secretion is a dark brown viscous semi solid that turns to brownish-yellow or purple-red granules when dried. The term musk is used to describe other materials with a similar odor, although these preparations may be of synthetic or herbal origin. Musk may have Spasmolytic, CNS-depressant, and antibacterial activity¹⁶.

When distilled, musk yields the principle, muscone, musone(0.3% to 0.2%), and Muscone 3normuscone. or methylcyclopentadecanone, is the key flavor component of musk. Two androstane alkaloids were isolated from the musk of M. moschiferus, and the structure revealed by 2-dimensional nuclear magnetic resonance analysis. The structure were 3-alpha- ureidoandrost-4-en-17-one and 3-alpha- ureidoandrost-4-en-17 Beta-ol. Other compounds present in musk include steroids, paraffins, triglyceride, waxes, mucopyridine, and other nitrogenous substances, and fatty acids^{17,18,19},

Artificial compounds

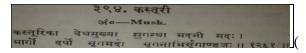
Nearly all musk fragrance used in perfumery today is synthetic, sometimes called "white musk". They can be divided into three major classes: aromatic nitro musks, polycyclic musk compounds, and macrocyclic musk compounds. The first two groups have broad in the industry ranging uses from cosmetics to detergents. However, the detection of the first two chemical groups in human and environmental samples as well as their carcinogenic properties initiated a public debate on the use of these compounds and a ban or reduction of their use in many regions of the world. Macrocyclic musk compounds are expected to replace them since these compounds appear to be safer²⁰.

Kasturi in Ayurveda

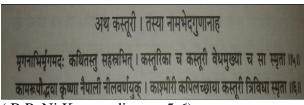
In SushrutaSamhita name of Kasturi-mriga is 'Karal'. Dalhana told that Karal-Musk deer having teeth projected downwards and found in Himalaya region etc. Musk is the dried secretion from the perpetual follicles of Musk Deer (Moschusmoschiferus L.). The animal is found in India, Tibet, Nepal, China and Russia etc. at an altitude of 3000-4000 meters. Musk is found in a small sac situated at a short distance behind navel and just in front of perpetual orifice. For collection of Musk the pod is completely removed after killing the animal. The quantity available in each pod varies from 8 to 60 gm. Fresh Musk is usually moist which can be dried in open sunlight.

Synonyms -

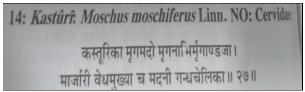
Kasturika, Vedamukhya, Sugandha, Madini, Mada, Marga, Darpa, Mrigmada, Mrignabhi, Mrigandaja, Sahasrabhida, Gandhachelika^{21,22,23}, Gandhavedi& Svetamrigandaja²⁴ etc.



K. Ni Aushadhivarga 1291)



(B.P. Ni Karpuradivarga 5-6)



(D. Ni Chandandivarga 27)

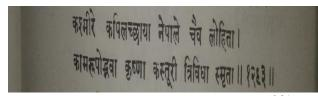
Types: According to there Habitat

Bhavaprakash, Kaidev, Raj Nighantu described three varieties of Kasturi^{21,22}

Kamrupa- Krishna (black color)

Naipali- Lohita (red color)

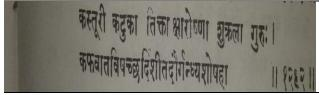
Kashmiri- Kapilvarna (Redish brown color)



1/4(

K. Ni Aushadhivarga 1293)

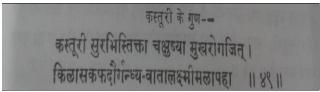
Pharmacological action



(K. Ni Aushadhivarga 1292)

Kasturi has Katu, Tikta; Rasa, Ushna; Virya, Guru; Guna, alkaline in nature and KaphavataShamak. It is useful in the treatment of Visha (Toxicity), Chardi (Vomiting),

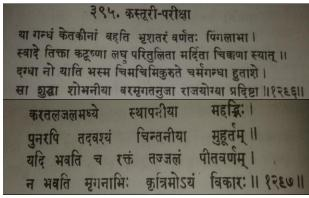
Daurgandhya (Fetid smell), Sosha (Malnutrition).



(R. Ni Chandanadivarga 49)

Kasturi mitigates Chardi (Vomitting), Raktapitta (Bleeding disorders), KaphaKilasa (Skin disease), Dauryagandha (Fowl smell) etc²⁵.

Test of Kasturi



(K. Ni Aushadhivarga 1296-1297)

- Then a small quantity of the musk placed in fire, it melts with bubble, that means it is pure. It will not melt but will burn and become hard like steel, if impure.
- Its fragrance just like ketaki pushpa²⁶/ Kevda if it is pure musk.
- If a thread placed on asfoetida has the smell of asfoetida after placing in musk, it is not a pure one.

Pure Kasturi-

Kasturi smell like kevda extract, Brown in colour, Tikta and Katu in Rasa, Ushna in Virya, Guru in Guna. After trituration it becomes smooth, The Musk placed in fire than it is not burned, smell like leather²².

Future prospects

The musk deer lives in Nepal, India, Pakistan, China, Korea, Sibe ria and Mongolia. To obtain their musk, the deer is killed and its gland, also called "musk pod", is removed. It is dried either in the sun, on a hot stone, or by immersion in hot oil. Upon drying, the reddish-brown paste turns into black granular material called "musk grain", which is used for alcoholic solutions. The aroma of the tincture becomes more intense during storage and gives a pleasant odor only after it is considerably diluted. No other natural substance has such a complex aroma associated with so many contradictory descriptions; however, it is usually described abstractly as animalic. earthv and woody²⁷ or something akin to the odor of baby's skin²⁷. Good deer musk is of a dark purplish color, dry, smooth and unctuous to the touch, and bitter in taste. The grain of

musk will distinctly scent millions of cubic feet of air without any appreciable loss of weight, and its scent is not only more penetrating but more persistent than that of any other known substance. In addition to its odoriferous principle, contains ammonia, cholesterol, fatty matter, a bitter resinous substance, and other animal principles. The best quality is Tonkin musk from Vietnam, followed by Assam and Nepal musk, while Carbadine musk from Russian and Chinese Himalayan regions are considered inferior²⁸. No specific purification process for Kasturi is found in Ayurveda treatise which may indicate that Kasturi does not require to undergo specific purification process and can be directly used medicine. However if Kasturi is contaminated with dust or other foreign particles it is advisable to filter them out. Chief market of kasturi is Tatasinalu town which is situated near the border of Tibbet. It is also found in Unana much available musk in the market, imported from Mangolia (north), andeast Siberia – it is known as Carbardine musk, but it has intensive acrid smell, these not to be used²⁹.

Specific Formulations of Kasturi in Ayurvedic Drugs: [Table 1]

Table 1

S.No	Name	Name of the Diseases	Reference
1	KasturiBhairava Rasa	Prameha, Chronic Fever, Micturation, Stone (calculus	BhaisajyaRatnavali
2	KasturiBhairava Rasa (madhyama)	Enteric Fever Tuberculosis, Sannipatajwara	Rasa saraSangraha
3	KasturiBhairava Rasa	Sannipatajwara	Rasa saraSangraha
4	KasturiBhusana Rasa	Vatasleshmajwara, Dyspepsia, Swas, Kasa.	BhaisajyaRatnavali
5	KasturiModaka	Excess urination treatment, Prameha, Somaroga, Micturation etc.	Rasa saraSangraha
6	Kanchanabhra Rasa	Tuberculosis, Premeha, Aphrodisiac,	Rasa saraSangraha
7	Chandrodaya Rasa	Aphrodisiac, Rasayana, Antitoxic, Baldness, Valitpalit	Rasa saraSangraha
8	MahanarayanaTaila	Vatvyadhichikitsa, Jara, Khalita, Palita, Good for vision, Vaginal diseases, Vrishya	BhavaprakashSamhita
9	BasantKushumakar Rasa	Prameha, Brain tonic, Aphrodisiac, Kshaya, Swasa, Kasa, Rasayana	Rasa saraSangraha
10	BrahmiVati	Fever Treatment, weakness, Prasutijwara,	BhaisajyaRatnavali
11	Dashamularishta	Aphrodisiac, Colitis, Swasa, Kasa, Tuberculosis, Vata Diseases	BhaisajyaRatnavali
12	GandharajaTailam	Vataroga, Prameha, Agnimandya, Impotancy	BhaisajyaRatnavali

REFERENCES

- **1.** Mishra, r.k., arora, r.b. and seth, s.d.s.: j. pharm. pharmacol. 14, 830 (1962.
- **2.** karady,s ., kovacs,b .a., kovacs,j ., szerdahelyaindvajda,p .: arch. int. pharmacodyn. 88, 253 (1951).
- **3.** kovacs, b.a. and melville, k.i.: canad. j. biochem. 40, 147 (1962).
- **4.** kovacs, b.a. and melville, k.i.: fed. proc. 22, 424 (1963).
- 5. bhide, n.k., jayasunders, .andperiyaswamys,. : unpublished work(1972)
- **6.** Groom, Nigel (1997). New Perfume Handbook. Springer. pp. 219-220. ISBN 0751404039.
- **7.** Sano, T. 1936. Uber die maennlichscxualhormonartigeWirkung des Moschus. YakugakuZasshi 56: 913-914.
- **8.** Sano, T. 1937. Uber die maennlichsexualhormonartigeSubstanz des Moschus. YakugakuZasshi 57: 851-852.
- **9.** Kimura, M., Osada, E. and Waki I., 1968a. Fundamental research for the pharmacological activity of oriental drugs. VII. On the combined actions of several crude drugs included in "Rokushingan" on the function of heart. YakugakuZasshi 88: 125-129.

- **10.** Mukhopadhyay, A., Seth, S. D. S. and Bagchi, N. 1973. Cardiac and CNS actions of musk. Indian J. Pharm. 36: 169-170.
- **11.** Mishra, R., K., Arora, R. B., Seth, S., 1962. Antiinflammatory activity of musk. J. Pharm. Pharmaco. 14: 830-831.
- **12.** Kimura, M., Waki, I. and Ishida, M. 1978. Fundamental research for the pharmacological activity of oriental drugs. XI. Combined effects of animalorigin drugs on the inhibition of leukocyte migration and their effective components. YakugakuZasshi 98: 442-447.
- **13.** Kubo, M., Matsuda, H. and Arichi, S. 1984. Pharmacological study on animal crude drugs (I) On Bufonisvenenum, Bezoar bovis and Moschus. ShouyakugakuZasshi 38: 59qM.
- **14.** Kimura, M. and Waki, I. 1966. Potentiation of b-adrenergic receptor to musk. Jpn. J. Pharmacol. 16: 129-130.
- **15.** Lee, K. K. H., Kwong, W. H., Chau, F. T., Yew, D. T. and Chan, W. Y. 2002. PienTze Huang protects the liver against carbon tetrachloride-induced damage. Pharmacol. Toxicol. 91: 185-192.
- **16.** Leung AY.Encyclopedia of common Natural ingredients used in food, Drugs, and Cosmetics. New York, NY: Wiley; 1980.

- **17.** Fujimoto S, Yoshikawa, itoh M, Kitaharai T. Synthesis of (R)-and (S)-muscone. BiotechnolBiochem, 2002: 66; 1389-1392.
- **18.** Evans WC. Trease and Evans' Pharmacognosy. 13th ed. Oxford, England: The Alden Press; 1989.
- **19.** Oh JP. SR. Lee Chang SY. ShinDH, AhnKS, min BS. Lee HK. Androstane alkaloids from musk of Moschusmoschiferus. Chem Pharm Bull. 2002;50:663-664.
- **20.** Rimkus, Gerhard G. (Ed.); Cornelia Sommer (2004). "The Role of Musk and Musk Compounds in the Fragrance Industry". *Synthetic Musk Fragrances in the Environment (Handbook of Environmental Chemistry)*. Springer. ISBN 3-540-43706-1.
- **21.** Kaiyadeva, KaiyadevaNighantu, Edited by P.V.Sharma and Guruprasad Sharma, Aushadhivarga, ChaukambhaOrientatia, Varanasi, 1st Edition, 1979, pp.239-240.
- **22.** Late. Dr G.S. Pandey, Chunekar KC, Bhavmishra, BhavaprakashNighantu, , 6th edition, Chaukhambha Bharat Academy, Varanasi.1982 pg.270-271.
- 23. Sharma PV, PriyaNighantu, Kasturyadiyarga,

Chaukambha Surabharati Prakashana,

Varanasi,2004, pp. 143.

- **24.** GolipenchalaPrashad, Edited by Vaidya P.S Shastri, SadarshNighantu, KatuDravyaSkandh,Chaukhamba Sanskrit Series Office, Varanasi, 1st Edition, 2009, pp. 98.
- **25.** IndradevTripathi, Raj Nighantu, AcharyaVishwanathDurvedi,

GuduchyadiVarga, Pub. Krishna Das Academy Varanasi 1982,.

- **26.** Dr. amrit Pal Singh, DhanwantariNighantu, ChandanadiVarga, Puna, 1925. pp.95-96.
- 27. Rimkus, Gerhard G. (Ed.); Cornelia Sommer (2004). "The Role of Musk and Musk Compounds in the Fragrance Industry". Synthetic Musk Fragrances in the Environment (Handbook of Environmental Chemistry). Springer. ISBN 3-540-43706-1.
- 28. Rowe, David J. (Ed.); Philip Kraft (2004). "Chapter 7. Aroma Chemicals IV: Musks". *Chemistry and Technology of Flavours and Fragrances*. Blackwell. ISBN 0-8493-2372-X.
- **29.** R.N. Chaupra, I.D. India. Page 424-5.