

## CODEN (USA): IAJPBB

ISSN: 2349-7750

## INDO AMERICAN JOURNAL OF

# PHARMACEUTICAL SCIENCES

http://doi.org/10.5281/zenodo.804315

Available online at: <u>http://www.iajps.com</u>

**Review Article** 

## A REVIEW ON THE PHARMACOLOGICAL PROFILE OF TEPHROSIA CALOPHYLLA

G. Sindhu, T. Usha Kiran Reddy, R. Chandini, A. Veera Swamy, P. Rajeswari, N. Sumiya, G. Keerthi, C. Girish<sup>\*</sup>

S.V.U.College of Pharmaceutical Sciences, Sri Venkateshwara University, Tirupati - 517502. A.P,

India.

## Abstract:

Tephrosia calophylla is commonly known as Adavivempali and dumpavempali. This plant is usually grows in the form of shrubs. It is widely distributed in tropical, subtropical and arid regions of the world and it is specifically found in Andhra Pradesh. The different parts of the plant like leaves, seeds and root of this plant have been used in Ayurvedic medicine. The plant has been used in treatment of different disorders and it is having the various activities like hepatoprotective, antidiabetic, antioxidant, antibacterial, antifungal, antidiuretic, and hypolipidemic properties with a wide range of safety. It has various active compounds. The pharmacologically active compounds that have been identified are Calophione -A, B and C, Tephcalostan, Tephcalostan A, Tephcalostan C and Betulinic acid. The present objective of the study is to discuss about the various chemical constituents and their pharmacological activities of the plant against numerous disorders. **Key words:** Tephrosia calophylla, Betulinic acid, Tephcalostan A and Adavivempali.

**Corresponding Author:** 

## Dr. C. Girish,

Assistant Professor, S.V.U.College of Pharmaceutical sciences, Sri Venkateshwara University, Tirupati - 517502. A.P, India. Ph No: 9290534422 E.Mail: cgirish.svu@gmail.com



Please cite this article in press as C. Girish et al, A Review on the Pharmacological Profile of Tephrosia Calophylla, Indo Am. J. P. Sci, 2017; 4(05).

## IAJPS 2017, 4 (05), 1361-1365

#### **INTRODUCTION:**

*Tephrosia calophylla Pers* belongs to family Fabaceae. About 400 species [1] are there in the genus of *Tephrosia* in which 37 species of *Tephrosia* were found in India [2] and specifically 13 species are found in Andhra Pradesh [3-9]. These are widely distributed in tropical, subtropical and arid regions of the world [10]. It is commonly known as Adavivempali, dumpavempali, gaddavempali, kommuvempali in Telugu. This plant is a perennial shrub, and is mainly available in the localities of hill slopes, rarely in shady locations.

This plant is usually available in the form of shrubs. The roots are rhizomatous or tuberous and the leaves are simple, coriaceous, oblanceolate, entire, mucronate, parallel. Petiole is winged, articulate at apex just below the lamina. Flowers are light pink in terminal racemes. Pods are compressed, mucronate and glabrous when mature [11].

#### **Taxonomic classification:**

| Kingdom :  | Plantae      |
|------------|--------------|
| Division : | Magnoliphyta |
| Class :    | Dicotyledons |
| Subclass : | Polypetaceae |
| Order :    | Rosales      |
| Family :   | Fabaceae     |
| Genus :    | Tephrosia    |
| Species :  | calophylla.  |



Fig 1: Whole plant of Tephrosia calophylla



Fig 2: Leaves of *Tehrosia calophylla* 

#### **CHEMICAL CONSTITUENTS:**

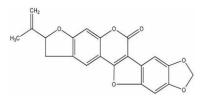
The genus Tephrosia usually contains a wide variety of flavonoids and isoflavonoids. Investigation on Tephrosia calophylla revealed that the isolation of 23 different compounds of which 18 were known and 5 are new. Tephrosia calophylla contains flavonoids like (2S)-5hydroxy-7, 4 -di-O- (y,y-dimethylallyl) flavonone and 6-hydroxy-E-3-(2,5-dimethoxy benzylidine)2',5'-dimethoxy flavonone [12]. Tephcalostan is a new coumestan devivative isolated from the whole plant of Tephrosia calophylla along with two known flavonoids, 7-Omethyl glabranin and kaempferol 3-O-B-Dglucopyranoside [13].

Calophione -A (a benzyl derivative), 1-(6'-Hydroxy-1',3'-benzodioxol-5'-yl )-2-(6-hydroxy-2-isopropenyl-2,3-dihydro-benzofuran-5-yl)-

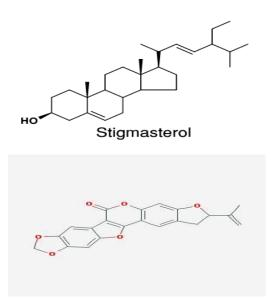
ethane-1,2 dione and Tephcalostan -B, C, and D are three coumestan derivatives which were isolated from the roots of *Tephrosia calophylla* [14].

Betulinic acid is a chemical compound which has been isolated from the whole plant of *Tephrosia calophylla* [15]. Betulinic acid having anticancer and anti-HIV activity and it is therapeutically effective against cancerous and HIV-infected cells.

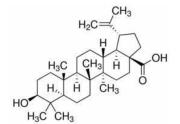
## Structures of some important chemical constituents:



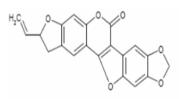
Tephcalostan



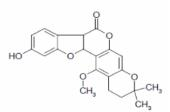
Tephcalostan B



Betulinic acid



Tephcalostan A



Tephcalostan C

#### **PHARMACOLOGICAL ACTIVITIES:**

The bioactivity of genus *Tephrosia* has been studied and it is proved that the chemical constituents and extracts of *Tephrosia* exhibit various biological activities like insecticidal [16], antiviral [17], antiprotozoal [18], antiplasmodial [19] and cytotoxic activities [20].

## Hepatoprotective activity [21]:

*Tephrosia calophylla* having hepatoprotective activity against Carbon tetra chloride induced method. Carbon tetrachloride is a known chemical with high incidence of hepatotoxicity. The animals were pretreated with methanol extract of *Tephroshia calophylla* (150 and 300 mg/kg of body

weight) for 14 days. It is then treated with Ccl<sub>4</sub> (1.5 mL/kg body weight) in olive oil (1:1,v/v) on 14<sup>th</sup> day. The methanolic extract of *Tephrosia calophylla* reduces the elevated levels of SGPT, ALP and bilirubin but not SGOT. The extract of *Tephrosia calophylla* treated rats is then compared with standard drug Liv.52 treated group and there was no significant difference in biochemical parameters of the extract control group.

## Antimicrobial activity [22]:

*Tephrosia calophylla* roots were extracted with chloroform and it was tested for antibacterial and antifungal activity. The antimicrobial activity of the chloroform root extract was tested at two dose levels. At 200 mg/ml dose, the extract shows a good amount of antibacterial activity. Presence of isoflavones like calo isoflavones is responsible for antibacterial activity. At 200 mg/ml dose, the extract shows good antifungal activity.

#### Cytotoxicity [23]:

The cytotoxicity was studied by using RAW & HT-29 cell lines with the help of MTT assay. *Tephrosia calophylla*, *Tephrosia* maxima and *Tephrosia purpurea* showed significant cytotoxic activity out of which *Tephrosia* calophylla showed the maximum activity.

## Antiprotozoal activity [24]:

Different flavonoids isolated from *Tephrosia calophylla* are responsible for antiprotozoal activity on *Trypanosoma*, *Leishmania* and *Plasmodium* parasites.

## Anticancer and anti -HIV activity [25]:

*Tephrosia calophylla* possess anticancer activity. Root extract inhibits the growth and induces apoptosis in human breast carcinoma. Betulinic acid is one of the important chemical constituent and has anticancer and anti-HIV activity <sup>[15]</sup> and has been proved to be therapeutically effective against cancerous and HIV- infected cell. Human serum albumin is the predominant protein in the blood. Most drugs that bind to HAS will be transported to other parts of the body. The betulinic acid isolated from *Tephrosia calophylla* binds to HSA. Finally, the binding constant of BA to HSA was calculated from fluorescence.

#### Anthelmintic activity [26]:

Ethanolic extract of *Tephrosia calophylla* roots were subjected for phytochemical analysis and found the presence of alkaloids, glycosides, saponins and flavonoids. The root extract of *Tephrosia calophylla* shows potent avtivity against helminthes, when compared to control and equipotent activity when compared to standard anthelmintic drug albendazole.

## Antiulcer activity [27]:

The antiulcer activity of ethanolic extract of *Tephrosia calophylla* leaves were studied in pylorus ligation, ethanol induced and indomethacin

induced ulcers models by using Wistar rats. The ethanolic extract was administered at a dose of 50 and 100 mg/kg orally and it shows significant reduction in gastric volume, free acidity, total acidity and ulcer index as compared to control. The extract of *Tephrosia calophylla* leaves showed significant antiulcer and cytoprotective activity at doses of 50mg/kg and 100mg/kg.

#### Antihyperlipidemic activity [28]:

The antihyperlipidemic effect of *Tephrosia* calophylla has been studied in Wistar albino rats. The extract shows better antihyperlipidemic activity wnen compared to control group of animals.

#### **DISCUSSION AND CONCLUSION:**

*Tephrosia calophylla Pesr* belongs to the family *Fabaceae* and it is a perennial shrub which exhibits greater diversity. It was found widely in Andhra Pradesh, south India. It is mainly available in localities of hill slopes, rarely in shady locations. It is usually found in Talakona forest of Andhra Pradesh.

This plant contains a wide variety of flavonoids and isoflavonoids. According to Avurveda, this plant exhibits several medicinal properties such as antihelmintic, anti-pyretic, antiulcer, antimicrobial, anticancer and hepatoprotective activity. It is also active against leprosy, ulcers, and used as alternative cures for diseases of the liver, spleen, heart and blood. The roots having diuretic, enriches blood, cures diarrhea and is useful in bronchitis, inflammations, antidiabetic, boils and pimples. Leaves are tonic to intestines and a promising appetizer. The seeds can be used as substitute for coffee. Methanolic extract of Tephrosia calophylla was tested in mice, and it shows antidiadetic activity. The chloroform extract of Tephrosia calophylla show antimicrobial activity which is due to the presence of isoflavones like caloisoflavones. Ethanolic extract of Tephrosia calophylla show significant anthelmintic activity due to the presence of flavonoids. Future research on this plant should be useful for the treatment and control of various diseases for the welfare & service of mankind.

## **REFERENCES:**

1.Geesin KR, Polhill M, Ravan P.H. Advances in Systematics, part 1 Royal Botanic Gardens, U.K: Kew; 1981: 245-260.

2.Baker JG, Hooker JD. Flora of British India, Vol 11, London: 1876: 110-114.

3.Gamble JS, Fischer CEC. Flora of presidency of Madras, Botanical Survey of India; Howrah: 1918. 4.Bhandari MM. Flora of the Indian Desert, Jodhpur: Scientific publishers; 1978: 129-135.

5.Mathew KM. The flora of Tamilnadu, RanipatHerbarium, Tiruchirapalli: 1983: 464-474. 6.Saldaha CJ, Singh BG, Saldanha CJ. Flora of the Karnataka, Oxford and IBH: 1984: 495-499.

7.Venkateswarlu J, Bhiravamurthy PV, NarsimhaRao P. Flora of Visakhapatnam, Andhra pradesh Academy of Sciences, India: 1972: 62.

8.Pullaiah T, Chennaiah E, Flora of Andhra Pradesh, Jodhpur: Scientific publisher; 1997.

9.Barens DK, Freyre RH. Econ Botany; 1966: 279-284.

10.Willis JC. The Dictionary of Flowering Plants and Ferns. Cambridge: Cambridge University Press; 1973: 1135.

11.Madhava Chetty K, sivaji k, Tulasi Rao. Flowering Plants of Chittoor District-Andhra Pradesh, Tirupathi: Students Offset Printers; 2008: 102.

12.Reddy RV, Khalivulla SI, Reddy BA, Reddy MV, Gunasekar D, Deville A, Bodo B. Flavo-noids from *Tephrosia calophylla*. Natural product communications. 2009; 4: 59-62.

13.Hari Kishore P, VijayaBhaskar Reddy M, Gunasekar D, Marthanda Murthy M, Caux C, Bodo B. A new coumestan from *Tephrosia calophylla*. Chemical and pharmaceutical bulletin. 2003; 51: 194-196.

14.Ganapaty S, Srilakshmi GVK, Pannakal ST, Rahman H, Laatsch H, Brun R. Cytotoxic benzil and coumestan derivatives from *Tephrosia calophylla*. Phytochemistry. 2009; 70: 95-99.

15.Subramanyam R, Gollapudi A, Bonigala P, Chinnaboina M, Amooru DG. Journal of Phytochemistry and Phytoboilogy. Biology. 2009; 94(1): 8-12.

16.Kole RK, Satpathi C, Chowdhury A, Ghosh MR, Adityachaudhury N. Isolation of amorpholone, a potent rotenoid insecticide from *Tephrosia candida*. J. Agric. Food Chem. 1992; 40: 1208–1210.

17.Sanchez I, Gomez-Garibay F, Taboada J, Ruiz BH. Antiviral effect of flavonoids on the dengue virus. Phytother. Res. 2000; 14: 89–92.

18.Ganapaty S, Pannakal ST, Srilakshmi GVK, Lakshmi P, Waterman PG, Brun R. Pumilanol, an antiprotozoal isoflavanol from *Tephrosia pumila*. Phytochem.Lett. 2008; 1; 175–178.

19. Muiva LM, Yenesew A, Derese S, Heydenreich M, Peter MG, Akala HM, Eyase F, Waters NC, Mutai C, 20. Keriko JM. Antiplasmodial betahydroxydihydrochalcone from seed pods of *Tephrosia lata*. Phytochem. Lett. 2009; 2: 99–102.

21. Sinha B, Natu AA, Nanavati DD. Prenylated flavonoids from *Tephrosia purpurea* seeds. Phytochemistry. 1982; 21: 1468–1470.

22. Adinarayana K, Jayaveera KN, Rao PM, Chetty CM, Sandeep DK, Swetha C, Saleem TM. Acute toxicity and hepatoprotective effect of methanolic extract of *Tephrosia calophylla*. Journal of medicinal plants research. 2011; 5: 266-273.

23.Ramadevi D. Antimicrobial activity of *Tephrosia callophylla* roots. World Journal of Pharmacy and pharmaceutical sciences. 2014; 3(7): 633-637.

24.Subhadra S, Kanacharalapalli VR, Ravindran VK, Parre SK, Chintala S, Thatipally R. Comparative toxicity assessment of three *Tephrosia* species on Artemiasalina and animal cell lines. Journal of Natural Pharmaceuticals. 2011; 2: 143-148.

25.Ganapaty S, Srilakshmi GVK, Thomas PS, Rajeswari NR, Ramakrishna S. Cytotoxicity and antiprotozoal activity of flavonoids from three *Tephrosia* species. Journal of Natural Remed-ies. 2009; 9: 202-208.

26. Adinarayana K, Jayaveera KN, Madhu Katyayani B, Mallikarjuna Rao P. Growth inhibition and induction of apoptosis in estrogen receptor positive and negative human breast carcinoma cells by *Tephrosia calophylla* roots. Pharmaceutical chemistry journal. 2009; 3: 35–41.

27.NirmalaDevi B, Swarnalatha D, Gopinath C, Adhinarayana K. Anthelmintic activity of *Tephrosia calophylla*. Journal of pharmacy Research. 2017; 11(1): 35-38.

28.Divya S, Haritha V, Prasad KVSRG. Evaluation of *Tephrosia calophylla* for antiulcer activity in experimental rats. Pharmacologyonline. 2011; 3: 573-585.

29. Mohan CU. Antihyperlipidemic effect of *Tephrosia calophylla* against acute and chronic hyperlipidemia in wistar albino rats. Post graduate thesis. 2011.