

CODEN (USA): IAJPBB

ISSN: 2349-7750

INDO AMERICAN JOURNAL OF PHARMACEUTICAL SCIENCES

http://doi.org/10.5281/zenodo.495188

Available online at: <u>http://www.iajps.com</u>

Research Article

EFFECTIVENESS OF CEFTRIAXONE IN THE TREATMENT OF POST SURGICAL INFECTIONS: ALONE AND IN COMBINATION WITH ASCORBIC ACID

Saleha Sadeeqa*, Aneela Anwar and Naila Nawaz

Lahore College for Women University, Lahore, Pakistan.

Received: 19 March 2017 Accepted: 26 March 2017 Published: 28 March 2017	Received: 19 March 2017	Accepted: 26 March 2017	Published: 28 March 2017
--	-------------------------	-------------------------	--------------------------

Abstract:

Post surgical infections (PSI) are among the most common hospital acquired infections comprising 14-16 percent of inpatient infections. PSI is a dangerous condition, a heavy burden on the patient and social health system. PSI risk factors are diabetes, malnutrition, smoking and obesity. The aim of the study was to observe the effectiveness of ceftriaxone in the treatment of post surgical infections alone and in combination with antioxidant Ascorbic acid. A retrospective study was conducted on surgically operated patients in the region of Lahore and Sialkot, 100 patients were included in study through random sampling technique. Results showed that some patients were taking prophylactic treatment with ceftriaxone and with any other antibiotics, due to lack of sterility factor, inappropriate ventilation and poor patient compliance leads to post surgical infections. Private sector utilized preventive strategy to maintain the sterile conditions in operating room while in public sector preventive strategy not applied. Mostly post surgical infections occur in patients within 7 days of surgery. Staphylococcus aureus was the microorganism most commonly cultured from PSI. The treatment given to patients for PSI include ceftriaxone in combination with Ascorbic acid, the healing of infection was so rapid as compared to other combinations of ceftriaxone. It was also studied that the cost of treatment also reduced with the use of combination (Ceftriaxone+Ascorbic acid).

Key words: Post surgical infections (PSI), antioxidant, ceftriaxone, Ascorbic acid, Staphylococcus aureus

Corresponding author: Saleha Sadeeqa, Lahore College for Women University, Lahore, Pakistan.

salehasadeeqa@gmail.com

ph: 0092-3054122345



Please cite this article in press as Saleha Sadeeqa et al, *Effectiveness of Ceftriaxone in the Treatment of Post Surgical Infections: Alone and In Combination with Ascorbic Acid*, Indo Am. J. Pharm. Sci, 2017; 4(03).

INTRODUCTION:

A Post surgical infection (PSI) is an infection that occurs after surgery in the part of the body where the surgery took place. Most patients who have surgery do not develop an infection. However, infections develop in about 1 to 3 out of every 100 patients who have surgery. PSI are most common type of nosocomial infections in surgical patients accounting for 38% of all such infections. These infections occur up to 30 days after surgery. Some procedures monitored up to 90 days for PSI [1]. PSI increases hospital length of stay 7-10 days and increase cost. Some of the common symptoms of a surgical site infection are redness and pain around the area where patient had surgery, drainage of cloudy fluid from surgical wound and fever. Three types of surgical site infections include superficial incisional which occur in the area of skin where surgical procedures have been done, deep incisional occur either beneath incision site or at muscle tissue and organ or space surgical site infections can be present in body organ or space between body organs These infections are frequent cause of morbidity and mortality [2] [3]. Etiology of surgical site infection include bacterial factors, local factors, systemic factors. In surgical site infections sepsis may be caused by bacteria either gram positive or gram negative, fungal, viral and other infection but 50% of sepsis cases are due to gram negative bacteria. Most common clinical isolates of surgical site infections include Pseudomonas aeruginosa, Staphylococcus aureus, E.coli, klebsiella species, Proteus species. Sources of infecting pathogen are endogenous (patient's own flora, seeding from pre-existing sites of infection) and exogenous (hospital environment, medical personnel) [4] [5] [6]. Staphylococcus aureus is the microorganism most commonly cultured from PSI. When a viscous, such as the large bowel, is opened, tissues are likely to be contaminated by a whole range of organisms. For example, after colorectal surgery enterobacteriaceae and anaerobes are encountered and may act in synergy to cause PSI [7].

Pathogenesis of PSI include non-specific and specific infections. Non-specific infection include bacteria proliferation leucocyte infiltration, inflammatory media and cytokines release, congestion, exudation, accumulation of serum, blood cells, necrotic tissues, redness. swelling, hot and soreness, and dysfunction.While specific infection include tuberculosis, tetanus, gas gangrene and fungal infections [8].

Factors responsible for PSI are bacterial factors, local factors and systemic factors. Bacterial factors include adherence of bacteria, toxins (exotoxin, endotoxin)

and numbers of bacteria upto 10^5 . If a surgical site is contaminated with $>10^5$ microorganisms per gram of tissue, the risk of PSI is markedly increased. Local factors include injury of skin or mucosa, duct obstruction, blood supply, skin or mucosal diseases .Systemic factors include severe disease, hormonal imbalance, malnutrition and AIDS. The development of PSI depends on contamination of the wound site at the end of a surgical procedure and specifically relates to the pathogenicity and inoculum of microorganisms present, balanced against the host's immune response [9]. Other factors include age of patient, gender , period of surgical procedure, duration of hospital stay, sterility of instruments used during surgery and in addition to this application of aseptic technique before, during and after surgical procedure and contaminated environment of surgical wards and type of antibiotic that have been given to patient for prophylaxis. The term risk factor has a particular meaning in epidemiology and in the context of PSI pathophysiology and prevention, strictly refers to a variable that has a significant, independent association with the development of PSI after a specific operation [10].

Risk factors associated with surgical site infection include diabetes, obesity and prolong presence of surgical drain at the infection site. Proper surgical technique is most important factor in prevention of surgical site infections. PSI prevention measure can be defined as an action or set of actions intentionally taken to reduce the risk of PSI. Many such techniques are directed at reducing opportunities for microbial contamination of the patient's tissues or sterile surgical instruments; others are adjunctive, such as using antimicrobial prophylaxis or avoiding unnecessary traumatic tissue dissection [8]. PSI is a major complication, with the better understanding of risk factor and epidemiology, effective preventive strategies can utilize to reduce the surgical site infections. Surgical site infection is among the leading nosocomial causes of complications and increased medical expense [11].

Factors that trigger the risk of PSI include diabetes. A significant relationship exists between increasing levels of HgA1c and PSI rates. Also increased glucose levels (>200 mg/dL) in the immediate postoperative period (<48 hours) were associated with increased PSI risk [12]. Another factor that delays primary wound healing and may increase the risk of PSI is nicotine. For some types of operations, severe protein-calorie malnutrition is crudely associated with postoperative nosocomial infections, impaired wound healing dynamics, or death. Prolonged preoperative hospital stay is frequently

suggested as a patient characteristic associated with increased PSI risk [13].

Optimum application of PSI prevention measures requires that a variety of patient and operation characteristics be carefully considered. Patient characteristics possibly associated with an increased risk of a PSI include coincident remote site infections or colonization, diabetes, cigarette smoking, systemic steroid use, obesity, extremes of age, poor nutritional status and perioperative transfusion of certain blood Operative characteristics include products. preoperative antiseptic showering, patient skin preparation in the operating room, preoperative hair removal, antimicrobial prophylaxis. Intraoperative characteristics include (operating room environment, surgical attire and drapes (surgical attire refers to scrub suits, caps/hoods, shoe covers, masks, gloves, and gowns) [14].

Penicillins, cephalosporins, gentamicin, cefazoline, metronidazole, vancomycin are commonly used antibiotics for prophylaxis. First generation cephalosporins are sufficient for prophylaxis for majority of surgical procedures to reduce infections. The most commonly prescribed antibiotics were combination of ceftriaxone and metronidazole [15]. Intra abdominal infections can be treated by different types of antibiotics depending upon types of pathogens causing intra abdominal infections. Ceftriaxone is proved more effective to prevent deep wound infections. Ceftriaxone based prophylaxis is useful for preventing surgical site infections and urinary tract infection considering its effectiveness and safety profiles [16]. Ceftriaxone is semisynthetic cephalosporin with long half life having effectiveness against gram positive, gram negative, aerobic and anaerobic bacteria and prescribed in complicated and uncomplicated infections. Administration of ceftriaxone six hours after infection produce rapid bacteriolysis [17]. Ceftriaxone proved more effective than ciprofloxacin for short term prophylaxis due to greater antibiotic sensitivity for microbes. A single dose of ceftriaxone before surgery is effective in preventing major pelvic infections and urinary tract infections [18]. Clinical efficacy and safety of ceftriaxone when administered twice daily was evaluated in treatment of serious infections, bacteremia, pneumonia. Cure rate of ceftriaxone was achieved in infections due to organism resistant to ampicillin, cefazoline, cefamandole, carbenecillin and gentamycin Resistance [19]. to ceftriaxone developed during therapy with several Pseudomonas Enterobacter and species isolates. Ceftriaxone appears to be a useful agent for treatment of serious gram-negative infections in seriously ill patients [20].

Ascorbic acid is an antioxidant which markedly reduce the growth of E.coli, Pseudomonas aeruginosa and Staphylococcus. Ascorbic acid at lower concentration and within shortest exposure of time is proved bactericidal against Staphylococcus aureus ,E.coli and P.aeruginosa [21]. Ascorbic acid increases wound healing, immune system activation, collagen formation due to its oxidative property. Nutritional deficiencies decreases wound healing after surgeries. Efficacy of ceftriaxone may be enhanced by prescribing it along with Ascorbic acid [22].

This study aims to observe the effectiveness of ceftriaxone alone and in combination with antioxidant Ascorbic acid in the treatment of post surgical infections.

MATERIALS AND METHODS:

Study design:

Retrospective study (an observational and questionnaire based study) was conducted during June -2015 to August-2015 in various hospitals of Lahore.

Inclusion and exclusion criteria:

Surgically operated patients, both male and female were included in the study. While patients having infection before surgical procedure were excluded from the study.

Data collection and analysis

Data was collected from 100 patients, using random sampling technique. A data collection form was developed to obtain patient's demographic data, patient complaints regarding management of disease and observational data. Collected data was analyzed & presented in the form of graphs.

RESULTS:

Results showed that 48% of patients were familiar with the term of PSI, while 52% not (Fig 1). PSI appeared in 25% of the patients within 3 days, 65% of the patients within 7 days and in 10% patients within 30 days (Fig 2). Among the types of PSI, 10% of the patients had superficial, 60% deep incisional and 30% organ/space infection (Fig 3). Results further showed that 50% of the patients had malnutrition, 30% diabetes and 20% obesity (Fig 4) ,40% patients were smokers while 60% non-smokers (Fig 5). 55% of the patients used prophylactic treatment while 45% patients not (Fig 6). Results showed that 25% patient used prophylactically ceftriaxone while 75% patients were found to use other antibiotics (Fig 7). Among pathogens causing PSI, it was found that 25% were E.coli, 25% Pseudomonas aeruginosa, 45% Staph .aureus and

only 5% Klebsiella species (Fig 8). Among 40% cases preventive strategy was utilized to reduce PSI while in 60% cases no prevention was used (Fig 9). In 65% cases ceftriaxone was used alone while in 35% cases it was used in combination (Fig 10). In 40% cases ceftriaxone was used with Ascorbic acid while in 60% cases it was used with other combinations (Fig 11). As far as dose of Ascorbic

acid is concerned, among 45% cases Ascorbic acid was used in 500mg dose while in 55% cases it was used in 1000mg dose (Fig 12). Results further showed that when Ceftriaxone was used alone/in combination with other antibiotic, the cost was high as compared to the cost of Ceftriaxone in combination with Ascorbic acid (Fig 13).

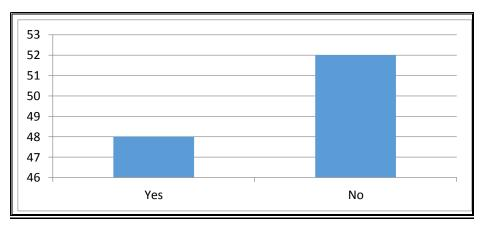


Fig 1: Patients familiar with the term PSI.

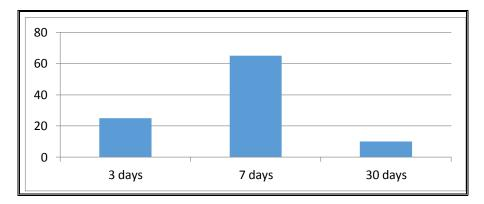


Fig 2: Appearance of PSI in patients

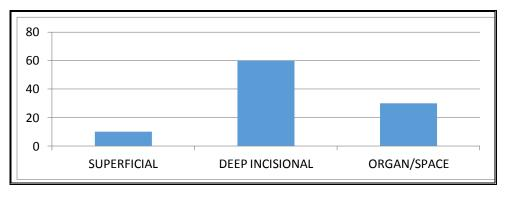


Fig 3: Types of PSI.

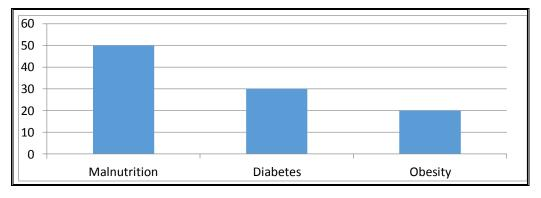


Fig 4: Patients suffering from other problems.

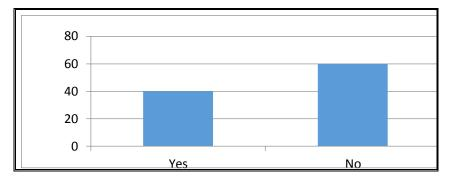


Fig 5: Patients who were smokers

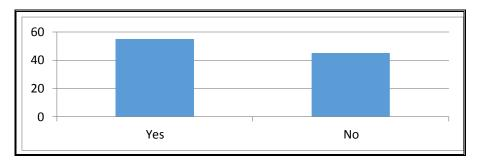


Fig 6: Patients using prophylactic treatment

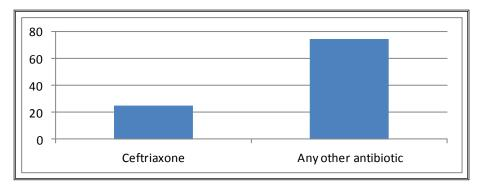


Fig 7: Prophylactic use of ceftriaxone and other antibiotics among patients.

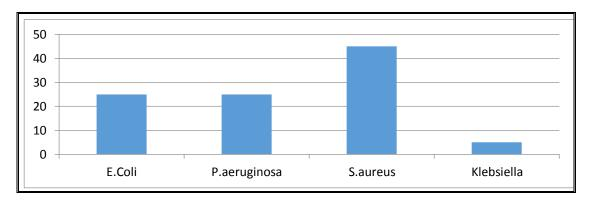
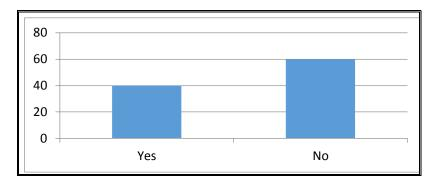
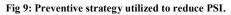


Fig 8: Pathogen causing PSI.





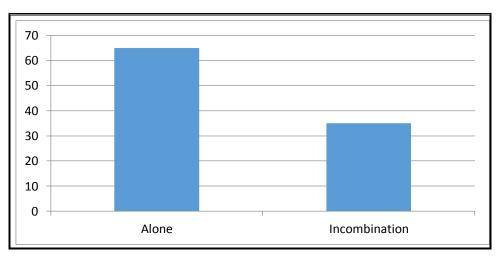


Fig 10: Use of ceftriaxone alone and in combination.

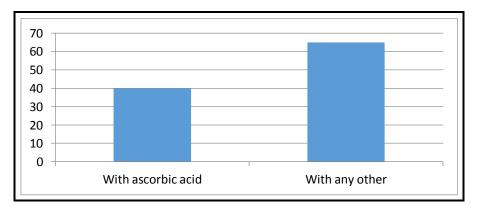


Fig 11: Ceftriaxone used with ascorbic acid and other combination.

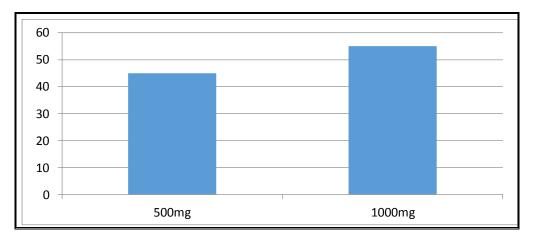


Fig 12: Dose of Ascorbic acid used in

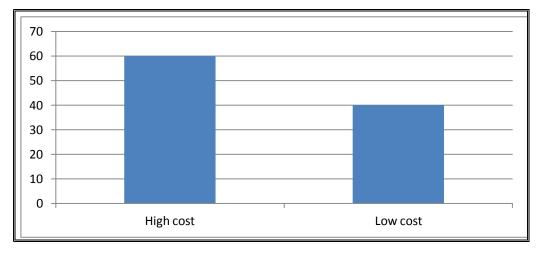


Fig 13: Cost of treatment

DISCUSSION:

Infections that occur in the wound created by an invasive surgical procedure are generally referred to as PSI. Open injuries have a potential for serious bacterial wound infections, including gas gangrene and tetanus, and these in turn may lead to long term disabilities, chronic wound or bone infection, and death. A surgery is one of the most stressfull procedures a patient could undergo, therefore a high risk of infections associated with surgical procedures. The use of prophylactic antimicrobial drugs before and after surgical procedures becomes imperative to reduce infection possibility [23]. Post surgical infections, also called surgical site infections are very common and have been frequently reported by several health care units worldwide. Patients undergoing surgery may develop surgical site infections within three month of surgery.PSI are responsible for 77% of deaths in surgically operated patients [24].

Poor wound healing and development of infection in incisional wound continue to be among most common complication of open surgery. Various bacteria contaminate the surgical wound and is treated by antibiotic loop suture for abdominal wall closer can decrease number of wound infection. The oxidative killing is most important defense against surgical pathogen. Thus increase in concentration of inspired oxygen preoperatively decrease incidence of wound infection [25]. Ascorbic acid is a popular antioxidant therefore its immune stimulant, antiinflammatory, antiviral and antibacterial roles are well known so the future studies will take into consideration for the research of new combinations of antioxidant natural substances and drugs. Deficiency of Ascorbic acid hinder wound healing. Ascorbic acid should be included in differential diagnosis of non specific bleeding in surgical patients. Prolonged hospitalization, severe illness and poor diet create Ascorbic acid deficiency with significant clinical consequence [26].

Wound healing complications is a clinical problem with a considerable burden. Oral nutritional supplements and enteral formulas providing arginine, glutamine and micro nutrients such as ascorbic acid and zinc improve healing of ulcer. Large doses of Ascorbic acid daily 1000 mg for three days before surgery and keeping high level maintained are utmost important to wound healing [27].

Orange juice intake can reduce patient discomfort in colonoscopy resulting in improved acceptability. Postoperative increase oxidative stress was overcome with consumption of antioxidant. Ascorbic acid decreases postoperative oxidative stress, systemic inflammation and lower fluid requirements after thermal injury therefore it has been adopted in many burn centers as an adjunct resuscitation [28].Ceftriaxone plus administration of antioxidant provide better protection by decreasing oxidative stress limiting stay in hospital and improving survival. The effect of Ascorbic acid in Complex Regional Pain Syndrome (CRPS) in patient with distal radius fracture studied in America, and it was recommended that Ascorbic acid administration is of relatively low cost in useful in prevention of CRPS [29].

During the survey of hospitals, 100 patients both male and female of post surgical infection were visited. Out of 100 patients 40 were in private sector and 60 were found in public sector. In most patients PSI appeared within 30 days of surgery. Mostly patients had superficial infections. Patients of diabetes, cigarette smoking and obesity shown to have significant PSI prediction. The extent of PSI was doubled for obese patients and delay of wound healing. Infection rate increased with cigarette smoking, which increases the postoperative infection rate 5 folds. These observations are in line with previous studies [8] Entry of E.coli in hollow viscera also responsible of these infections, although the pathogen isolated varies according to the surgical site. Abdominal surgical site infections are among the most common complications of inpatient admissions in hospital and have serious consequences for outcomes and costs.

Aseptic surgical techniques are claimed to decrease the infection rate, though not to zero. In the majority of PSI cases, the pathogen source is the native flora of the patient's skin, mucous membranes or hollow viscera, hospital environment, contaminated food, other patients, infected surgical instruments and dressings. However, the administration of prophylactic antibiotics before surgery, decreases the incidence of PSI. The causative agent or pathogen for PSI was found to be Staphylococcus aureus, this observation is in line with previous studies [7]. Some other species may also caused infections in surgically operated patients. It was observed that the first step in the treatment of PSI was preventive measure that was taken before surgery that was maintainance of the sterility factor, as mensioned in previous studies [4] [5] [6]. The contaminated bandages and disinfectant solutions were responsible for PSI.

To overcome the risk of PSI ceftriaxone prophylactically administered [16]. Ascorbic acid in high doses was found efficacious in improving endothelial function, reducing heart attack risk thus preventing and fighting the infections. Injections of mega doses of Ascorbic acid were successfully used in treating polio, diphtheria, herpes zoster, herpes simplex, chicken pox, influenza, measles and mumps. Ascorbic acid requirement increased in surgically operated patients. The potential advantage of supplementation to increase the plasma and tissue level of Ascorbic acid thereby reduced the oxidative stress.

CONCLUSION:

Post surgical infections have been estimated to occur in upto 15% of surgical patients and approximately 30% of patients whose surgical procedure was classed as contaminated or "dirty". Such infections lengthen bed stay which in turn increases cost of treatment morbidity and the possible long term procedure. consequences of surgical а Staphylococcus aureus is the causative agent in 15 to 20% of these infections. PSI is treated with ceftriaxone alone and in various combinations i.e antibiotic, NSAIDS, antioxidants and multivitamins. The most effective combination used in treating PSI was found to be ceftriaxone + Ascorbic acid. Strong antioxidant property of Ascorbic acid reduces the oxidative stress of the infection so healing of infection was so rapid that it decreases the hospital stay of the patient and reduces the patient-treatment cost and also overcome the risk factors of PSI. Moreover, a higher level of sterility and prophylaxis will surely improve outcomes of surgery.

REFERENCES:

1. Arsalan A, Naqvi SBS, Sabah A, Bano R, Ali SI. Resistance pattern of clinical isolates involved in surgical site infections. Pakistan Journal of Pharmaceutical Sciences, 2014. 27 (1): 97-102.

2-Blee TH, Cogbill TH, Lambert PJ. 2002. Hemorrhage associated with vitamin C deficiency in surgical patients. *Surgery*. 131 (4): 408-412.

3.MacKay D, Miller AL. 2003. Nutritional support for wound healing. Alternative medicine review: *A Journal of Clinical Therapeutics*. 8 (4): 359-377.

4.Capocasale E, De Vecchi E, Mazzoni M, Dalla Valle R et.al; 2014 Surgical Site and Early Urinary Tract Infections in 1000 Kidney Transplants With Antimicrobial Perioperative Prophylaxis: *Transplantation proceedings* 46: 3455-3458.

5.Majhi A, Adhikary R, Bhattacharyya A, Mahanti S, Bishayi B. Levofloxacin-Ceftriaxone Combination Attenuates Lung Inflammation in a Mouse Model of Bacteremic Pneumonia Caused by Multidrug-Resistant Streptococcus pneumoniae via Inhibition of Cytolytic Activities of Pneumolysin and Autolysin. Antimicrobial agents and chemotherapy, 2014 .58 (9): 5164-5180.

6.Mustafa MM, Ramilo O, Risser RC, Beutler B, Hansen EJ, McCracken GH. Modulation of inflammation and cachectin activity in relation to treatment of experimental Hemophilus influenzae type b meningitis. Journal of Infectious Disease, 1989 .160 (5): 818-825.

7.Nathens AB, Klotz P, Farver K, Ruzinski JT, et.al. Randomized, prospective trial of antioxidant supplementation in critically ill surgical patients. Annals of surgery,2002. 236 (6): 814.

8.Fukushima R, Yamazaki E. Vitamin C requirement in surgical patients. Current Opinion in Clinical Nutrition & Metabolic Care, 2010.13 (6): 669-676.

9.Mal P, Dutta S, Bandyopadhyay D, Dutta K, Basu A, Bishayi B. Gentamicin in Combination with Ascorbic Acid Regulates the severity of Staphylococcus aureus Infection–Induced Septic Arthritis in Mice. Scandinavian Journal of Immunology, 2012.76 (6): 528-540.

10.Malay S, Chung KC. Testing the validity of preventing complex regional pain syndrome with vitamin C after distal radius fracture. The Journal of hand surgery,2014. 39 (11): 2251-2257.

11.Mir MA, Malik UY, Wani H, Bali BS. Prevalence, pattern, sensitivity and resistance to antibiotics of different bacteria isolated from port site infection in low risk patients after elective laparoscopic cholecystectomy for symptomatic cholelithiasis at tertiary care hospital of Kashmir. International wound Journal, 2013. 10 (1): 110-113.

12.Moores J. Vitamin C: a wound healing perspective. British Journal of community nursing, 2013. 18 (Sup12): S6-S11.

13.Motie MR, Ansari M, Nasrollahi HR. Assessment of surgical site infection risk factors at Imam Reza hospital, Mashhad, Iran between 2006 and 2011. Medical journal of the Islamic Republic of Iran,2014. (2):28 52.

14.Greif R, Akça O, Horn E-P, Kurz A, Sessler DI. Supplemental perioperative oxygen to reduce the incidence of surgical-wound infection. New England Journal of Medicine, 2000. 342 (3): 161-167.

15.Hemsell D, Menon M, Friedman A. Ceftriaxone or cefazolin prophylaxis for the prevention of infection after vaginal hysterectomy. American Journal of Surgery, 1984. 148 (4A): 22-26.

16. Prásil P, Buchta V, Paterová P, Hanovcová I. Penetration of ceftriaxone into the cerebrospinal fluid and its relationship to inflammatory markers during bacterial meningitis. Klinicka mikrobiologie a infekcni lekarstvi, 2010.16 (2): 64-72.

17.Rafati M, Shiva A, Ahmadi A, Habibi O. Adherence to American society of health-system pharmacists surgical antibiotic prophylaxis guidelines in a teaching hospital. Journal of research in pharmacy practice 2014. 3 (2): 62.

18.Henriques CU, Wilken-Jensen C, Thorsen P, Møller BR. A randomised controlled trial of prophylaxis of post- abortal infection: ceftriaxone versus placebo. BJOG: An International Journal of Obstetrics & Gynaecology, 1994.101 (7): 610-614.

19. Sganga G. Antibiotic treatment of intraabdominal and post-surgical infections. Le infezioni in medicina: rivista periodica di eziologia, epidemiologia, diagnostica, clinica e terapia delle patologie infettive, 2005 Suppl:18-24.

20. Silverstein RJ, Landsman AS. The effects of a moderate and high dose of vitamin C on wound healing in a controlled guinea pig model. The Journal of foot and ankle surgery, 1999. 38 (5): 333-338.

21. Irvin T. Vitamin C requirements in postoperative patients. International journal for vitamin and nutrition research. Supplement= Internationale Zeitschrift fur Vitamin-und Ernahrungsforschung. Supplement, 1981. 23: 277-286.

22. Leaper DJ. Risk factors for and epidemiology of surgical site infections. Surgical infections, 2010.11 (3): 283-287.

23. Lilani S, Jangale N, Chowdhary A, Daver G. Surgical site infection in clean and cleancontaminated cases. Indian Journal of Medical Microbiology, 2005. 23 (4): 249.

24. Luke M, Iversen J, Søndergaard J, Prag J, et.al. Ceftriaxone vs. ampicillin+ metronidazole as prophylaxis against infections after cleancontaminated abdominal surgery. The European journal of surgery= Acta chirurgica,1991.157 (1): 45-49.

25. Soriano LF, Vázquez ML, Wagenaar L, et.al. The effectiveness of oral nutritional supplementation in the healing of pressure ulcers. Journal of wound care, 2004.(13): 319-322.

26. Sorice A, Guerriero E, Capone F, Colonna G, Castello G, Costantini S. Ascorbic acid: its role in immune system and chronic inflammation diseases. Mini Reviews in Medical Chemistry, 2014.14 (5): 444-452.

27.Tang R, Changchien CR, Chen J-S, Wang J-Y, et.al. Risk factors for surgical site infection after elective resection of the colon and rectum: a single-center prospective study of 2,809 consecutive patients. Annals of surgery, 2001.234 (2): 181.

28. Uzun A, Yener U, Ulas M, et.al. Does vitamin C or its combination with vitamin E improve radial artery endothelium-dependent vasodilatation in patients awaiting coronary artery bypass surgery?: cardiovascular topics. Cardiovascular Journal of Africa, 2013. 24 (7): 255-259.

29. Zojaji H, Talaie R, Mirsattari D, Haghazali M, Zali M, et.al. The efficacy of Helicobacter pylori eradication regimen with and without vitamin C supplementation. Digestive and Liver Disease,2009. 41 (9): 644-647.