

EFFECT OF GROWTH REGULATORS ON SHOOT MATURITY, FLOWER INDUCTION AND YIELD OF LITCHI CV SHAHI

Amrendra Kumar, S. D. Pandey, S. K. Purbey, R. K. Patel* and Vishal Nath

ICAR-National Research Centre on Litchi, Muzaffarpur- 842002 (Bihar), India *Corresponding Author's E-mail: rkpatelicar@gmail.com

ABSTRACT : A field experiment was conducted to induce the flowering in litchi through growth regulators in 8-9 years old litchi orchard (junior bearing stage) consecutively for 2 years comprising of 12 treatments of four PGRs *i.e.* GA₃ (25, 50, 75 ppm), Ethrel (100, 150 ppm), NAA (15, 25, 40 ppm), MH (15, 20, 25 ppm) and control (water spray) with three replications. Three spraying of NAA, Ethrel, MH along with control and two spraying of GA₃ was applied at pre flowering stage from 1st week of October at 30 days interval, while 3rd spraying of GA₃ was given after fruit set. Data revealed that PGRs treated plants showed comparatively lesser twig length, number of leaflet/twig, twig length and twig diameter ratio, leaflet and twig diameter ratio and more twig diameter, emergence of pure panicle and fruit yield than control (without treated plant). Plant treated with Ethrel @ 100 and 150 ppm expressed significantly higher number of pure panicle emergence (86.67 and 91.67%, respectively) and fruit yield (53.33 and 52.50 kg/plant, respectively) than other treatments. Relationship of pure panicle with fruit yield showed positive and moderately strong correlation (r = 0.71, R²= 0.51).

Keywords : Growth regulators, shoot maturity, flower induction, litchi.

Bihar is known for the production of 'Shahi' litchi (Litchi chinensis Sonn.) in the world due to its unique fragrance and high demand of this fascinating fruit. It is considered as major cash crop trees of eastern India. The plant is highly specific to climatic condition and soil requirement and probably due to which its cultivation is restricted to the few countries in the world (Kumar et al., 2). Fruit yield of litchi in different production area is irregular and frequently below the potential bearing capacity of the trees. Usually, litchi plants take longer gestation period (> 15 years) to reach at consistent and regular bearing stage. In the juvenile stage (7-14 years tree age), plants showed erratic and irregular behavior of bearing due to continuous growth flushes and the farmers suffers for such a long period in order to get regular fruiting (Kumar et al., 4; and Kumar et al., 5). Irregular bearing phenomenon in juvenile litchi trees happens due to continuous vegetative growth and development of the tree which is attributed to an insufficient degree of dormancy to initiate flower bud formation and subsequently initiation of flowering panicle. Dormancy in litchi is apparently influenced by dry weather or recurring period of relatively cold weather. As the litchi tree require low temperature to induce flowering and subsequently fruiting (Menzel and Simpson, 8). Shoot growth in litchi is not continuous. Generally, there is a rapid period of shoot elongation

Article's History:							
Received : 24-01-2016	Accepted : 21-02-2016						

and leaf expansion followed by a period of leaf maturation, before the next period of shoot growth. In litchi, the duration and interval of growth are strongly related to environmental condition. Combination of low temperature and high vegetative flush maturity is necessary for floral initiation to occur. Exposure to high temperature invariably results in production of vegetative shoot, irrespective of flush maturity (Pandey et al., 10). Strong floral initiation is marked by emergence of terminal panicles and accompanying axillary panicles (Patel et al., 11). A decrease in vegetative flush maturity or increase in temperature results in a decrease in axillary shoot formation and production of several intermediate shoot structures. These include leafy panicles, stunted panicles, partially emerged buds and non-emergent swollen buds, often production on the same tree. Both temperature and flush maturity can influence subsequent shoot structure of litchi. Relationship between leaf flushing (viz. early, mid and late season) and yield of litchi indicates that out of three flushes viz. early (after harvest), mid (August to October) and late (after November) season; the early and mid season flushing influence the yield whereas, the late season flushing does not have any contribution towards yield. The mid season flushing (August - October) is of more significance in cvs. Bedana, Bombai and Deshi.

Response of various growth regulators on regulation of flowering and fruiting have been studied

by various workers in litchi (Mishra *et al.*, 9; and Zhang *et al.*, 15) and peach (Patel *et al.*, 12). Use of various growth regulators have proved their efficacy in modifying growth, development, flowering, fruit setting and yield in several tropical and subtropical fruit crops (Kumar *et al.*, 3 and Yadav, 14). The information on use of growth regulators and their influence on shoot behaviour, flowering panicle induction, fruit yield and their inter relation is lacking particularly in juvenile litchi orchard.

MATERIALS AND METHODS

The experiment was conducted in 8-9 years old litchi orchard (junior bearing stage) during 2013-2014 consecutively for 2 years at the research farm of ICAR-NRC on Litchi, Mushahari, Muzaffarpur (Bihar) located at 210 m altitude from msl. The experiment was laid out in randomized block design (RBD) comprising of 12 treatments of four PGR's i.e. GA₃ (25, 50, 75 ppm), Ethrel (100, 150 ppm), NAA (15, 25, 40 ppm) and MH (15, 20, 25 ppm) and control (water spray) with three replications. Three spraying of each of NAA, Ethrel, MH along with control and two sprayings of GA₃ was applied at pre flowering stage from 1st week of October at 30 days interval, while 3rd spraying of GA₃ was given after fruit set. The litchi cv. Shahi was planted in the year 2005 at a spacing of 8.25 m x 8.25 m accommodating 144 plants per ha. Standard cultural practices were followed to grow the litchi crops as described by Kumar et al. (6). The experimental field was sandy loam in texture, alkaline in reaction with low to medium in fertility status.

The observations on shoot growth parameters like twig diameter, twig length and number of leaflets per twig were recorded during 1st week of February every year before panicle emergence. Twig diameter was recorded from the basal portion of the selected shoots emerged during July month with the help of digital vernier caliper and shoot length was measured from the basal portion to apex of the shoot with the help of meter scale. Number of leaflets per twig was counted from the selected and tagged shoots. Types of panicle in terms of pure panicle (inflorescence without any leaf), mixed panicle (inflorescence having panicle along with 1-2 pair of compound leaf on the basal portion) and leafy panicle (inflorescence with few flowering panicle on the tip along with major portion of leaf) were recorded from the selected twigs at flowering stage. The data were subjected to statistical analysis as per the method of Gomez and Gomez (1). Least significant of difference at 5% level was used for finding

the significance of differences if any, among the treatment means.

RESULTS AND DISCUSSION

Effect on twig growth and number of leaflet

Data revealed that PGRs treated plants showed comparatively lesser twig length, number of leaflet/twig and more twig diameter than control (without treated plant). Among PGRs, MH @ 20 and 25 ppm sprayed branched expressed smaller twig length and leaflet number. Highest twig length (38.32 cm) and number of leaflet/twig (17.18) were observed in control (water spray), while lowest twig length (28.78 cm) and leaflet number (11.78) in MH 25 ppm (Table1). The smaller twig length and less number of leaf-let per twig in MH treated plant might be due to its inhibiting action on apical dominance which checked the emergence of new shoots on the terminals resulted into lesser vegetative growth of the twig. More twig length and leaflet number under untreated plant is due to continuous flushing of shoot. Twig diameter varied from 0.40 cm in MH 15 ppm to 0.51 cm in GA₃ 75 ppm. The ratio between twig length and twig diameter (93.45) found to be substantially highest in control than other treatment which ranged from 64.81 to 76.78 in Ethrel 100 ppm and MH 15 ppm. Similarly, ratio of leaflet number and twig diameter also found maximum in control (41.90) than PGRs treated plant. Ethrel 100 ppm exhibited the least leaflet and twig diameter ratio (25.70) which is closely followed by Ethrel 150 ppm (27.63), MH 25 ppm (28.05) and MH 20 ppm (28.69).

Relationship of twig growth, leaflet number with emergence of pure panicle and fruit yield

Correlation study between ratio of twig length and twig diameter with emergence of pure panicle (r = -0.81, R^2 = 0.66) and fruit yield (r = -0.51, R^2 = 0.26) showed linear negative relationship which indicated that emergence of pure panicle and fruit yield in litchi dependent on the twig growth and maturity. The coefficient of determination (R²) indicated that 66% of the total variation in pure panicle emergence can be explained by ratio of twig length and twig diameter (Fig.1 and 2). Similarly, the slope of regression line was found moderately negative for ratio of leaflet number and twig diameter with emergence of pure panicle and fruit yield with their corresponding value of correlation coefficient and coefficient of determination (r = -0.65, $R^2 = 0.42$) and fruit yield (r = -0.71, $R^2 = 0.50$) (Fig.3) and 4).

Effect on panicle emergence

Panicles or terminal inflorescences in litchi are initiated in dormant apical buds on stem that developed vegetative from lateral buds. Foliar application of PGRs significantly influenced the panicle emergence and fruit vield in junior litchi trees. All the PGRs treated twig showed more contribution towards emergence of pure panicles than control. Ethrel 150ppm expressed highest emergence of pure panicle (91.67%) with least mixed (8.33%) and no leafy panicle which was closely followed by ethrel 100ppm with 86.67% pure panicle, 11.67% mixed and leafy 1.67% flushes. However, the untreated plant showed lowest percentage of pure panicle (55%) and highest leafy panicles (28.33%) (Table 1 & Fig. 5). These results are in agreement with the findings of Kumar et al. (5) and Mandal et al. (7) who reported that application of ethrel proved to be the most effective for flowering and fruit induction in litchi. Growth promoting substance such as Ethephon when used as a foliar spray has been reported to be beneficial for floral initiation and inflorescence development in longan (Qiu *et al.*, 13). Fewer number of flowering panicles in untreated plant is might be due to continuous flushes leads to partial shoot maturity which ultimately resulted into poor flowering emergence and less yield.

Relationship of pure panicle with fruit yield

Results indicated that fruit yield in litchi showed positive and moderately strong correlation with emergence of pure panicle (Fig.6). When data was plotted on a scatter diagram, the slope of regression line was positive ($r = 0.71, R^2 = 0.51$). The coefficient of determination (R^2) indicated that 51% of the total variation in fruit yield can be explained by emergence of pure panicle.

Treatments	Twig	Twig	No. of	Twig	Leaflet	Types of panicle emergence			Yield
	dia. (cm)	length (cm)	leaflet/ twig	length: twig dia. ratio	No.: twig dia. ratio	Pure	Mixed	Leafy	(kg/ plant)
GA ₃ 25 ppm	0.48	33.80	13.73	71.16	28.89	68.33	15.00	16.67	35.00
GA ₃ 50 ppm	0.46	34.37	14.21	74.71	30.88	68.33	20.00	11.67	38.67
GA ₃ 75 ppm	0.51	36.40	14.88	72.07	29.47	66.67	20.00	13.33	47.85
Ethrel 100 ppm	0.49	31.44	12.47	64.81	25.70	86.67	11.67	1.67	53.33
Ethrel 150 ppm	0.47	30.80	12.85	66.24	27.63	91.67	8.33	0.00	52.50
NAA 15 ppm	0.44	31.58	14.82	72.60	34.07	68.33	18.33	13.33	29.00
NAA 25 ppm	0.45	30.07	17.75	66.82	39.43	71.67	20.00	8.33	39.67
NAA 40 ppm	0.46	30.23	16.05	66.44	35.27	76.67	13.33	10.00	43.33
MH 15 ppm	0.40	30.33	14.04	76.78	35.53	65.00	28.33	6.67	30.00
MH 20 ppm	0.42	29.93	11.91	72.11	28.69	71.67	16.67	11.67	30.00
MH 25 ppm	0.42	28.78	11.78	68.52	28.05	76.67	20.00	3.33	46.67
Control	0.41	38.32	17.18	93.45	41.90	55.00	16.67	28.33	25.00
CD (P= 0.05)	0.06	4.67	3.36	-	-	5.83	7.58	5.56	14.37

Table 1: Effect of PGRs on vegetative, reproductive and yield performance of litchi cv. Shahi.

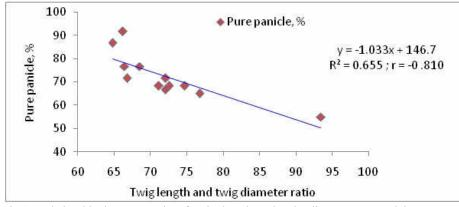


Fig.1: Relationship between ratio of twig length and twig dia. vs pure panicle

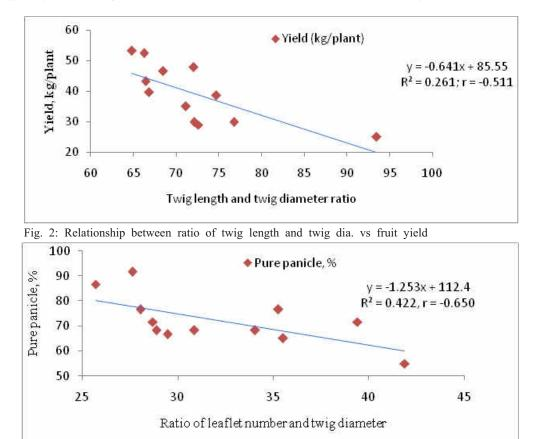
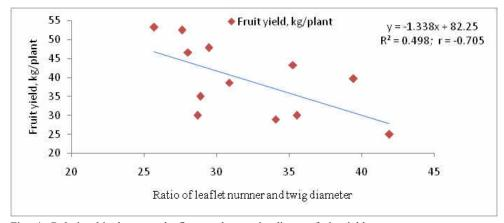


Fig. 3: Relationship between leaflet number: twig dia. vs pure panicle





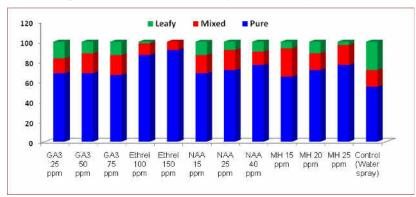


Fig. 5: Effect of PGRs on type of panicle emergence in litchi cv. Shahi

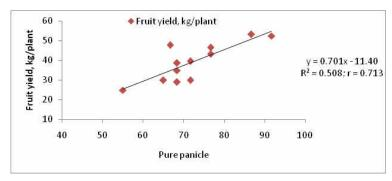


Fig.6: Relationship between pure panicle and fruit yield

Effect on fruit yield

The highest fruit yield (53.33 kg/plant) was obtained in the plant treated with ehtrel 100ppm which is followed by ehtrel 150ppm (52.50 kg/plant), GA₃ 75ppm (47.85 kg/plant) and MH 25ppm (46.67 kg/plant). The lowest fruit yield (25.0 kg/plant) was recorded in untreated plant (Table 1). The highest fruit yield in ethrel treated plant is due to emergence of more number of pure panicle that contributed to more fruit bearing per twig.

REFERENCES

- Gomez, A. A. and Gomez, K. A. (1984). Statistical Procedures for Agricultural Research. John Wiley & Sons Inc, New York p, 680.
- Kumar, A., Pandey, S. D., Patel, R. K., Srivastava, K. and Nath, V. (2014a). Studies on feasibility of intercropping under litchi based cropping system. *The Ecoscan.* Spl. Issue, **5** : 101-109.
- Kumar, A., Pandey, S.D., Nath, V., Rai, R.R. and Patel, R.K. (2014). Role of plant growth regulators in litchi production. http://www.biotecharticles.com
- Kumar, A., Srivastava, K., Patel, R. K. and Nath, V. (2014c). Management of litchi fruit borer and litchi litchi mite using bio-rational approaches under subtropics of Bihar. *The Ecoscan.* Spl. Issue, 6: 283-287.
- Kumar, A., Pandey, S.D., Patel, R.K., Singh, S.K., Srivastava, K., and Nath, V. (2015). Induction of flowering by use of chemicals and cincturing in 'Shahi' litchi. *The Ecoscan.* Spl. Issue, **7**: 493-496.
- Kumar, A., Pandey, S.D. and Rai, R. R. (2013). Intercropping of vegetables with pre-bearing litchi plants in relation to profitable and sustainable production system. *Veg. Sci.* **39** : 128-131.
- 7. Mandal, D., Sarkar, A. and Ghosh, B. (2014). Induction of flowering by use of chemicals and

cinturing in 'Bombai' litchi. In IV Intern. Sympo. on Lychee, Longan and Other Sapindaceae Fruits. DOI: 10.17660/Acta Hortic.2014.1029.32.

- Menzel, C. M. and Simpson, D. R. (1995). Temperature above 20 Deg. C reduce flowering in lychee (*Litchi chinensis* Sonn). *J. Hort. Sci.*, **70**: 981-987.
- Mishra, D. S., Kumar, P. and Kumar, R. (2012). Effect of GA₃ and BA on fruit weight, quality and ripening of Rose Scented litchi. *HortFlora Res. Spectrum.* 1(1): 80-82.
- Pandey, S. D., Kumar, A. Patel, R. K., Rai, R. R. and Nath, V. (2015). Influence of planting densities on plant growth, yield and quality of litchi cv. Shahi. *The Ecoscan. (Spl issue)* 7 : 397-401.
- Patel, R.K., Singh, A., Deka, B. C, and Ngachan, S.V. (2008). *Handbook of Fruit Production*. Published by Director, ICAR Research Complex for NEH Region, Meghalaya.
- Patel, R.K., Meitei, S.B., Kumar, A., Srivastava, K., Deka, B.C., Deshmukh, N.A. and Verma, V.K. (2014). Effect of leaf and fruit thinning on yield and quality of peach cv. Flordasun. *The Ecoscan.* 6 (Spl. Issue): 467-471.
- Qiu, J. D., Luo, X. Z. and Wu, D. Y. (2000). Regulation of flower bud differentiation in longan. 1st International Sympo on *Litchi and Longan, Guangzhou, China,* 19-23 June, 2000. 10.17660/ Acta Hortic.2001.558.32.
- Yadav, L. P. (2012). Effect of growth retardants on floral biology, fruit set and fruit quality of Cape gooseberry (*Physalis peruviana* L.). *Amer. J. Plant Physio.* 7: 143-148.
- Zhang, W. S., Gong, Y. Z., Shen, W. L., Yong, W. S. and Duan, Z. S. (2002). Effect of spraying PP333 for modulating the blossom period. *China Fruits.* 4: 30-31.

Citation : Kumar A., Pandey S.D, Purbey S.K., Patel R.K. and Nath V. (2016). Effect of growth regulators on shoot maturity, flower induction and yield of litchi cv. Shahi. *HortFlora Res. Spectrum*, **5**(1) : 12-16.