Implementation of lean manufacturing in a food enterprise

(Implementación de manufactura esbelta en una empresa alimenticia)

Jorge Viteri Moya¹, Edison Matute Déleg¹, Cristina Viteri Sánchez¹, Nadya Rivera Vásquez¹

Abstract:

The current industrial competitiveness requires companies to adopt better production methodologies, in order to reduce costs and maximize profits. This is where the adoption of lean manufacturing culture in organizations can generate changes in mentality that focus on free trade of all types of waste, without neglecting the quality. This research aimed to implement the thinking and principles of this philosophy in a food processing company to use resources efficiently, reduce costs and generate higher profits. More than performing a process map and detailed description of key operational processes, three tools of lean manufacturing were used. With 5s was established a clean and orderly work, with the tool just in time waste of different nature including cycle time production decreased; and with VSM the value chain and the new way of working was plotted, without waste.

Keywords: Lean Manufacturing; process; value; waste; production.

Resumen:

La competitividad industrial actual exige a las empresas adoptar mejores metodologías de producción, con el fin de reducir costos y maximizar beneficios. Es ahí donde la adopción de la cultura de manufactura esbelta en las organizaciones logra generar cambios de mentalidad que se enfoquen en el operar libre de todo tipo de desperdicios, sin dejar de lado la calidad. Esta investigación tuvo por objetivo implementar el pensamiento y principios de esta filosofía en una empresa procesadora de productos alimenticios para usar los recursos de forma eficiente, reducir costos y generar mayores ganancias. A más de la realización de un mapa de procesos y la descripción detallada de los procesos operativos clave, se emplearon tres herramientas de manufactura esbelta. Con 5s se estableció un lugar de trabajo limpio y ordenado, con la herramienta justo a tiempo se eliminaron desperdicios de diversa naturaleza entre ellos se disminuyó el tiempo de ciclo de producción y con VSM se graficó la cadena de valor y la nueva manera de trabajar de la empresa, sin despilfarros.

Palabras clave: Manufactura Esbelta; proceso; valor; desperdicio; producción.

¹ Universidad Tecnológica Equinoccial, Quito-Ecuador, ({jviteri, edison.matute, cristina.viteri, nrivera} @ute.edu.ec)

1. Introduction

The continuous effort to reduce and eliminate waste leads to maximize productivity, understood as the ability to use rationally and optimally available resources: human, natural, material, financial, scientific and technological involved in the generation of value to provide goods and services that meet the needs of interested parties or stakeholders (Cabrera, 2014).

To measure productivity should relate the units produced with the inputs used for a specific type of work. Every system is perfectible so it is possible to increase productivity; for this purpose it can be reduced the resources used while maintaining the same output, another scenario is increasing outputs while resources remain constant. It is important to say that there can be a combination of both approaches (Fernández, 2010).

Lean manufacturing had its inception in Japan after World War II. Taichii Ohno and Shigeo Shingo developed a new production system for the car company Toyota, this unified system of high productivity and superior quality was known as the Toyota Production System (Krajewsky, Ritzman, & Malhotra, 2008).

In 1990, James Womack published a book called "the machine that changed the world", here the phrase "lean manufacturing" was mentioned as the first time, since then, the concept has been universally accepted (Dailey, 2004). The adoption of Lean practices has been spread in industries at all levels (Galindo & Villasenor, 2011).

The main objective of lean manufacturing is the implementation of a continuous improvement philosophy that allows organizations to reduce costs, improve processes and eliminate waste to increase customer satisfaction, improve quality, create more efficient machines and labor without reducing the profit margin. Obviously if there is a high percentage of waste in a production process, there is a great opportunity for improvement (Rajadell & Sánchez, 2010).

The manufacturing enterprise of this research belongs to the food industry, its processes are not standardized and documented, in the production phase was identified the presence of different types of waste that preclude the efficient work and it does not rely on management models that will raise their competitiveness and profitability.

On the other hand there is difficulty in calculating the quantities of raw materials employed and its performance related to the units produced as they do not have records of incoming and outgoing material, this creates ignorance of profits generated and the monetary value that is lost in waste of material and time.

Lack of planning, organization and control of the production system generate waste of resources of all kinds and little use of human talent available (Viteri, 2015).

If this situation continues the company will generate losses due to the low productivity and competitiveness in the sector in which it operates, the implementation of the principles and ideas of the lean manufacturing philosophy contribute to the promotion and practice of efficient and free of waste work at each stage of the production process in order to generate savings of money and higher production and incomes.

2. Materials and Methods

The type of research used was exploratory, since it was necessary to observe the organizational environment and its internal functional structure. Descriptive technique and experimental research was applied to analyze the processes and parts that make up the enterprise; besides it was employed the method analytic / systemic, studying stages of the production system in a holistic way.

The first step was to define the activities carried out within the enterprise and their interrelations, it was identified not only those related to the core operations of the production process but also the strategic and support ones by means of a process map.

It was detailed the activities of the operational processes that transform raw material, these were documented as follows:

- Identification of all the activities performed in the process, in the order they are executed.
- Verification of human resources involved in each activity.
- Determination of the symbolism established for each activity (operation, inspection, transportation, and storage expected).
- Measurement and record of process time.
- Communication with all interested parts.

Moreover, there are fourteen tools attached to the philosophy of lean manufacturing, to carry out this work it was applied three of them: 5 S, just in time and value stream mapping (VSM), they are presented in Table 1.

The first Lean tool used was 5 S, authored by Hiroyuki Hirano and refers to the creation and maintenance of cleaner work areas, more organized and safer (Cantú, 2011). Encourages group

participation of all involved in the process, which improves working environment and productivity (King, 2005). Figure 1 shows the five issues addressed in this paper.

Lean Manufacturing Tools						
Results	Delivery	Quality	Security	Inventory reduction	Resource allocation	Reduced cycle time
5 S	Х	Х	Х	Х	Х	Х
Just in time	Х	Х		Х	Х	Х
Continuous flow	Х	Х	Х	Х	Х	Х
Standardized work	Х	Х	Х		Х	Х
Foolproof	Х	Х	Х	Х		Х
Total Productive Maintenance (TPM)	Х	Х	х		х	х
Value Stream Mapping (VSM)	х	Х	х	x	х	х
Leveling (Heijunka)	Х	Х		Х	Х	Х
Cellular manufacturing	Х	Х	Х	Х	Х	Х
Visual check	Х	Х	Х		Х	Х
Reduction assembly	Х			Х	Х	Х
Kaizen	Х	Х	Х	Х	Х	Х
Pull / Kanban	Х	Х		Х	Х	Х
ТАКТ	Х			x	х	х

Table 1. Matrix for the use of Lean Tool (Garro, 2007)

* All tools contribute to cost reduction



Figure 1: The 5 S (Bauer & De Zarraga, 2012).

5 S methodologies was applied in each of the activities of the transformation of raw materials, and as a reference was taken the procedure performed by Galgano (2004), presented in Table 2.

Phase	Methodology	Tools
Seiri (Sort)	-Identify the area of	-Posters
	intervention	-Records
	-Define separation criteria	
	-Separate physically useful	
	from useless material	
Seiton (Set in order)	-Define the frequency and the	- Color signals
	optimum amount of use	- Codes
	-Code objectives	
	-Identify the position of each	
	target clearly	
Seiso (Scrub)	-Define optimum operating	- Checklist of cleanup
	conditions	activities
	-Clean and inspect machines	-Cleaning records
Seiketsu (Standardize)	-Define operating standards	-Procedures
Shitsuke (Self-discipline)	-Define benchmarks	-Visual Procedures
	-Make regular checks of the areas	-Check list

Table 2. Tools and methodologies of the 5 S

The next step was the application of just in time, this industrial philosophy was born as a result of the precept to reduce waste of all production processes, from procurement of raw materials to the finished product distribution (Muñoz, 2009). The JIT operation seeks to achieve high-volume production, using minimal inventories, guided by actual demand (Chase, Jacobs, & Aquilano, 2007) is guided.

The JIT philosophy was applied to detect processes that do not add value to the company, through the analysis of the seven types of waste: excess of inventory, unnecessary movements, timeouts, transport, inappropriate processes, defects and overproduction; besides considering the financial performance and human talent.

Lean manufacturing defines precisely the added value to products through the manufacturing process (Kamauff, 2010). The last lean tool used was the value stream mapping (VSM), which is a highly structured methodology for drawing flowcharts to represent the sequence of activities that an organization performs to meet the customer requirements and includes a dual flow of information and necessary resources translated in cycle times and waits (Martin & Osterling, 2014).

The VSM is a systemic tool that allows seeing the set of all processes that add value, not only helps to identify the waste but the origin. It is a great analysis tool, provides the basis to plan the implementation of lean manufacturing and helps to design how it should behave the entire production flow (Ruíz, 2007).

In order to plot both the current and proposed VSM it was used the corresponding symbols of that method, and it was followed the next procedure of Martin and Osterling (2014):

- Icons of supplier, customer and production control were designed and customer requirements were entered.
- Production was calculated.
- Boxes of processes were added in sequence, from left to right.
- Communication arrows were plotted and it was written down methods and frequencies.
- The symbols and the number of operators were established.
- Sites of inventory and demand levels were determined.
- Cycle time of total value added was calculated and the total processing time.

3. Results and Discussion

In a global way through a process map, it could be determined operational processes or called value chain; furthermore the strategic and support processes that take place in the enterprise.

The use of the graph in Figure 2 seeks to highlight the intention to work using process management and focus on the customer who defines the product requirements and on the back the company makes every effort to meet their expectations.

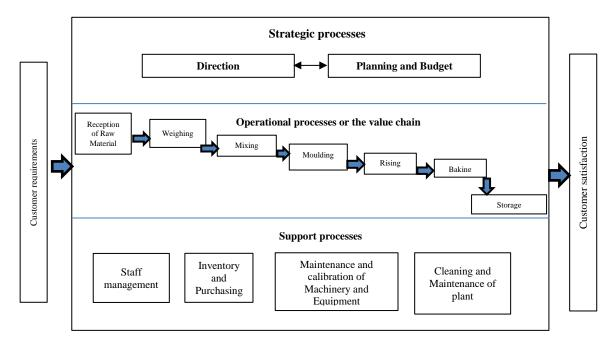


Figure 2: Processes map of the enterprise.

Figure 3 shows a detailed description of the operations involved in the transformation of raw material set at the factory to obtain the finished product, further describes the material and human resources involved in the production process; as well as the runtime and the respective control registers for each operation.

-	ses of the production sy		T .			- ···
İTEM	Activity	Symbol	Description	Registration	Time (min)	Responsible
1	Selection of materials	\bigcirc	Make the order of the materials and supplies needed	Log sheet of materials and supplies used	5	Operator 3
2	Reception of material	\bigcirc	Receive the requirement and perform inspection	Check list	5	Operator 3
3	Mixing	\bigcirc	Mix raw material according to formulation	Mixer usage record	5	Operator 1 and 2
4	Transport to the place of moulding		Transport the mass to the moulding tables	Operations Checklist	6	Operator 1 and 2
5	Repose		Repose dough for 10 minutes	Operations checklist and time outs record	10	Operator 1 and 2
5	Cut and moulding	\bigcirc	Round pieces of bread	Operations Checklist	10	Operator 1 and 2
6	Repose		Repose the dough	Operations checklist and time outs record	5	Operator 1 and 2
7	Leavened	\bigcirc	Place the dough portions in the leavened chamber	Operations checklist and time outs record	60	Operator 1 and 2
8	Baked	\bigcirc	Place the pieces of dough in the oven at 220 °C for 20 minutes	Operations checklist and time record	20	Operator 1 and 2
9	Cooling		Remove breads from oven and place on the tables	Checklist of operations and time recording	10	Operator 1 and 2
10	Storage		Store breads at designated locations	Operations Checklist	4	Operator 3

After defining the various processes of the production system, culture 5 S was established, the results obtained after implementation were the next:

- **Sort:** signs and posters were designed to place the tools used in the production area. Thanks to this it was possible to identify several objects that are not used and others that needed to be placed in a suitable location.
- Set in order: all the elements of production were organized and ordered according to codes and delimited areas with different colors.
- Scrub: cleaning responsibilities were assigned to the people that work in each area and records that verify compliance of cleaning schedules were designed.

- **Standardization:** each of the processes used to clean and organize each area of production of bread were documented and standardized.
- **Self-discipline:** This item was performed by putting up posters encouraging the personal growth. Motivational talks and training were also developed, where the commitment of each of the workers to the change in mentality was consolidated. Besides responsibilities were assigned and it was implemented an incentive system that rewards compliance.

To implement just in time, various wastes were identified, Figure 4 shows the results obtained.

Excess inventory	 Overproduction problems were evident, because it has placed little emphasis on product sales management. Excess inventory of work in process was presented which hindered the flow of the production process.
Movements	• Three people were identified in the production area. Although each has established its position, the endeavors of the operator 1 and 2 are not specified, causing unnecessary accumulated movements at the time each worker has to perform an activity.
Mechanical failure	 Enabled machines, because the maintenance is performed in long periods of time.
Timeouts	• Surcharge of work to the operator 1, who is responsible for transferring the material to the weighing and mixing that do not arrive on time, causing that the operators and the machines do not work at full capacity.
Materials and Resources	 The materials used in production at the time of entering the mixing machine they spill, causing waste of resources.
Transport	 There is no transportation registers of finished work to the place of sale

Figure 4: Waste within the company

Towards the end of the process, actions were taken to strengthen the achieved situation after the improvements implemented by acting on the causes of the problems to avoid repetition and through documental control they are registered to standardize the processes.

The preliminary situation of the production system and the proposal to employ principles of Just in Time can be seen in the VSM graphs of Figures 5 and 6 respectively.

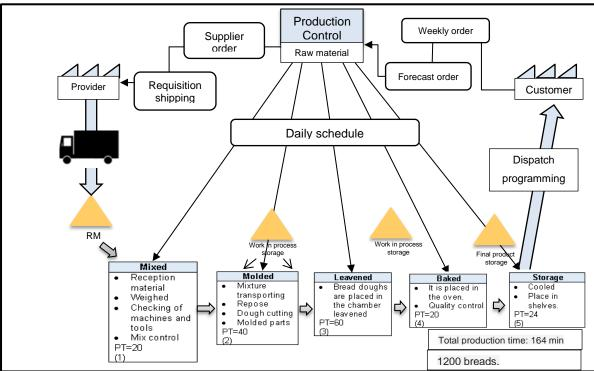


Figure 5: VSM the initial state of the company

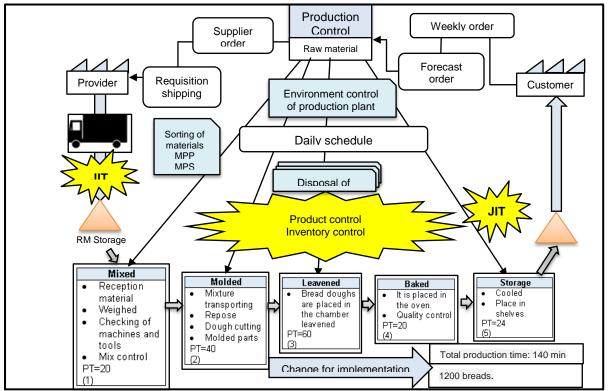


Figure 6: proposed VSM for the company

Table 3 shows the improved time of 24 minutes in the entire production cycle, after implementing the methodology 5 S and after eliminating all ways of waste and excess of inventory thanks to principles of JIT in the process of transforming raw materials.

Table 3:	Improving ti	me in the	production cy	cle
----------	--------------	-----------	---------------	-----

Processes	Earlier times	Current time	Improved time
	(minutes)	(minutes)	(minutes)
Transformation of raw material	164	140	24

When comparing the results after the implementation of lean manufacturing philosophy with the advantages established by Cuatrecasas (2011) in his investigations, the following was obtained:

- Reduction of 24 minutes in the production process, by eliminating inventory of work in process, and improvement of organization, allowing greater fluidity in the production cycle and a more technical and shorter schedule for a better control.
- Balance durations in each section or process line.
- Reduction of absenteeism, thanks to the training proposal.
- Reduction of waste of resources during the productive process.
- Standardization of procedures.
- Determination of cycle times and adaptation to demand.
- Elimination of stored materials that do not add value.

All the benefits discussed above in the first three months resulted in process effectiveness, efficient use of resources and consequently an increase in sales. The monetary calculation of benefits after the implementation of lean manufacturing was \$9,200; it was obtained thanks to savings on the adquisition of raw materials, elimination of work in process inventory, delivery at time and more orders, therefore higher volume of production and sales.

Finally, the cost of implementation of lean manufacturing, which includes staff training, standardization of processes, maintenance of machines and logistics was \$ 5,400.

Table 4 shows the cost benefit that weighted estimated costs against the benefits (Horngren, Sundem, & Stratton, 2006). It was obtained by dividing the profits for the total cost of implementing lean methodology; the result of this operation was 1.7 which means that for every dollar invested it was obtained a profit of 70 cents, so that the investment was justified.

Details	Quantity
Benefits	\$9,200
Cost to implement	\$ 5,400
Cost-benefit	1.70

Table 4: Cost / benefit

Enfoque UTE, V.7-N.1, Mar.2016, pp.1 - 12

By using Lean philosophy, benefits that directly affect the value chain were achieved. Time reduction was effective, staff became more proactive and participatory, and activities that do not add benefits for the company and customers were eliminated, therefore with the implementation of the lean manufacturing culture the company is competitive in the long term.

4. Conclusions and Recommendations

4.1. Conclusions

The Lean tools can be adopted and configured to every kind of business according to their needs. They are not only techniques used in large enterprises, but also can be applied to micro and small enterprises with favorable economic results.

By applying Lean and eliminating different types of waste could get a reduction of 24 minutes in the total production cycle.

Lean production promotes the full potential, abilities, skills and commitment of human talent in the company, at the same time reaffirms the necessity of working by processes and focus on customer.

The implementation of lean manufacturing cost the company \$ 5,400 while profit was \$ 9,200, therefore it is possible to say that for every dollar that the company spent on implementing Lean methodology generated a return of \$ 0.70.

4.2. Recommendations

It is recommended to use quality management models based on international standards. It is also advised to incorporate statistical tools for production control.

Generate training programs for members of the organization, so that versatility is obtained, that is to say staff is trained to perform different tasks; this will contribute to the flexibility of the system and promote higher levels of participation and motivation.

Maintain commitment and ongoing involvement of high direction in terms of continuous improvement, so that participative leadership is established by using the principles of Lean Manufacturing.

Bibliography

- Baguer, Á., & De Zarraga, M. (2012). Dirige, manual de conceptos prácticos y necesarios para la gestión empresarial. Madrid : Díaz de Santos.
- Cabrera, R. (2014). Manual de Lean Manufacturing . México: TPS.
- Cantú, H. (2011). Desarrollo de una cultura de calidad. México: McGraw Hill.
- Chase, R., Jacobs, R., & Aquilano, N. (2007). Administracioón de la producción y operaciones para una ventaja competitiva. México: McGraw-Hill.
- Dailey, K. (2004). Manual de entrenamiento de manufactura esbelta para el empleado. Estados Unidos de América: DW Publishing .
- Fernández, R. (2010). La mejora de la productividad en la pequeña y mediana empresa . Alicante : Editorial Club Universitario .
- Galgano, A. (2004). Las tres revoluciones, caza del desperdicio: doblar la productividad con la "Lean Production". Madrid : Díaz de Santos .
- Garro, E. (2007). El curso de entrenamiento de manufactura lean . Estados Unidos de América : Running Lean .
- Horngren, C., Sundem, G., & Stratton, W. (2006). Contabilidad Administrativa . México: Pearson Educación .
- Kamauff, J. (2010). Manager's guide to operations management. New York: McGraw-Hill.
- Krajewsky, L., Ritzman, L., & Malhotra, M. (2008). Administración de operaciones. México: Pearson Educación.
- Martin, K., & Osterling, M. (2014). Value Stream Mapping . Estados Unidos de América : Shingo Institute .
- Muñoz, D. (2009). Administración de operaciones, enfoque de administración de procesos de negocios . México : Cengage Learning .
- Rajadell, M., & Sánchez, J. (2010). Lean Manufacturing: la evidencia de una necesidad. Madrid : Díaz de Santos .
- Rey, F. (2005). Las 5S orden y limpieza en el puesto de trabajo . Madrid : FC Editorial .
- Ruíz, P. (2007). La gestión de costes en lean manufacturing . La Coruña : Netbiblo.
- Villaseñor, A., & Galindo, E. (2011). Manual de Lean Manufacturing. Monterrey: Limusa.
- Viteri, J. (2015). Gestión de la producción con enfoque sistémico. Quito: Universidad Tecnológica Equinoccial.