# Post Operative Pain Relief: Comparison of Transdermal Diclofenac Patch with Intra Muscular Diclofenac Injection

Dinesh Govinda Rao<sup>1,\*</sup>, Ravikumar GV<sup>2</sup>, Akshay BR<sup>3</sup>

<sup>1</sup>Assistant Professor, Dept. of Anaesthesiology, <sup>2</sup>Associate Professor, Dept. of Surgery, <sup>3</sup>Junior Resident, MMC & RI, Mysore

## \*Corresponding Author:

E-mail: dineshgovindarao@gmail.com

#### Abstract

**Purpose of study:** This study was done to evaluate transdermal diclofenac patch as pre-emptive analgesic in providing post-operative analgesia in Hernia correction surgeries, compared to intramuscular diclofenac injection.

**Methodology:** The study was cross sectional by using questionnaire in 60 healthy adult subjects of either sex undergoing Hernia correction surgery under spinal anaesthesia. The subjects were assigned into two groups (Group DI and Group DP) by computer generated randomization table to receive intramuscular diclofenac 75mg or transdermal diclofenac patch 100mg immediately after spinal anaesthesia. The patients were monitored for pain at 2,6 and 12 hours post-operatively using Visual Analogue Scale. Duration of analgesia and request for rescue analgesic (Tramadol 2mg/kg) were noted in both the groups. The study ended when patients had a VAS > 8 or at first request for analgesic.

Results: The mean duration of analgesia in group DI was 8.9±2.16 hours and in the group DP was 10.28±2.54 hours.

**Conclusion:** Preoperative application of single dose of transdermal diclofenac patch 100mg provides prolonged analgesia compared to single dose of intramuscular diclofenac 75 mg for acute post-operative pain, without any significant side effects.

Key words: Transdermal Diclofenac, IntraMuscular Diclofenac, Post operative pain relief, Hernia surgeries

Access this article online	
Quick Response Code:	Website:
黑彩歌剧	www.innovativepublication.com
	<b>DOI:</b> 10.5958/2394-4994.2016.00013.5

# Introduction

Post operative pain is a unique and common form of acute pain. Although ample evidence indicates than an efficacious post operative pain treatment reduces patient morbidity and improves patient outcome, recent studies demonstrate that about 50-70% of patients experience moderate to severe pain after surgery indicating that post operative pain remains poorly treated. The management of post operative pain is an essential and integral part of care given to the patient that assumes an important role in transition from the recovery unit to the home environment<sup>1,2</sup>.

Peripheral tissue injury as seen in post operative patients provokes two kinds of modification in the responsiveness of nervous system- peripheral sensitization and central sensitization resulting in an overall hypersensitivity state in the post operative period. Prevention and establishment of this hypersensitivity state could lead to reduced post operative pain, which forms the basis of pre-emptive analgesia<sup>3,4</sup>. Opioids have been administered for hundreds of years to allay anxiety and to reduce the pain associated with surgery. Though they are very useful in relieving post-operative pain, they are

associated with many side effects.<sup>5</sup> There is a need to reduce peri-operative opioid consumption<sup>6,7.</sup>

Non-steroidal anti-inflammatory drugs exert anti-inflammatory and analgesic effects through the inhibition of prostaglandin synthesis, by blocking the activity of cyclo-oxygenase8,9. They have been shown to have opioid sparing effects 10,11,12. Diclofenac is a well established non- steroidal anti-inflammatory agent but the commonly used intramuscular route is associated with patient resentment, pain on injection, peak to trough variability. The transdermal route of diclofenac delivery, which is recently introduced in India appears to be an attractive alternative in view of better patient acceptance, avoidance of first pass hepatic metabolism, sustained absorption and bio-availability and reduced incidence of systemic side effects. However due to its prolonged onset time, it may not be useful for treatment of acute pain but can be used as pre-emptive analgesic to reduce post-operative pain.

The advantages of transdermal diclofenac patch over the orally administered drug are evaluated in acute blunt injuries, sports injuries<sup>13</sup>, osteoarthritis<sup>14</sup>etc, but pre-emptive use of transdermal diclofenac patch in reducing post- operative pain has not been much studied. Hence the present study was undertaken in patients undergoing elective lower abdominal surgery like hernia repair, under spinal anaesthesia with an objective to evaluate the efficiency of transdermal diclofenac patch against the routinely used intramuscular diclofenac injection for post-operative pain relief.

# Subjects and Methods

The present prospective randomised clinical study was conducted in a teaching hospital attached to a medical college to evaluate transdermal diclofenac patch as pre-emptive analgesic compared to intramuscular drug in providing post-operative pain relief. Institutional ethical committee approval was taken. Data was collected in pre-tested proforma meeting the objectives of the study.

*Inclusion Criteria:* Normal adult patients of either sex between 20-60 years admitted for hernia correction surgeries done under spinal anesthesia.

#### **Exclusion Criteria:**

- 1. Pregnant females.
- 2. Patients posted for emergency surgeries.
- Patients with co-morbid diseases like diabetes, hypertension, neurological, psychiatric or neuro-vascular disorders.
- Patients having absolute contra indication for spinal anesthesia like raised intra cranial pressure, severe hypovolemia, bleeding diathesis and local infection.

Adult subjects in the age group between 20 years and 60 years of either sex belonging to ASA class I and class II posted for elective hernia repair surgeries without any co-morbid diseases are grouped randomly by computer generated numbers into 2 groups with 30 patients in each group.

**Group D I:** received intramuscular injection of diclofenac 75mg after giving spinal anesthesia at the beginning of the surgery.

**Group D P:** received a transdermal patch of diclofenac 100mg after giving spinal anesthesia at the beginning of the surgery.

Pre-operative assessment was done for each patient and written informed consent was taken. All the patients were pre-medicated on the night before surgery with Tablet Ranitidine 150mg and Tablet Alprazolam 0.5mg. Monitoring was done using multi parameter monitor having pulse oximetry, ECG, NIBP and SPO2. Intra venous fluids were administered through an 18G intra venous cannula. Under aseptic precautions, with the patient in the lateral position, lumbar puncture was performed by the consultant anesthesiologist at the level of L3 – L4 through a midline approach using 25G Ouincke spinal needle and 3 ml of bupivacaine 0.5% heavy was injected after confirmation of needle tip in the subarachnoid space by free and clear flow of CSF. Subjects were made to lie down in the supine posture immediately with the table kept flat horizontally and supplementary oxygen was given.

After confirming the adequate level of sensory blockade for surgery, (level of 10<sup>th</sup> thoracic dermatome at the level of umbilicus) after spinal anesthesia, transdermal diclofenac patch was applied on lateral aspect of contra lateral thigh in patient in GROUP DP and intramuscular diclofenac 75mg (3ml) was injected

in the contra lateral gluteal region in the patients in GROUP DI.

The following parameters are noted,

- 1. Time of administration of spinal anesthesia
- Time of beginning of surgery
- 3. Time of administration of study drug and route

All subjects were monitored during the surgery and peri operative period till complete sensory and motor recovery employing multi parameter monitors which displays heart rate, systolic blood pressure (SBP), diastolic blood pressure (DBP), mean arterial pressure (MAP), ECG and SPO2 (star plus of Larsen and toubro ltd, India). In the post operated period, all the patients in both the groups were assessed for pain at 2<sup>nd</sup>, 6<sup>th</sup> & 12<sup>th</sup> hours post operatively. Patients were asked to assess their post-operative pain on a visual analog scale using different facial expressions to grade the severity of pain from a scale of 0-10 where score 0 represents a very happy patient with no pain and score 10 representing hurting as much as we can imagine.

At any time during the study, if visual analog scale is more than or equal to 8, then an intramuscular injection of tramadol 2mg /kg was administered as a rescue analgesia, and the study ended. The time at which rescue analgesia is given is noted.

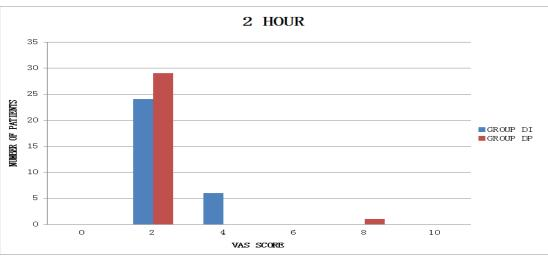
# Statistical Analysis

The pilot study sample statistics revealed that the required sample size in each group was 13 subsets to detect a difference in average time to first analgesic time as small as 3.35 times. The level of significance and power of the study were fixed as  $0.05(\alpha)$  and  $0.9(1-\beta)$ . The sample size was increased by more than two fold to avoid the skewness of the primary outcome (time to first analgesic) with the possibility of existence of censored data. Now the sample size was 30 subsets in each group.

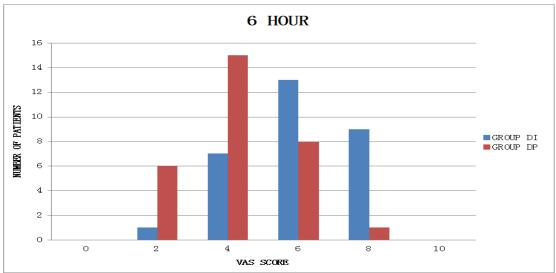
Data was entered in excel format and analysed using SPSS version 17, descriptive statistics like frequency, proportions were calculated. Associations between 2 groups was done using Mann-Whitney U test.

#### Results

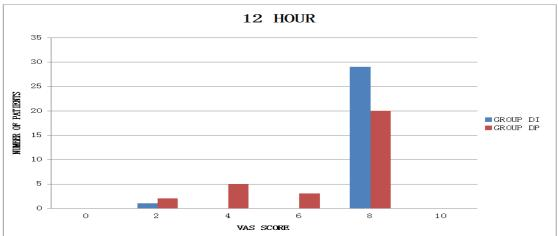
Both the groups (Group DI and group DP) were comparable with respect to age and sex distribution. The mean age in group DI was 46.06±13.14 years while that in group DP was 45.36±13.07. The youngest subject in group DI was 22 years and Group DP was 21 years and oldest subjects in both the groups were of 59 and 59 respectively. The diagnosis and type of surgeries in both groups were similar(unilateral inguinal hernia and incisional hernia). The mean duration of post-operative analgesia in Group DI was 8.91±2.16 hours and in Group DP was 10.28±2.54 hours which shows statistically significant difference between Group DI and Group DP and p value was 0.000 by using Mann-Whitney u test.



In Group DI, at two hours post-operatively, 24 subjects had a VAS of 2 and 6 subjects had a VAS of 4. In group DP, at two hours post operatively, 29 subjects had a VAS of 2 and 1 subject had a VAS of 8.



In Group DI, at six hours post-operatively 1 subject had a VAS of 2, 7 subjects had a VAS of 4, 13 subjects had a VAS of 6 and 9 subjects had a VAS of 8. In group DP, at six hours post operatively 6 subjects had a VAS of 2, 15 subjects had a VAS of 4, 8 subjects had a VAS of 6 and 1 subject had a VAS of 8.



At twelve hours post-operatively, in Group DI, 1 subject had a VAS of 2 and 29 subjects had a VAS of 8. In group DP, at twelve hours post operatively 2 subjects had a VAS of 2, 5 subjects had a VAS of 4, 3 subjects had a VAS of 6 and 20 subjects had a VAS of 8.

# Discussion

Acute pain in the perioperative setting is defined as pain that is present in a surgical patient because of pre-existing disease, the surgical procedure or a combination of disease related and procedure related sources<sup>15</sup>. Traditionally opioids have been the main-stay of acute postoperative pain management. They provide excellent analgesia. However they are not suitable for treatment of somatic pain due to peripheral tissue injury. They are also associated with adverse outcomes like respiratory depressions, cardiovascular depressions, post-operative nausea and vomiting, impairment of bowel function, urinary retention, pruritus etc.

Hence there is a need to reduce perioperative opioid analgesic requirement, without compromising analgesia component. Several modalities have been tried to provide preemptive perioperative pain relief which can reduce dependence on opioids. Some of them are regional anesthesia/analgesia, peripheral nerve block, field block, NSAIDs, alpha 2 adrenergic agonists etc.

Non steroidal anti inflammatory drugs (NSAIDs) are among the most widely used medications in the world because of their demonstrated efficacy in reducing pain and inflammation<sup>16</sup>. Their efficacy has been documented in a number of clinical disorders, including osteo-arthritis, rheumatoid arthritis, ankylosing spondylitis, gout, dysmenorrhea, dental pain and headache<sup>17-22</sup>. The basic mode of action is inhibition of pro inflammatory enzyme cyclooxygenase(COX). Although effective at relieving pain and inflammation, NSAIDs are associated with a significant risk of serious gastro intestinal adverse events and potential cardio vascular side effects.<sup>23,24</sup>

An evidence based update on NSAIDs in 2007, has shown the NSAIDs to have pre-emptive effects and reduce post-operative analgesic and opioid requirement. Also this update noted that the parenteral route (intramuscular or intra venous) had the same risks of gastro intestinal toxicity as the oral route and that the NSAIDs given by the topical route are an exception as they are not associated with any gastro intestinal effects<sup>25</sup>.

Of the many NSAIDs available, diclofenac through intramuscular route, is commonly used in our institution relief of post-operative pain. Systemic administration can lead to fluctuations in pain control levels and gastro-intestinal complications. Absorptions of the drug is faster leading to rapid achievement of maximum plasma concentration followed by steep decline in plasma concentration of the drug. This manifests as rapid onset of analgesia which however is not sustained. Intramuscular injections are painful and resented by many patients26. A newer route of diclofenac administration is now available with introduction of transdermal diclofenac patch. The transdermal drug delivery offers several advantages as it avoids the need for intravenous or intramuscular drug

administration, and is an option in patients who are unable to swallow oral medications. Transdermal drug administration also by-passes first pass metabolism in the liver<sup>27</sup> and overcomes concerns regarding drugs that are poorly absorbed in the gastro intestinal tract.

Application of diclofenac patch was shown to reduce the incidence and severity of post-operative sore throat<sup>28</sup> and succinyl choline induced myalgia in patients after ceaserian delivery under endotracheal general anaesthesia<sup>29</sup>.

Transdermal diclofenac sodium patch, which delivers the drug into systemic circulation through the skin, has been shown to produce higher pain tolerance and no gastro intestinal complications as compared to oral administration.<sup>30</sup>

Transdermal diclofenac sodium patch has been shown to achieve better bioavailability with no marked peak to trough fluctuations. The diclofenac transdermal patch bioavailability is approximately 1% that of oral diclofenac, with an elimination half-life of 12 hours.<sup>31</sup>

The pharmacokinetic profile and systemic and local absorption of diclofenac following dermal patch application in Yokshire-Landrace pigs showed that it resulted in high tissue penetration and low systemic absorption<sup>32</sup>. Topical diclofenac patch is shown to be effective and safe for the treatment of acute blunt impact injuries<sup>13</sup>.

Galer et al conducted a multi-centre controlled clinical trial and showed that diclofenac patch is an effective and safe pain reliever for sports injury pain and the advantages of this novel therapy includes its ease of use and lack of systemic side effect. In the post operative setting, due to the long onset duration, this may be useful when applied in anticipation of pain, and not after the patient experiences the pain.<sup>33</sup> Krishna et al, studied the analgesic effects of transdermal diclofenac patch in patients undergoing elective lower limb orthopaedic surgery under spinal anaesthesia<sup>34</sup>. Allesandri et al compared pain management of standard skin medication plus a diclofenac transdermal patch and standard skin medication alone at all incisional areas in the patients who underwent laparoscopic gynaecologic surgery. They demonstrated that the diclofenac transdermal patch reduced post-operative analgesic requirements and hospital stay<sup>35</sup>. Safinaz et al<sup>36</sup>, showed that the diclofenac patch and intramuscular injection were equally effective in the prevention of post-operative pain after laparoscopic surgery under general anaesthesia and that transdermal diclofenac patch was superior to intramuscular diclofenac injection for patient tolerance.

Therefore the present study was undertaken to compare the duration of analgesia provided by diclofenac administered pre-emptively through two different routes(intramuscular and transdermal) in healthy adult patients undergoing lower abdominal surgeries like hernia repair under spinal anaesthesia. In the present study we applied transdermal diclofenac

patch immediately after induction of spinal anaesthesia as a pre emptive analgesic strategy. Krishna et al applied transdermal diclofenac patch at the beginning of surgery, similar to our study.

The two groups were comparable in terms of age and sex distribution. The duration and nature of surgery were also similar in both the groups. In the present study post operative analgesia was assessed by using VAS (Visual Analogue Scale) at 2, 6 and 12 hours post operatively. This is similar to the procedure followed by Krishna et al. The mean duration of post-operative analgesia in our study in group DI was  $8.9\pm2.16$  hours and in group DP was  $10.28\pm2.54$  hours, which is consistent with the previous mentioned studies.

In the present study no local cutaneous or systemic adverse reactions were observed for transdermal diclofenac patch. This supports the previous findings that the lower plasma concentration achieved with topical NSAIDs application is associated with reduction in systemic adverse effects.

## Conclusion

Transdermal diclofenac patch(100 mg) as a pre emptive analgesic is beneficial in prolonging post-operative analgesia and can be a useful alternative to intramuscular diclofenac 75mg in young adult patients undergoing Hernia correction surgery under spinal anesthesia. Both techniques did not have any adverse effect in the present study.

# **Conflict of Interest:** None **Source of Support:** Nil

#### References

- Merskey H, Albe Fessard DC, Bonica J.J. Pain terms

   A list of definitions and notes on usage pain ,
   1979; 6: 249
- 2. Esther M. pogatzki- Zahn, peter. K. Zahn, Timothy J. Brennan. post-operative pain-clinical implications of basic research: Best practise and research clinical Anaesthesiology, 2007; 21, 1:3-13.
- Hepner DL. Pre emptive analgesia: what does it really mean? Anaesthesiology. 2000;93(5):1368.
- Ong CKS, Lirk P, Saymour R. The efficacy of pre-emptive analgesia for acute post operative pain management: a meta-analysis. Anaesth Analg:2005; 100(3):575-573.
- Side effects of Opioids during short term administration: Effect of age, gender and race: Clinical Pharmacology and Therapeutics, 2003; volume 74, pages 102-112.
- Wilson YG, Rhodes M, Ahmed R,Daugherty, M.Cawthorn, S. J. Armstrong, C. P. Intramuscular diclofenac sodium for postoperative analgesia after laparoscopic cholecystectomy:a randomized,controlled trial.Surg Laparosc Endosc.1994;4:340-344.
- Fredman B, Olsfanger D, Jedeikin RA. Comparitive study of ketorolac and diclofenac on post-laparoscopic cholecystectomy pain. Eur J Anaesthesiol. 1995:12:501-504.
- Guidelines for the use of non-steroidal anti-inflammatory drugs in the peri operative period

- The Royal college of Anaesthetists;1998.
- Shang AB, Ganj TJ. Optimising post operative pain management in the ambulatory patien,. Drugs. 2003; 63(9):855-867
- Joshi GP, Viscusi ER, Gan TJ, Harold M,Mark C, Rienhard S,et al: Effective treatment of laparoscopic cholecystectomy pain with intravenous followed by Oral COX-2 specific inhibitor. Anesth Analg. 2004; 98:336-342
- Johnson RC, Hedges AR, Morris R, et al. Ideal pain relief following laparoscopic cholecystectomy. Int J clin pract. 1999;53:16-18.
- Louizos AA, Hadzilia SJ, Leandros E. Postoperative pain relief after laparoscopic cholecystectomy. A placebo-controlled double-blind randomized trial of preincisional infiltration and intraperitoneal instillation of levobupivacaine 0.25% Surg Endosc. 2005; 19: 1503–1506.
- Predel H.G et al. Diclofenac patch for topical treatment of acute impact injuries; a randomized, double blind, placebo controlled, multicentre study .Br J sports Med 2004; 38:318-323
- Arthur A.M. Bookman, Kate S.A. Williams, J. Zev Shainhouse Effect of a topical diclofenac solution for relieving symptoms of primary osteoarthritis of the knee: a randomized controlled trial.Can Med Assoc J 2004;171(4):333-8
- The American society of Anaesthesiologists, Inc. Lippincott Williams & Wilkins. Anaesthesiology 2012;116:248-73.
- Laine L. Approaches to nonsteroidal anti-inflammatory drug use in the high-risk patient. Gastroenterology 2001;120:594-606.
- 17. Simon LS. Biologic effects of nonsteroidal anti-inflammatory drugs. Curr Opin Rheumatol 1997;9:178-182.
- Zochling J, van der Heijde D, Dougados M, Braun J Current evidence for the management of ankylosing spondylitis: a systematic literature review for the ASAS/EULAR management recommendations in ankylosing spondylitis. Ann Rheum Dis 2006;65:423-432.
- 19. Kean WF, Buchanan WW. The use of NSAIDs in rheumatic disorders 2005: a global perspective. Inflammopharmacology 2005;13:343-370.
- Schnitzer TJ; American College of Rheumatology. Update of ACR guidelines for osteoarthritis: role of the coxibs. J Pain Symptom Manage 2002;23:S24-S30.
- Connolly TP. Cyclooxygenase-2 inhibitors in gynecologic practice. Clin Med Res 2003;1:105-110.
- Ong KS, Seymour RA. Maximizing the safety of nonsteroidal anti-inflammatory drug use for postoperative dental pain: an evidence-based approach. Anesth Prog 2003;50:62-74.
- Lipton RB, Stewart WF, Ryan RE Jr, Saper J, Silberstein S, Sheftell F. Efficacy and safety of acetaminophen, aspirin, and caffeine in alleviating migraine headache pain: three double-blind, randomized, placebo-controlled trials. Arch Neurol 1998;55:210-217.
- Ofman JJ, MacLean CH, Straus WL, Morton SC, Berger ML, Roth EA, Shekelle P. A metaanalysis of severe upper gastrointestinal complications of nonsteroidal antiinflammatory drugs. J Rheumatol 2002;29:804-812.
- Ong C.K.S,Lirk P,Tan C.H,Seymour R.A. An Evidence-Based Upadate on Nonsteroidal Anti-Inflammatory Drugs. Clinical Medicine &

- Research. Volume 5, Number 1:19-34.
- A diclofenac patch(Flector) for pain.Medical Letter on Drugs &Therapeutics.50(1277):1-2,2008 Jan 14.
- Heitz JW, Witkowski TA, Viscusi ER. New and emerging analgesics and analgesic technologies for acute pain management. Curr Opin Anaesthesiol. 2009; 22:608-617.
- Rahimi M,Makarem J.Effects of diclofenac eploamine patch on postoperative sore throat in parturients after cesarean delivery under endotracheal general anesthesia. Acta Anaesthesiol Taiwan.2000;47:17-21.
- Rahimi M, Makarem J, Goharrizi AG. Succinylcholine-induced myalgia in obstetric patients scheduled for caesarean section-diclofenac vs placebo patches. Middle East J Anesthesiol. 2009; 20: 417-422.
- 30. McCarberg B.H, Argoff C.E. Topical diclofenac epolamine patch 1.3% for treatment of acute pain caused by soft tissue injury. Int J clin Pract. Oct 2010;64(11):1546-1553.
- Flector[package insert]. Bristol, T.N: King pharmaceuticals;2009
- Tse,Susanna,Powell,Kendall D,Maclennan,Stephen J et al.Skin permeability and pharmacokinetics of diclofenac epolamine administered by dermal patch in Yorkshire- Landrace pigs.Journal of pain research, 5: 401-8,2012.
- 33. Galer B.S, Rowbotham M,Perander J et al Ttopical diclofenac patch relieves minor sports injury pain:results of a multicenter controlled clinical trial.J Pain syptom Manage.2000;19:287-294.
- Rohith Krishna, Madagondapalli Srinivasan Nataraj Efficacy of a single dose of a transdermal diclofenac patch as pre-emptive postoperative analgesia: a comparison with intramuscular diclofenac South Afr J Anaesth Analg 2012;18(4):194-197.
- Alessandri F, Lijoi D, Mistrangelo E, Nicoletti A, Crosa M, Ragni N. Topical diclofenac patch for postoperative wound pain in laparoscopic gynecologic surgery: A randomized study. J Minim Invasive Gynecol 2006; 13 (3): 195-200.
- 36. Safinaz K, Irem DR, Bünyamin M, Burhanettin U, Hüseyin S, Muhammet G. The Comparative Effects of Transdermal and Intramuscular Diclofenac on Postlaparoscopic Surgery Pain Surg Laparosc Endosc Percutan Tech. 2012; 2 (4),:374-378.