DEVELOPMENT OF NATIONAL EMISSION FACTORS FOR SOLID WASTE DISPOSAL ON LAND GREENHOUSE GAS SOURCE CATEGORY OF THE NATIONAL INVENTORY IN THE REPUBLIC OF MOLDOVA

Tatiana Ţugui^a*, Gheorghe Duca^b, Marius Ţăranu^c

^aState University of Moldova, 60 Mateevici Str, Chisinau, Republic of Moldova ^bAcademy of Sciences of Moldova, 1 Stefan cel Mare Bd. Chisinau, Republic of Moldova ^cClimate Change Office, Ministry of Ecology and Natural Resources, 9 Cosmonautilor Str. MD 2005 Chisinau, Republic of Moldova *E-mail: tugui@mediu.moldova.md, tel. 373 22 20 45 27

Abstract: The paper summarizes the research results on development national emissions factor for the Greenhouse Gas Inventory (GHGI) Source Category "6A Solid Waste Disposal on Land". The obtained results offer the opportunity to improve the Intergovernmental Panel for Climate Change (IPCC) methodologies and Emission Factors for assessing the GHG emissions originated from waste sector. The article contains relevant information on composition of landfill gases at managed and unmanaged solid waste disposal sites, as well as the municipal solid waste composition results, investigated during one year in the Republic of Moldova: from autumn, 2004 to summer, 2005.

Keywords: solid waste disposal, greenhouse gas, methane emissions, landfill gas measurements.

Introduction

Urbanization and economic development have increased waste generation in whole world. In the 21st century, the treatment of waste has become a serious environmental concern and waste management continues to be an important environmental challenge. Waste management and climate change are closely related. For instance, solid waste disposal sites are one of the largest sources of greenhouse gas (GHG) - methane emissions. The methodology used to estimate emissions from waste activities requires country–specific knowledge on waste generation, composition and management practice. In this context the main objective for this study has been to compile results of the municipal solid waste composition, as well as landfills gas (LFG) measurements on managed and unmanaged landfills in the Republic of Moldova. These studies were carried out during one year, monthly for landfill gas measurements and seasonally for waste composition analyses.

Results and Discussions

The obtained results from field studies indicated that solid waste composition slightly varied seasonally and is indicated in the table 1.

	Autumn 2004			Winter 2005			Spring 2005			Summer 2005		
Waste categories	1X.60	19. XI	Ave- rage	02. II	28. II	Ave- rage	23. III	15. IV	Ave- rage	13. VII	09. VIII	Ave- rage
	%	%	%	%	%	%	%	%	%	%	%	%
Paper	5.7	4.5	5.1	8.7	8.3	8.5	9.5	6.6	8.0	5.3	7.3	6.3
Glass	5.2	2.9	4.1	6.2	11	8.6	7.6	7.7	7.7	8.4	7.6	8.0
Plastic	10.8	8.6	9.7	11.5	15.4	13.4	13.4	10.5	12.0	11.1	16.2	13.7
Metals	3.9	2.2	3.1	4.0	3.7	3.9	2.7	5.4	4.0	5.0	6.2	5.6
Food remains	63.1	66.5	64.8	48.1	53.2	50.7	53.5	56.6	55.1	54.8	51.6	53.2
Garden waste	1.4	3.7	2.5	1.0	0.8	0.9	1.2	0.9	1.0	3.7	1.0	2.4
Textile	4.3	5.5	4.9	12.2	3.5	7.8	4.5	2.5	3.5	2.6	3.1	2.8
Wood	1.8	1.6	1.7	1.3	1.4	1.4	0.6	2.4	1.5	2.1	2.6	2.3
Construction	2.2	3.6	2.9	6.4	1.6	4.0	6.5	6.3	6.4	5.5	3.3	4.4
Leather	1.6	0.9	1.2	0.6	1.1	0.8	0.4	1.1	0.8	1.5	1.1	1.3

Table 1: Seasonable wa	aste composition results	in the Republic o	of Moldova, 2004-2005
------------------------	--------------------------	-------------------	-----------------------

It should be mention that we consider householders generate the composition of waste, which is disposed at landfill and not that. MSW are collected in the open containers and scavengers recover usually recyclable fractions. This fact led to reduction of paper fraction in the MSW, but does not affect fraction of plastic packaging, which counted about 13% by weighing and even more times by volume. The food wastes represent almost 50% of the waste stream.

Data on municipal solid waste composition is used for the estimation of national value for DOC, which represents the value of 0.146. The same value of 0.146 can be obtained if the Extended Buswell Equation is used as well (Table 3).

First measurements of biogas composition have been undertaken at Straseni landfill weekly during one month. As no fluctuation of biogas components was observed, it was decided to monitories emissions monthly. Researches and

LFG measuring on this landfill have revealed that the depth of a landfill and the thickness of the waste layer are very important for the formation of LFG. It was demonstrated that a landfill with the thickness of waste layer around 5-8 m generate a low concentration (around 20 per cent) of CH_4 (Figure 1).

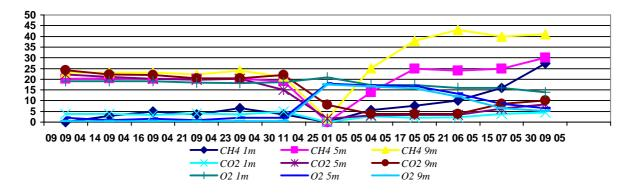


Figure 1: Dynamics of biogas measurement at Straseni landfill

In order to verify the results of chromatography analysis, using measuring devices «GASOTEST» TU 4215-001-17763771-95 performed an additional measurement of CO2 and O2 concentrations. The graphic below illustrated the results of both analyses (Figure 2).

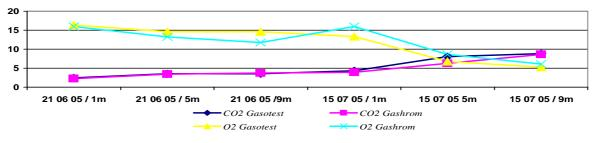
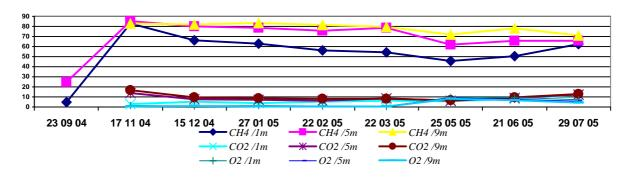


Figure 2: Comparison between express analysis and chromatograph of O₂ and CO₂ emissions at Strășeni landfill

During the research period at Balti landfill the CH_4 emissions are constantly produced, their concentration had fluctuated between 45-80%, depending by the level of taking measurements. For a deeper level like 5-9 m, the CH_4 concentration practically is not influenced by seasonal temperature fluctuation, but at the level of 1 m it was observed a reduction of CH_4 in the cold period of year (Figure 3).





In addition, the CO₂ emissions have been measured by using the device "GAZOTEST" TU 4215-001-17763771-95. For the first measurement, the biogas concentration (it was collected on 22.03.2005) was analyzed in laboratory conditions. The obtained results revealed the following: the concentration of O₂ is 0.5-0.4%, while the CO₂ concentration remained constant (11.6%) for all the taken samples: from 1, 5 and 9 meter levels (Figure 4).

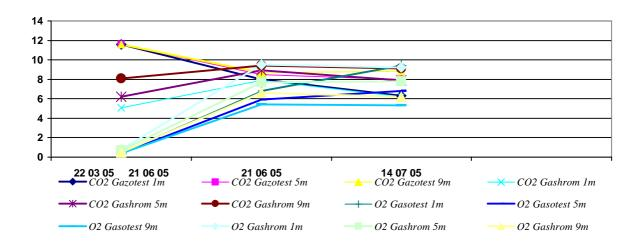


Figure 4: Comparison between express analysis and chromatograph of O2 and CO2 emissions at Bălți landfill

Samples collected on 21.06.05 and 14.07.05 have been analyzed directly at well, at the landfill. The obtained results defer from the previous one. First of all, the O_2 concentration has changed in dependence of the level, from 1m to 9m (6.8% and 5.4%, respectively), also the CO_2 concentration has increased from 8.0% to 8.7% for the 9-meter level. At the same time, the obtained results are comparable with the results of the chromatography analyzes of the biogas (Figure 5).

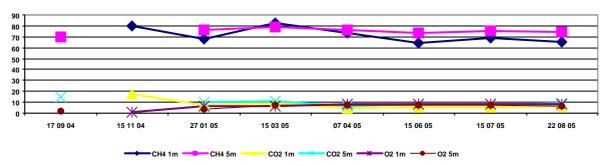


Figure 5: Dynamics of biogas measurement at Chisinau landfill

Nevertheless the concentration of CH_4 at Chisinau landfill is lower than at Balti landfill, this fact might be explained by the using of the technique of landfilling with separate waste layers at the first one. Generally it is expected that the production of LFG on landfills with separate waste layers is less than on landfills with one waste layer, because layers of covering materials has significant impact on the forming of LFG [1]. This assumption was confirmed by our results what is indicated in the Table 2.

In addition to the chromatograph analysis, other measuring device (GAZOTEST TU 4215-001-17763771-95) has been used on 15.07.2005 with the scope of detecting the presence of CO_2 and O_2 at Chisinau landfill. The obtained results are presented below (Figure 6).

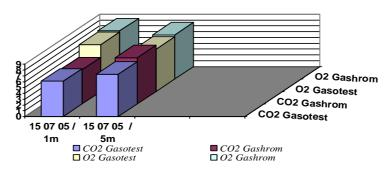


Figure 6: Comparison between express and chromatograph analysis of O2 and CO2 at Chisinau landfill

The results of measurements at three landfills from the republic of Moldova revealed the variability of landfill gas composition from one site to another. This fact might be explained, first of all, by landfill characteristics: in the case of Balti and Chilinau, they are managed landfill while the last one, from Straseni town, it is unmanaged. The table below contains the usual biogas composition and the obtained results characteristic for the Republic of Moldova [2].

Table 2: Obtained results on con	aposition of gases at three	landfills in the Republic	of Moldova (h=5-9 meters)

Gases	Usual LFG composition, %	LFG composition Chisinau landfill *, %	mposition LFG composition au landfill *, Balti landfill, %		Average LFG composition, in RM, %
CH_4	50-60	71–75 / 63–65	74–79	23–45	56–66
CO ₂	30-40	8-10 / 32-34	9–10	12–14	10–12
N ₂	5-32	10–16	10–16	50-60	15–30
O ₂	0-2	5-6 / 0.5-1	3–5	7–8	5–7

* Alternative results have obtained from CDM Projects "Landfill gas utilization at Chisinau landfill" (donor: DEPA, Denmark Kingdom, beneficiary: Mayoralty of Chisinau).

It should be mentioned, that CH_4 generation depends also on the quantities of MSW disposed at landfill, in the case of Straseni landfill the MSW it is many times less then at the landfills from Balti and Chisinau. The Extended Buswell Equation was used for the estimation of methane fraction in landfill gas (the obtained results are presented in Table 3).

Table 3: Fraction of methane in landfill gas (F)

				$C_{\alpha}H_{\beta}O_{\gamma}N_{\delta}S_{\sigma}+A_{1}H_{2}O \dashrightarrow A_{2}C$						
	$A_1 =$	α - β/4 - γ/2	2 + 3δ/4 + c	$\sigma/2, A_2 = \alpha/2 + \beta/8 - \gamma/4 - 3\delta/8 - \beta/8$	$\sigma/4, A_3 = c$	<mark>ι/2 -</mark> β/ 8 + γ	⁄/4 + 3δ/8	+ σ/4, A ₄	$=\delta, A_5 = \sigma.$	
α=	17.933	δ=	545		$A_1 =$	6953,0	$A_4 =$	545		
β=	27.841	σ=	29		A ₂ =	10.013, 5	A5=	29		
γ=	8.886				A3=	7919,5				
				-					Factor of SH ₂	1

										Factor of	SΠ ₂	1
	Composit ion	Dry/wet		Percent by weight (dry basis) Content (g/M				Mg wet was				
Component	%	%	С	Н	0	Ν	S	С	Н	0	Ν	S
Food wastes	56,10	30	0,458	0,064	0,376	0,026	0,004	77.08 1	10.771	63.281	4.376	673
Paper	7,00	94	0,425	0,060	0,440	0,003	0,002	27.96 5	3.948	28.952	197	132
Cardboard		95	0,440	0,059	0,446	0,003	0,002					
Plastics	12,10	99	0,600	0,072	0,228			71.87 4	8.625	27.312		
Textiles	4,70	90	0,550	0,066	0,312	0,046	0,002	23.26 5	2.792	13.198	1.946	63
Rubber		100	0,78	0,10		0,02						
Leather	1,10	80	0,600	0,080	0,116	0,100	0,004	5.280	704	1.021	880	35
Yard wastes	1,70	35	0,478	0,060	0,380	0,034	0,003	2.844	357	2.261	202	18
Wood	1,80	80	0,492	0,060	0,427	0,002	0,001	7.085	864	6.149	29	14
Total								215.3 94	28.061	142.173	7.630	936
Molar mass (g/mole)								12,01 1	1,008	15,9994	14,006 7	32,0 60
Total moles								17.93 3	27.841	8.886	545	29

Test (balance)

С	17.933	0,0	CH ₄ production per Mg wet waste				10.013,5	55,8	%
Н	41.747	0,0	kg	m ³		$C \rightarrow CO_2$	7.919,5	44,2	%
0	15.839	0,0	160,64	225,05		C total	17.933,0	100,0	%

Conclusions

The main conclusion and findings related to the consolidating data from landfill gas measurements and solid waste composition at national level are presented below:

- 1. Data on composition of municipal solid waste have been used for the estimation of national parameter of DOC=0.146 and $DOC_{t}=0.585$, based on IPCC methodology and the Extended Buswell Equation.
- 2. Based on the comparison between express and chromatography analyses it could be concluded what the chromatography analyses might be accepted for using, as the differences between the two methods is around $\pm 10\%$, which is in frame of limited errors for measurement devices.
- 3. The obtained results for the LFG measurements during a year, offer the opportunity to update the IPCC EFs for CH₄ emissions from landfills for the Republic of Moldova, by using the 0.6 instead of 0.5 value, which was used before in the First National Communication to the UNFCCC [3].
- 4. The decision on using the value of 0.6 as EFs for CH₄ is confirmed also by the results presented into the Table 3 (the fraction of CH₄ in biogas is 55.8%, which is close to the average value of the LFG composition presented in Table 2).

Experimental

Municipal solid waste (MSW) composition surveys were performed at transfer station in Chisinau municipality and humidity analyzes at Central Ecological Laboratory of the State Ecological Inspectorate of the Republic of Moldova. Waste characterization surveys provide the percentage by weight of each major category of waste in the overall waste stream. Relevant details on the used methodology can be found in the article [4]. The obtained results are summarized as well in the table 1 above. Based on the Revised 1996 IPCC methodology and by using the data obtained, the national value for DOC (degradable organic carbon) was estimated.

Under UNDP/GEF Regional Project "Capacity Building for Improving the Quality of Greenhouse Gas Inventories (Europe and CIS region)", Georgia prepared and proposed the new methodology (approach) to estimate degradable organic carbon (DOC) and fraction of degradable organic carbon dissimilated (DOC_F) for waste components and for total waste taking into account lignin content in waste (for both cases including and excluding lignin). The Approach (Methodology) is based on results of the laboratory experiments conducted by Dr. Morton Barlaz [5-7] and on investigations of I.Chandler et al. [8] and Van Soest [9]. "MSW Learning Tool" of the University of Central Florida [10] also was used. In the methodology also is presented the method (based on the Extended Buswell Equation) for estimating fraction of CH₄ in landfill gas (F).

Follow this model and using national data on solid waste composition, there were estimated the DOC, DOCf values and biogas composition at managed and unmanaged landfills from the Republic of Moldova. Table 4 reveals the obtained results [11].

Table 4: Degradable	Organic Carbon	and Fraction	n of Degradable	Organic Carbon	Dissimilated	(DOC and
DOC _F)						

	DOC	DOC _F		DOC _i	DOC _i * DOC _F
Material	g C/g wet waste	g C/g wet waste	% g C/g wet waste		g C/g wet waste
А	В	С	D	Е	F
Second food	0,137	0,70	56,1	0,077	0,054
Leaves	0,326	0,15	1,7	0,006	0,001
Wood	0,393	0,36	1,8	0,007	0,003
Mixed Paper from Residential sources	0,400	0,45	7	0,028	0,013
Textile	0,495	0,55	4,7	0,023	0,013
Leather	0,480	0,55	1,1	0,005	0,003
	•			0,146	0,085
		DOC _F		0,	585
		DOC		0,	,146

Landfill gas measurements were performed at three landfills from Straseni and Balti towns and Chisinau Municipality (the landfill is located near the Cretoaiea village). Landfill biogas was collected from special wells installed in 2004 and investigated chromatographically at the Central Ecological Laboratory of the State Ecological Inspectorate, which has a respective accreditation [12, 13]. Also, express analysis for CO_2 and CH_4 were conducted directly at landfills. The following equipments were used during measurements: aspirator "AM-5", "GIAM–305" portable gas analyzer, chromatograph "GAZHROM-3101" and "GAZOTEST" TU 4215-001-17763771-95.

References

- [1] Bingemer, H.G., Crutzen, P.J. The production of methane from solid waste, Journal of Goephysical Research, 92(D2):1987, pp.2181-2187.
- [2] Ham, R.K., Barlaz M.A. Measurement and Prediction of Landfill Gas Quality and Quantity, ISWA Symposium on Process, Technology and Environmental Impact of Sanitary Landfills: Sardinia, 1987, p.VIII, pp 1-24.

- [3] Ministry of Ecology and Territorial Development/UNDP Moldova, First National Communication of the Republic of Moldova, Submission to the UNFCCC at COP-6: Chisinau, 2000. 74 pages.
- [4] Ţugui, T.; Duca, Gh.; Ţăranu, M.; Mîrza, V.; Drăguțan, I. Municipal solid waste composition study; The Bulletin of the Academy of Sciences of Moldova, Series "Biological, Chemical and Agricultural Sciences". N.4, Chişinău, 2004; pp. 114-119.
- [5] Barlaz, M. A. Biodegradative Analysis of Municipal Solid Waste in Laboratory-Scale Landfills, EPA 600/R-97-071.
- [6] Solid Waste Management and Greenhouse Gases. A Life-Cycle Assessment of Emissions and Sinks. 2nd EDITION. EPA 530-R-02-006).01, 1997.
- [7] Barlaz M. A., Eleazer W. E., Odle W. S., Qian III. X., and Wang Y-S.. "Biodegradative Analysis of Municipal Solid Waste in Laboratory-Scale Landfills". Project summary. EPA 600/R-97-071
- [8] Chandler, J.A., Jewell W.J., Gossett J.M., Van Soest P.J., and Robertson J.B... Predicting methane fermentation biodegradability. Biotechnology and Bioengineering Symposium No. 10, 1980, pp. 93-107.
- [9] Richard T. The Effect of Lignin on Biodegradability. "Cornell Composting Science & Engineering".
- [10] MSW Learning Tool. University of Central Florida.
- [11] IPCC Revised 1996 IPCC Guidelines for National Greenhouse Gas Inventories Vol 1-3, Intergovernmental Panel on Climate Change, 1997.
- [12] Tugui, T., Duca, Gh., Taranu, M., Copacinschi, Gh., Dragutan, I. Landfill gas emissions measurements in the Republic of Moldova. The 3rd International Conference "Ecological Chemistry":, Chisinau, 2005; pp. 365-366.
- [13] Tugui, T., Duca, Gh., Taranu, M., Copacinschi, Gh., Dragutan, I. Assessment of Landfill Gas Generation. The International Conference "Hazards Mitigation": Chisinau, 2005; pp. 219-225.