Pattern of Thermal Burn Case Incidences Studied at a tertiary care hospital in Sasaram, Bihar

Umar Bin Abdul Aziz¹, Ahmad Nadeem Aslami²

¹Assistant Professor, Dept. of FMT, ²Assistant Professor, Dept. of Community Medicine, Narayan Medical College, Sasaram, Bihar

*Corresponding Author:

Email: ahmadnadeemaslami@gmail.com

ABSTRACT

Introduction Fire was the most important discovery for mankind. Throughout history it has saved as well as destroyed mankind. Burn injuries rank fourth among injuries suffered by humans. Burn injuries are a major cause of deaths in India with medico legal Implications. The objective of this study was to analyze the epidemiological features, risk factors and mortality of burn victims admitted in emergency department of a tertiary care teaching hospital in Sasaram, Bihar. Material and Methods This is a retrospective study of the cases of thermal burn injuries brought to the emergency section of NMCH, Sasaram during the two years' period of the years 2011 and 2012. Results Out of 95 cases of thermal burn injuries, there were 62% females. Most of the victims were 21 to 30 year old married people from rural areas. In most of the victims, the burn injury covers 26-50% of the TBSA. 35.8% victims were burned from 12 pm to 5:59 pm. Flame was the most common cause of burn injury. Only 8.4% reported in hospital within one hour. 66% of them were discharged and 16% victims died in the hospital. Conclusion Married females of productive age group belonging to rural areas are worst affected in burn injuries. Awareness campaigns targeting safety precautions, opportunities for basic health education and a change in mindset of society towards females are necessary to curb this menace of burn injuries.

Keywords: Burns, Types of burns, Epidemiology, Sasaram

INTRODUCTION

All over the world, doctors have always been consulted for various types of injuries. Among them, burn injuries rank very high as most severe types of injuries suffered by the human body and attributing high morbidity and mortality among victims.¹

Burn is produced by dry heat in the form of flames or heated substance over the body.² Burn is a very unique but common mode of suicide as well as homicide all over the world.³ An estimated 2,65,000 deaths every year are caused by burns related trauma—the vast majority occur in low- and middle-income countries like India.⁴

Burn injuries are a major cause of unnatural deaths in India, specifically among females. Also, the socio-cultural factors play a major role in incidence of burn injuries in India. Some examples are poor maintenance of electric appliances, illiteracy, ignorance, poverty and an important social evil, dowry.⁵

Burn injuries have medico legal significance as they might be considered as common causes of unnatural deaths in India. Moreover, the circumstances leading to these injuries are wrapped in obscurity, mystery, lies and unreliable statements. The various reasons behind this may be personal, domestic, occupational, social tragedy and more recently Dowry. 6

There are many studies done on various aspects of burn injuries in different parts of the country but none in this region of Bihar. Keeping this fact in mind, we did this study. The objective was to analyze the epidemiological features, etiological factors and mortality etc. of burn victims admitted in emergency department of a tertiary care teaching hospital in Sasaram. Bihar.

MATERIAL AND METHOD

Study Design: Retrospective record based study

Study Setting: Records of Medical Records Department (MRD) in Narayan Medical College and Hospital, Sasaram.

Study Period: January 2011to December, 2012

Study Population: All the cases of thermal burn injuries brought to the emergency department of Narayan Medical College and Hospital, Sasaram. The study population was from Sasaram and adjoining areas like urban Dehri-on-sone, village Jamuhar, Nahauna etc. Many cases were referred cases from peripheral centres.

Study Unit: Individual patient

Inclusion criteria: We selected all patients whose records were complete with variables necessary for our study.

Exclusion criteria: Incomplete records were excluded.

Study Tool: Data of 95 patients were collected on a pre-structured proforma. A proforma containing information such as age, sex, place of residence, time of occurrence, mode of injury, TBSA involved and other aspects were filled properly.

Ethical Consideration: Ethical clearance was obtained by the institute ethical committee.

Data management and Statistical analysis: Data was entered in MS excel 2007 and analyzed by using descriptive statistics.

Operational Definitions

Burn Injury: A burn injury was diagnosed as defined by WHO's ICD-10 classification system [T20-32]. These included smoke, fire and flames (X00-09), contact with hot substances (X10-19), electric current (W85-87) and corrosive substances (X46-49). This also includes scalds and burns due to electric heating appliances, flame, chemical burns and other thermal burns.⁷

Total Body Surface area (TBSA): TBSA was estimated by the "Rule of nines" or Lund and Browder charting. Generally in more than 20% of TBSA, hypovolemic shock is managed by the Parkland formula (4 ml RL X kg X % TBSA burn (½ in 1st 8 hrs,¼ in 2nd 8 hrs and ¼ in 3rd 8 hrs).

OBSERVATION AND RESULTS

There were a total of 95 cases of thermal burn injuries seen over a period of two years. There were 59 (62%) female victims and 36 (38%) male victims [Fig 1]. Females clearly outnumbered males thereby constituting a female to male ratio of 1.64: 1. Peak incidence (34.74%) was seen between 21 to 30 years of age followed by those between 11 to 20 years of age (23.16%) [Fig 2].

Irrespective of gender, most of the victims were married(72%) giving a married – unmarried ratio of 2.5:1[Fig3]. Out of total female victims, 78% were married and 22% unmarried in contrast to males 61% married and 39% unmarried. Majority of the cases were from rural areas (77%) with a rural to urban ratio of 3.32: 1 [Fig 4]. As for the religion of victims, 92% came from Hindu community while 8% were from muslim community [Fig 5].

Irrespective of gender, in most of the victims (55.8%) the burn injury covers 26-50% of the total body surface area (TBSA) followed by $\leq 25\%$ of the TBSA (20%) [Fig 6]. According to time of incidence of burn, 35.8% victims got burnt from 12 pm to 5:59 pm. Only 6.3% victims got burn injury from 12 am to 5:59 am [Fig 7]. Flame was the most common (79%) cause of burn injury while 14% of victim got electric burn [Fig 8]. When enquired about the source of burn, maximum got injured by Chulha / bonfire [Fig 9].

When we asked victims about the duration of stay in hospital, only 5 of them stayed for less than or equal to five days while most of them (68 cases) stayed for more than five days [Fig 10]. Most (31.6%) of the victims reported in hospital within two to six hours while only 8.4% reported within one hour [Fig 11]. When we analyzed the final outcome of burn victims, it was seen that 66% of them were discharged although many of them had some form of disability. 7% of the victims left the treatment in between and left against medical advice (LAMA) and 12% of them were referred for various reasons to the higher centers. 15

(16%) patient died in the hospital with various complications [Fig 12].

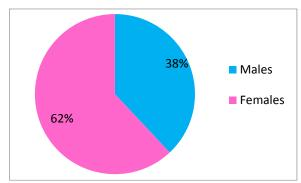


Figure 1: Sex wise distribution of cases of Burn

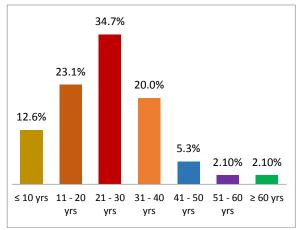


Figure 2: Age-Wise distribution of Cases

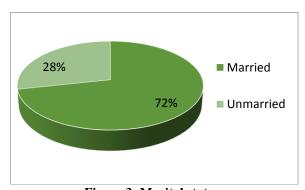


Figure 3: Marital status

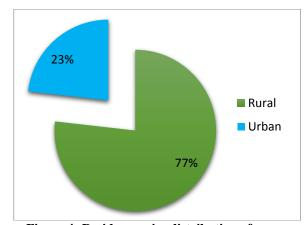


Figure 4: Residence wise distribution of cases:

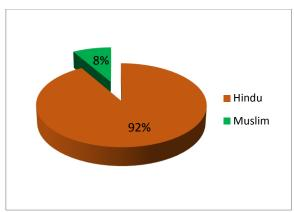


Figure 5: Religion wise distribution of cases

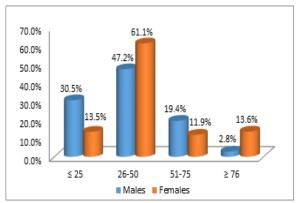


Figure 6: Distribution of cases according to TBSA (%)

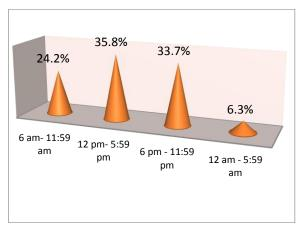


Figure 7: Time of incidence of burn

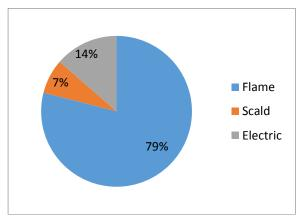


Figure 8: Type of burn injury

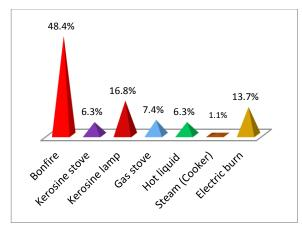


Figure 9: Source of burn

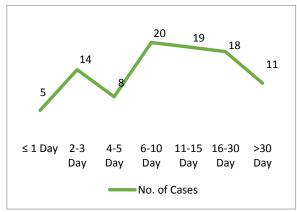


Figure 10: Duration of stay in hospital

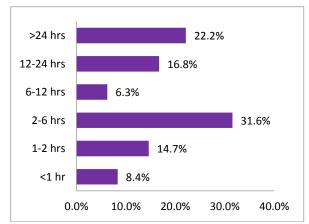


Figure 11: Time taken to report

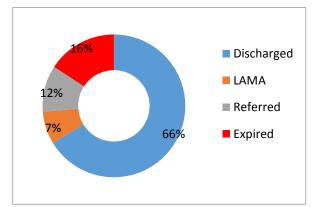


Figure 12: Outcome

DISCUSSION

In developing country like India, various social factors play significant role in predisposing women for burn injuries. Some of them are cooking foods, social and family stress, marital disharmony etc. In our study also, most of the victims were females. Others studies supported our findings. Majority of the patients in our study were of the age group of 21 to 30 years, indicating greater exposure to burn agents in this age group than any other age group. These results are consistent with the other studies done previously. La. 13

According to marital status, our study revealed that married males and females outnumbered unmarried male and females. The preponderance of married female burn victims may be attributed to various social factors and family problems. This finding is in accordance to a study done by Ambade and Godbole. 14

Majority of the cases (77%) in our study were from rural areas. A similar study reports 68% cases for rural areas. In most of the victims (55.8%) the burn injury covers 26-50% of the total body surface area (TBSA). This is seen same for males as well as females. Although other studies have proved that female victims had burns more than 75% of TBSA. In our study were

According to time of incidence of burn, most of the victims were burned from 12 pm to 5:59 pm. Similar finding was seen in study done by Singh et al.¹⁷ Flame was the most common cause of burn injury seen in our study. Same result has been reported from other studies done in India. 18-20 Studies done outside India also support this fact. 21,22 When we asked victims about the duration of stay in hospital, only 5 of them stayed for less than or equal to five days while most of them (68 cases) stayed for more than five days. Similar findings were seen in other studies. 23,24When we analyzed the final outcome of burn victims, it was seen that 66% of them were discharged while 7% of the victims left the treatment in between and left against medical advice. Bariar et al in their study found that 41% patients were discharged while 19.5% left against medical advice.²⁵The overall mortality in our study was 16%. Similar mortality rates were seen in different studies.²⁶

CONCLUSION AND RECOMMENDATION

Burn injuries constitute a serious problem with a very high mortality among victims although these injuries are preventable. The basic health education regarding protection from burns should be imparted from the primary school level and then again reinforced at every level by using different interactive ways. There has to be a multi-disciplinary and coordinated approach to plan and implement prevention programmes to curb this menace from society. We have to educate the masses through social media about various aspects of burn injuries. We have to make people aware about the hazards of negligence by releasing epidemiological data related to burn victims. If these injuries are caused by any unlawful means, culprits should be booked and Government must take coercive steps and punish the culprits in fast track courts to give a message to the society about its commitment towards control of such crimes. NGO's, social groups and responsible citizens

also have to come forward to put in sincere efforts towards this common goal. Adequate steps are necessary not only to minimize burn mortality but also to reduce its morbidity. Reduction of incidence at least in cases where human error and greed plays a role is the need of the hour. We need to do more analytical studies into the cause of death and reasons behind patients leaving treatment without advice.

Limitation of the study: There may be a regional bias since this study includes patients predominantly from a district in Bihar, a northern state of India. Also many more aspects associated with burn victims could have been studied.

Conflict of interest: None declared

Funding: None

REFERENCES

- Obalanji JK, Oginni FO, Bankole JO, Olaside AA. A ten

 year review of burn cases seen in a Nigerian Teaching
 Hospital. J Burns Wounds 2003;2:1-11.
- Camps Francis E., Robinson Ann E., Lucas Bernard GB. 'Heat,cold and electricity', Gradwohl's Legal Medicine, 1976, 3rd ed., John Wrigth& Sons Ltd, Bristol.
- SaukkoPekka, Knight Bernard. Burns and Scalds, Knight's Forensic Pathology, 2004, 3rd ed., Oxford University Press Inc., New York, p322.
- 4. Available from [http://www.who.int/mediacentre/factsheets/fs365/en/
- Haralkar SJ, Tapare VS, Madhavi R. Study of Socio-Demographic Profile of Burns Cases admitted in Shri ChhatrapatiShivajiMaharaj General Hospital, Solapur. NJCM 2011;2:19-23.
- Mohanty MK, Arun M, Monteiro FNP, Palimar V. Self inflicted burns fatalities in Manipal. Medicine science law 2005;45:27-30.
- WHO. International Statistical Classification of Diseases and Related Health Problems, 10th Revision, Version. 2006.
- Warden GD, Heimbach DM. Burns. In: Schwartz SI, Shires GT, Spencer FC, eds. Principles of surgery, 7th ed. New York, McGraw–Hill, 1999:223–62.
- 9. Ahuja R, Bhattacharya S. An analysis of 11,196 burns admissions and evaluation of conservative management techniques. Burns 2002;28:555-61.
- Rooh-ul-Muqim, Mohammad Zareen, Dilbag, Muhammad Hayat. Epidemiology and outcome of burns at Khyber Teaching Hospital Peshawar. Pak J Med Sci 2007;23:420-24.
- Singh P, Harish D. Incidence of Post Burn Septisemia in a Tertiary Care Hospital. Indian Academy of Forensic Medicine 2011;33:317-20.
- 12. Sharma B, Dasari H, Sharma V, Vij K. Kitchen accidents vis-à-vis dowry death. Burns 2002;28:250-3.
- Jayaraman V, Ramakrishnan K, Davies M. Burns in Madras, India: an analysis of 1368 patients in 1 year. Burns 1993;19:339-44.
- Ambade VN and Godbole HV. Study of burn deaths in Nagpur, Central India. Burns 2006;32:902-8.
- Gowri Shankar, Vijaya A Naik, Rajesh Powar. Epidemiological study of Burn Injuries Admitted in Two Hospitals of North Karnataka. Indian J Commun Med 2010;35:509-12.
- Usama B Ghaffar, Munnawar Husain and Shameen J Rizvi. Thermal Burn: An Epidemiological Prospective Study. J Indian Acad Forensic Med 2008;30:10-4.

- Singh MV, Ganguli SK, Aiyanna BM. A study of epidemiological aspects of burn injuries. Med J Armed Forces India 1996;52:229-32.
- Naralwar UW, Badge PS, Meshram FA. Epidemiological determinants of burns and its outcome in Nagpur, Maharashtra, India. Souvenir of 31st Annual National Conference of IAPSM, Chandigarh: 2004.
- Subramanyam M, Joshi AV. Analysis of burn injuries treated during a one year period at a district hospital in India. Ann Burns Fire Disasters 2003;16:74-6.
- Bilwani PK, Gupta R. The The epidemiological profile of burn patients in 2.6 Hospital Ahmedabad. Indian J Burns 2003;11:63-4.
- 21. Stuart PP. Burn epidemiology in the Brisbane and Queensland area. Burns 2005;31:S27-31.
- Kobayashi K, Ikeda H, Higuchi R, Nozaki M, Urabe M, Hamabe Y, et al. Epidemiological and outcome characteristics of major burns in Tokyo. Burns;31:S3-11.
- Akhter JM, Nerker NE, Reddy PS, Khan MI, Chauhan MK, Shahapurkar VV. Epidemiology of Burned patients Admitted in a Burn Unit of a Rural Tertiary Teaching Hopsital. Pravara Med Rev 2010;2:11-7.
- Reza Rouzbahani, Mahmoud Pmranifard, Akbar Rouzbahani, Maryam Barkhordari; An Epidemiological Study on Burned Patients Admitted in the Burn Hospital in Isfaha Province, Iran in 2002. Rawal Medical Journal 2004;29:13-7.
- L.M.Bariar: Review of 400 cases of burns at Aligarh. Indian Journal of Burns 1994;2:35-40.
- Lari AR, Alaghehbandan R, Nikui R. Epidemiological study of 3341 burn patients during three years in Tehran, Iran. Burns 2000;26:49-51.