STUDY OF DRUG UITLIZATION PATTERN OF ANTIHYPERTENSIVE DRUGS IN HYPERTENSIVE NEPHROPATHY IN A TERTIARY CARE TEACHING HOSPITAL, BAREILLY, U.P.

Anju Madhwar^{1,*}, Dharmender Gupta², Sujata Singh³, N. A. Ansari⁴

 ¹PG Student, ²Associate Professor, Department of Pharmacology, Shri Ram Murti Smarak Institute of Medical Sciences, Bareilly, U.P.-243202
²Assistant Professor, Department of Pharmacology, Mayo Institute of Medical Sciences,

Gadia, Barabanki, U.P. – 225001 ⁴Professor and Head, Department of Pharmacology, Hind Institute of Medical Sciences, Barabanki, U.P. – 225001

Corresponding Author:

E-mail: madamqurie@yahoo.com

ABSTRACT

Objective: *To determine the drug utilization pattern of antihypertensive agents in patients of hypertensive nephropathy in a tertiary care teaching hospital.*

Materials and Methods: This was a prospective observational study carried out in Shri Ram Murti Smarak Institute of Medical Sciences, Bareilly, over a period of three months. A total of 60 patients aged 40-79 years taking treatment for hypertension with associated nephropathy were enrolled in the study. All the relevant data were collected and drug utilization pattern of antihypertensive agents was determined. The study evaluated the percentage of use of multidrug therapy, drugs prescribed from Essential Drug List (EDL) and prescriptions with generic name. The cost of antihypertensive drugs used per day was calculated and linked with socioeconomic status of the patients.

Results: Evaluation of the prescriptions demonstrates that a total of 63.3% males and 36.7% females with mean age of 58.9±11.9 years were enrolled out of which 70% patients were on multidrug therapy while only 30% were on monotherapy. The most common drug prescribed was amlodipine and around 60% drugs were from EDL 2011. Though only 16.67% patients were prescribed generic drugs but it did not affect the economic condition of the patient as most of enrolled patients belong to upper middle class.

Conclusion: The prescriptions analysed were in accordance to guidelines of JNC-8 (Joint National Committee – 8) and most of the prescriptions were found to be rational and it also shows that management of hypertensive nephropathy needs combination therapy.

Keywords: Drug utilization, hypertensive nephropathy, monotherapy, FDCs (Fixed Drug Combinations)

BACKGROUND

Hypertension is a major chronic affecting portions of disease world population and uncontrolled hypertension leads to severe long term consequences such as stroke, heart failure, congestive heart disease (CHD), end stage renal disease (ESRD). It is also associated with chronic renal failure (CRF) and diabetes mellitus (DM). Hypertension is estimated to affect 972 million adults worldwide, with 66% of those affected are from low and middle income countries, including India [1].The overall burden of hypertension related disease is rapidly rising in the developing world as a consequence of the population and increasing aging urbanization [2]. Hypertensive nephropathy is one of the leading causes of end stage renal disease. Chronic hypertension leads

to renal damage known as hypertensive nephropathy hypertensive or nephrosclerosis. It is one of the most frequent causes of end stage renal disease requiring chronic dialysis. The adequate treatment of hypertension according to Standards International would allow decrease in the number of patients with hypertensive nephropathy. Management of hypertensive nephropathy requires both pharmacological and non-pharmacological interventions.

affects the Poor management morbidity and mortality of the patient and on the other hand pharmacological management is associated with many like hypotension, effects adverse GI disturbances, impaired sexual function etc. which adversely affects the quality of life of patients. Drug utilization study is а

Indian Journal of Pharmacy and Pharmacology, January – March, Vol. 2(1), 2015, 10-15

component of medical audit that monitors and evaluates prescribing practices and recommends necessary modifications to achieve rational drug use and is defined as "marketing, distribution, prescription and use of drugs in a society, with special emphasis on resulting medical, social and economic consequences" [according to WHO in 1977]. Drug utilization research also provides insight into the efficiency of drug use i.e. whether a certain drug therapy provides value for money and the results of such research can be used to help to set priorities for the rational allocation of health care budgets. The ultimate goal of drug utilization research must be to assess whether drug therapies is rational or not. In this regard, a drug utilization study was conducted.

OBJECTIVES

- 1. To determine the drug utilization pattern of antihypertensive agents in patients of hypertensive nephropathy in a tertiary care teaching hospital.
- 2. Percentage of use of combination therapy and FDCs.
- 3. Percentage of drugs prescribed from EDL and with generic names.
- 4. Cost of antihypertensive drugs per prescription per day.
- 5. Evaluation of ADRs.
- 6. Evaluation of rationality in reference to JNC VII guidelines.

MATERIALS AND METHODS

This was a prospective observational study conducted in outpatient of medicine

department in Shri Ram Murti Smarak Institute of Medical Sciences, Bareilly, and a tertiary care teaching centre. The study was done for a period of 3 months between May to July 2014.

The study intended to determine the drug prescribing pattern in adult patients diagnosed as hypertensive with its complications attending tertiarv care centre. Patients over 40 years of age diagnosed and treated with for hypertension, attending the facility for atleast 3 months were included in our "chronic There are specific study. diseases/life style diseases days" at our tertiary care centre where physician consultation is facilitated for diseases such as hypertension, diabetes mellitus and asthma.

Informed consent was taken from the patients. Eight different groups of antihypertensive drugs were screened namely Angiotensin converting enzyme inhibitors (ACEIs), Angiotensin receptor blockers (ARBs), Calcium channel blockers (CCBs), beta blockers (BBs), a blockers, a agonists, diuretics and Fixed Dose Combinations (FDCs).

RESULTS

During the study period a total of 60 prescriptions were evaluated. All the patients were literate and most of them (76%) belonged to class II (upper middle class) according to modified kuppuswamy scale which has been summarized in table 1

Table 1: Socioeconomic status: (Modified Kuppuswamy Scale	Scale)
-----------------------------------------------------------	--------

S.No.	Class	Percentage		
1.	Class I (upper)	4%		
2.	Class II (upper middle)	76%		
3.	Class III (lower middle)	16%		
4.	Class IV (upper lower)	4%		
5.	Class V (lower)	0%		

The mean age was 58.9±11.9 years and is depicted in table 2.

Parameters	40-49 50-59		60-69	70-79	
Mean Age (years)	44±3.04	55±3.29	66±2.65	70.5±0.71	
Sex ratio (M : F)	Sex ratio (M : F) 1.9 : 1		0.4 : 1	5:0	
Veg : Nonveg	17:12	7:12	7:0	3:2	

Table 2: Age and Sex wise distribution

On an average 63% of the prescriptions were of male patients and is shown by the pie chart below (Fig 1)

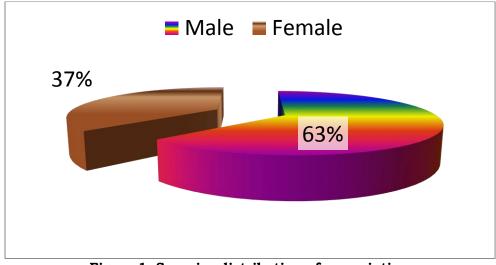
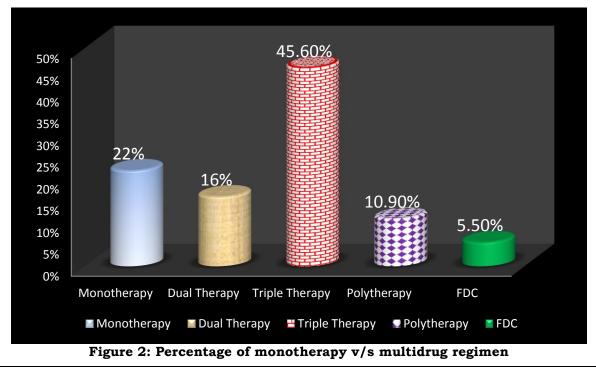


Figure 1: Sex wise distribution of prescriptions

40% of the prescriptions were found to be with monotherapy while 60% were with multidrug regimen amongst which a combination of Calcium channel blocker, beta blocker and diuretics was the most commonly prescribed multidrug therapy. This is shown by figure 2



Indian Journal of Pharmacy and Pharmacology, January – March, Vol. 2(1), 2015, 10-15

Amongst the various drugs prescribed in our study group, calcium channel blocker ranked first followed by beta blockers and then diuretics which is shown by table 3 below.

	Table 5. Frescription pattern of drugs in unterent age groups							
AGE (YRS)	DIURETICS	ACEI	ARB	ССВ	BETA BLOCKER	FDC	ALPHA AGONIST	ALPHA BLOCKER
40-49	10(45.45%)	2(100%)	3(60%)	24(55.81%)	7(25%)	0	7(58.33%)	5(29.41%)
50-59	7(31.83%)	0	0	14(32.56%)	14(50%)	1(50%)	5(41.67%)	12(70.59%)
60-69	2(9.09%)	0	0	2(4.65%)	2(7.14%)	1(50%)	0	0
70-79	3(13.63%)	0	2(40%)	3(6.98%)	5(17.86%)	0	0	0
TOTAL	22(100%)	2(100%)	5(100%)	43(100%)	28(100%)	2(100%)	12(100%)	17(100%)

Table 3: Prescription pattern of drugs in different age groups

There were a good percentage of drugs being prescribed from essential drug list 2011 which has been shown below graphically (figure 3)




Figure 3: Percentage of drugs from Essential Drug List (EDL) 2011

Some percentage of drugs was also generic drugs which have been shown below (figure 4)

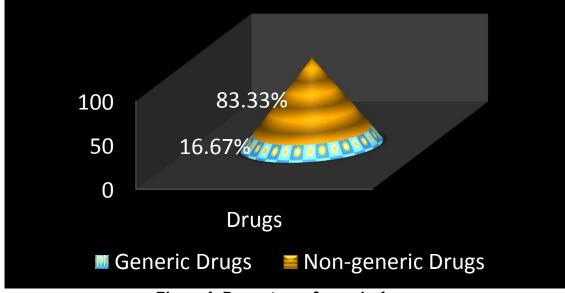


Figure 4: Percentage of generic drugs

b	le 4: Cost of antihypertensive d	trugs per prescription per da			
	DRUGS	COST			
	Monotherapy	Rs. 0.472 to Rs. 16.23			
	Dual Therapy	Rs. 1.972 to Rs. 23.49			
	Triple Therapy	Rs. 2.672 to Rs. 30.18			
	Polytherapy	Rs. 5.622 to Rs. 39.88			

day. Tab

The cost of antihypertensive drugs per prescription per day is shown with the help of a table 4.

Certain side effects were observed which has been shown with the help of a bar diagram (figure 5).

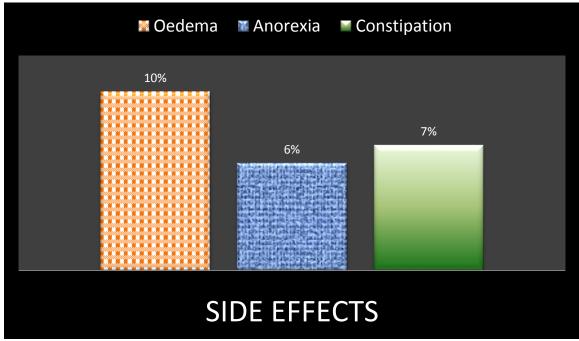


Figure 5: Percentage of side effects

DISCUSSION

Out of the 60 prescriptions evaluated in our study, 38(63.3%) were males and 22 (36.7%) were females. Males predominated in the study population which is in agreement with the results of various other studies (3,4).

The (mean±SD) age of the patients was 58.9 ± 11.9 years with a range between 40 and 79 years. It was higher than that reported in other studies [4,5]. This difference could be because of the reason that we did not include younger patients in our study group. Mostly combination therapy was used in our study when compared with the monotherapy which was in accordance with earlier studies [6,7]. Combinations of anti-hypertensive drugs with complementary actions may minimize

effects adverse reduce clinical and outcomes by improving BP control and organ protection [7].

Most commonly a combination of 3 drugs was prescribed and amidst various drugs prescribed a CCB (Amlodipine) was the most commonly prescribed drug as it is recommended in older age group and also for chronic use. The most common drug prescribed is comparable to study done by Datta S et al and Almas A et al. [8,9,10]; although few studies have also shown differing results [11].

We also found that 70% of the drugs were prescribed from Essential drug list 2011 implying that there was no drug procurement problem and though only 16.67% patients were prescribed generic drugs but still these should be prescribed

more often so that the patients can get the options of choosing drug according to his economic conditions.

Most of the patients in our study group belonged to middle socioeconomic status and the cost of the prescription varied from Rs.0.50 to Rs.40 (approx).

CONCLUSION

Our results of the study demonstrate that the prescriptions were in accordance to JNC VIII guidelines.

Calcium channel blockers was the most commonly prescribed drug class followed by Beta Blockers and from the study it can also be said that hypertensive nephropathy needs combination of three or four drugs along with lifestyle modifications for adequate management.

List of Abbreviations

- 1. CHD Congestive Heart Disease
- 2. ESRD End Stage Renal Disease
- 3. CRF Chronic Renal Failure
- 4. DM Diabetes Mellitus
- 5. WHO World Health Organization
- 6. EDL Essential Drug List
- 7. ADRs Adverse Drug Reactions
- 8. JNC Joint National Committee
- 9. ACEIs Angiotensin Converting Enzyme Inhibitors

- 10. ARBs Angiotensin Receptor Blockers
- 11. CCBs Calcium Channel Blockers
- 12. BBs Beta Blockers
- 13. FDCs Fixed Dose Combinations

Author's contributions

Dr. Anju Madhwar has collected the data, analysis of the data and formatted the manuscript. Dr. Dharmender Gupta has collected the data, analysis of the data and formatted the manuscript. Dr. Sujata Singh has provided the necessary research articles and helped in editing of the manuscript. Dr. N.A. Ansari has provided the necessary research articles and helped in editing of the manuscript.

Acknowledgments

Authors are thankful to the chairman, Shri Dev Murti, for making suitable arrangements for the research work. We are also thankful to Dr. Vijay Gupta, Associate Professor, Department of Medicine, SRMSIMS, Bareilly for assistance with patient evaluation and his support. Special thanks to the patients for their constant support.

Conflict of interest: There is no conflict of interest.

References

- 1. Kearney P M, Whelton M, Reynolds K, et al. Global burden of hypertension:analysis of worldwide data. Lancet 2005;365(9455):271-23.
- 2. Yusuf S, Reddy S, Ounpuu S, et al. Global burden of cardiovascular disease:part I: general considerations, the epidemiologic transition, risk factor, and impact of urbanisation. Circulation 2001;104(22):2746-53.
- 3. Hannedouche T, Chauveau P, kalou F et al. Factor affecting progression in advanced chronic renal faliure. Clinical Nephrology 1993;39(6):312-320.
- 4. Stojceva-Taneva O, Selim G, Stojkovski L, Lvanovski N. Hypertension and progression of nephropathy in diabetic and non-diabetic chronic kidney disease patients. Hippokratia 2007; Apr-Jun; 11(2): 72-76.
- 5. Vibert GC, Earle K. Predisposition to essential hypertension and the development of diabetic nephropathy. J Am Soc Nephrol 1992;3: S27-S33.
- 6. Alan H, Gradman MD, Celso Acevedo MD. Evolving strategies for the use of combination therapy in hypertension. Current hypertension reports 2002;4(5):343-349.
- 7. Kalra Sanjay, Kalra Bharti, Agarwal Navneet. Combination therapy in hypertension:An update. Diabetology and metabolic Syndrome 2010;2:44.
- 8. Datta S, Sharma C. Prescribing patterns of antihypertensives in patients having comorbid ischemic heart disease: study in a tertiary care hospital. J Pharm Res 2010;3:2142-4.
- 9. Datta S. Use of antihypertensive in patients having associated renal parenchymal disorders: Cross sectional prescription pattern study in a tertiary care hospital. Int J Pharm Sci Drug Res 2011;3:256-9.
- 10. Almas A, Salik RI, Ehtamsm A, Khan AH. Spectrum of antihypertensive therapy in south Asians at a tertiary care hospital in Pakiustan.BMC Res Notes 2011;4:318.
- 11. Carl J, Pepine MD, Eileen M, et al. A calcium Antagonist vs a Non-Calcium Antagonist Hypertension Treatment Strategy for Patients With Coronary Artery Disease. JAMA 2003;290(21):2805-2816.