The Effect of Monte Carlo, Molecular Dynamic and Langevin Dynamic Simulation and Computational Calculations on Insulin-like Growth Factor-1(IGF-1)

Reihaneh Sabbaghzadeh¹*, Majid Monajjemi², Fatemeh Mollaamin² and Shahrbano Oryan²

¹Department of Biology, Tarbiat Moallem University of Sabzevar, Sabzevar, Iran ²Department of Chemistry, Science and Research Campus, Tehran, Iran

Received 20 October 2010

Accepted 18 December 2010

Abstract

Insulin-like growth factor (IGF-1) is an anti-apoptosis factor in multiple cell types associated with various cancers. Computational methods allow investigating the systems between 50–100 atoms in the frame of quantum mechanics and up to 50,000 atoms with molecular dynamics. Since there are specific interactions between the residues, the solvent could play an important role in the stability of the native structure. Therefore it is useful to carry out such simulations at atomistic detail. MC, MD and LD simulations of the IGF-1 were performed with the HyperChem7.0 program. The geometries, and the interaction energies, bonds, angles, stretch-bends, electrostatic and the VDW Interactions were carried out in solution and gas phase. We have computed the transition temperature for the IGF-1 molecule. Studying the changes occurred in the potential energy of the three force fields showed that Amber force field is better than MM+ and OPLS force field and also MD simulation, at least in this model, is more effective than MC and LD methods. After equilibration, the MD simulation was very stable, and the difference between the relation coefficients R2=0.8173 in gas and R2=0.7558 in water was compared. The Pearson correlation suggests that there is an inverse relationship (R=-0.25) between *in vitro* temperature and stability of the structure.

Keywords: IGF-1, AMBER, MM+, OPLS, MC, MD, LD

Introduction

Insulin-like growth factor (IGF-1), also known as somatomedin C, mediates the growth promoting activity of growth hormone. IGF-1 is autocrine regulator of cell proliferation, paracrine growth and survival factor for mammalian embryo development (Emmitte et al., 2009). Recent NMR studies have revealed that IGF-I has three α -helical regions surrounding a hydrophobic core (Laajok et al., 2000).

Over-expression or auto-activation of the insulinlike growth factor-1 receptor (IGF-1R) tyrosine kinase has been associated with various cancers. Insulin-like growth factor (IGF-1) is an antiapoptosis factor of multiple cell types, and the antiapoptotic effects are mediated through mitochondrial and cytochrome-c pathway (Li et al., 2003).

Development of faster computers that are within

the reach of the widest scientific community as well as efficient computational methods allows investigating systems between 50–100 atoms in the frame of quantum mechanics and up to 50,000 atoms with molecular dynamics. Since the models become increasingly realistic, direct comparison with experimental data becomes possible (Na'ray-Szabo'and Berenteb, 2003) In addition to hit identification, docking techniques are increasingly used to support lead optimization efforts (Kitchen et al., 2004).

Recently, constant temperature molecular simulations of peptide folding have been reported using implicit solvent models, and explicit solvent models (Sung and Wu, 1997; Daura et al., 1998)

Recently, however, several computer simulations have demonstrated a strong coupling between hydrophobicity, solute-solvent dispersion attractions, and electrostatics. For example, simulations of explicit water between plate like solutes revealed that hydrophobic attraction and dewetting phenomena are strongly sensitive to the nature of solute-solvent dispersion interactions (Dzubiell, 2006). The competing effects of the

^{*}Corresponding author E-mail:

reihanehsabb@ sttu.ac.ir

solvent, such as the Van Der Waals (VDW) attraction and hydrogen bonding between the protein and solvent, reduce the strength of the interactions and consequently reduce the energy barrier related to the multiple minima problem (Ozkan, 2004).

In a solution, the intramolecular VDW interactions of a protein molecule are balanced by the intermolecular VDW interactions with solvent molecules. The possible difference between the protein intramolecular VDW attraction and that with water may be included in the hydrophobic interaction energy (Sung, 1999). Kurochkina and Lee have shown that the pair-wise sum of the buried surface area is linearly related to the true buried area (Sung, 1999).

Since the specific interactions between the residues and solvent play an important role in the stability of the native structure, it is useful to carry out such simulations at atomistic detail. This comes with the problem of timescale of folding/unfolding that is several orders of magnitude larger than those currently attainable by MD simulations (Ozkan, 2004).

Water plays a crucial role for the stability, dynamics, and function of proteins. For this reason, Molecular Dynamics (MD), Monte Carlo (MC) and Langevin Dynamic (LD) simulations must account for the effects that this solvent has, both on protein structure and on protein dynamics (Hamaneh and Buck, 2007).

The research group used structural bioinformatic methods to study the structure, function and dynamics of biomolecules. Our goal was to better understand structure formation of biomolecules and their mechanism. The function of proteins or nucleic acids depends on its three-dimensional structure and conformational dynamics. We employed the molecular dynamics simulation method as the main tool to study conformational dynamics of biomolecules. This approach allowed following dynamic molecular processes at high resolution in space and time. It was also possible to study the thermodynamics and energetics of structure formation and association. Our research was not restricted to a single biomolecular system.

The aim of the present work was to describe and characterize the molecular structure of IGF-1 crystalline-structure. In this work, the structure of a coordination compound modeling the IGF-1 was discussed computationally. Thus, it was worthwhile to collect information on its structure by means of computational chemistry as well.

Materials and Methods

Monte Carlo simulations are based on pair wise additive potentials of the form (Tafazzoli and Khanlarkhani, 2007). In concepts and algorithms of classical MD simulations the atoms of a biopolymer move according to the Newtonian equations of motion (Phillips et al., 2005)

For an all-atom MD simulation, one assumes that every atom experiences a force specified by a model force field accounting for the interaction of that atom with the rest of the system.

$$E_{\text{total}} = E_{\text{bond}} + E_{\text{angle}} + E_{\text{dihedral}} + E_{\text{vdw}} + E_{\text{coulomb}}$$
(1)

The Van Der Waals potential energy for the general treatment of non-bonded interactions is often modeled by a Lennard–Jones 12–6 function. We can consider an effective Hamiltonian operator constructed for molecule in a given geometry of it and the solvent:

$$H_{eff} = H_0 + V_{elec} + V_{ind} + V_{non-elec}, \qquad (2)$$

Where H_0 is the Hamiltonian in gas phase (the unperturbed Hamiltonian), V_{elec} is the perturbation from the permanent charge distribution of water, represented as a set of point-charges, V_{ind} is the perturbation from the induced dipoles in the solvent and $V_{non-elec}$ is a non-electrostatic perturbation, which models the effect of the anti-symmetry between the solute and solvent (Hermida-RamÓn et al., 2009)

Using Langevin dynamics, solvent effects can be modeled and the dynamic behavior of a molecular system in a liquid environment can be studied. These simulations can be much faster than molecular dynamics. These simulations can be used to study the same kinds of problems as molecular dynamics: time dependent properties of solvated systems at non-zero temperatures. Because of the implicit treatment of the solvent, this method is particularly well-suited for studying large molecules in solution.

Langevin dynamics simulates the effect of molecular collisions and the resulting dissipation of energy that occurs in real solvents, without explicitly including solvent molecules. This is accomplished by adding a random force and a frictional force to each atom at each time step (Berendsen, 1990; Karplus and Petsko 1990).

The random force is calculated as a random number, taken from a Gaussian distribution with a mean value of zero and with no correlation with the atom's velocity. Molecular mechanics (MM) force fields rely on the combination of Coulomb and Lennard–Jones interactions to describe all non-bonded interactions (Ponder and Case, 2003). Even though the functional form of the potential energy is quite simple, it depends on a large number of empirical parameters, which must be obtained from *ab initio* calculations of the electronic structure in small molecules and/or experimental data.

Because each new term in the MM potential function requires additional empirical parameters, it is quite appealing to keep the functional form of the potential function as simple as possible. While most widely-used current force fields such as AMBER, OPLS do not employ explicit hydrogen bonding terms, this was not always the case (MacKerrell et al., 1998; Hagler and Lifson, 1974; Cornell et al., 1995; Jorgensen et al., 1996; Weiner et al., 1984).

The crystal structures of proteins were from the Brookhaven Protein Data Bank. The structure of protein IGF-1 was selected from the Protein Data Bank (PDB code 1B9G). These studies provided insights into the steric, electrostatic, hydrophobic, and hydrogen bonding properties and other structural features influencing the IGF-1.

In vacuum, the system was simulated using Monte Carlo, Molecular dynamic and Langevin dynamics with 100 ps step and without any constraints. Temperature was kept constant at 300 K. In water, simulations, the system was placed in a box (3 x 3 x 3 nm) containing one molecule of solute and 884 TIP3P water molecules (figure 1).The system was simulated using Newtonian dynamics with 100 ps step and no constraints applied to the solute.

The complex was solvated by added water molecules. The systems were first energy minimized steps with the conjugate gradient algorithm. Then, the position-restrained MC, MD and LD simulation were run 100ps. Afterwards, 1 ps simulations were carried out at a time step of 100ps (figure 1).

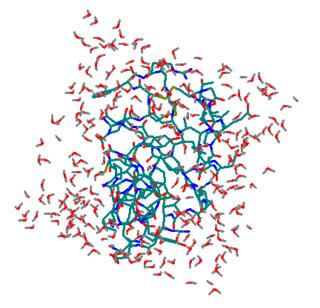


Figure 1. Schematic representation of structural model of IGF-1R in water (884 TIP3P water molecules).

Several simulations were carried out, as listed in Table 1. MC, MD and LD simulations of the IGF-1 were performed with the HyperChem7.0 program (HyperChem 7.0, 2001). The geometries, and the interaction energies, bonds, angles, stretch-bends, electrostatic and the VDW interactions were carried out in solution and gas phase (table 1, figure 2). In the simulation of the small water system, with temperature of 295, 297, 299, 301, 303 and 305 K, the instantaneous kinetic temperature is given by Eq (3), (Español and Warren, 1995):

$$Tk(t) = \sum_{i=1}^{N} m_i v_i^2(t) / k_B N_f$$
(3)

Where k_B is the Boltzmann constant, N_f is the degrees of freedom ($N_f = 3N - 3$ for a system of N particles with fixed total momentum), m_i is the atom weight for atom i, v_i is the velocity of atom i. The effect of confinement on the thermodynamic properties of several statement proteins was investigated by performing simulations over a large range of temperatures. We have computed the transition temperature for the IGF-1 molecule.

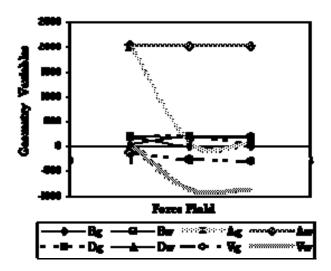


Figure 2. Geometry of optimized variables of Bond length (B), Bond Angle (A) and Dihedral Angle (D) in gas and water media at 300K.

Table 1. Calculation of various variables in 300 K Temperature for IGF-1 at MM+, AMBER, OPLS.

	GEOMETRY						МС	MD			LD		
	Force									Total			Total
environment	Field	Bond	Angle	Dihedral	Energy	Gradient	Potential	Potential	Kinetic	Energy	Potential	Kinetic	Energy
	MM+	174.408	2003.05	187.056	2186.66284	0.099337	547.949	2456.24	386.747	2842.99	354.473	388.198	742.671
	AMBER	11.0393	67.3022	200.754	23.23151	0.099951	2798.14	348.117	393.388	741.505	2481.28	394.672	2875.95
gas	OPLS	2.53763	47.7753	48.4863	-202.51639	0.098917	349.788	138.21	390.617	528.827	131.714	391.538	523.253
	MM+	202.777	2037.84	43.0804	-130.11968	0.095515	2217.07	6677.62	9695.98	16373.6	672.07	1562	2300.2
	AMBER	175.662	2019.97	212.994	270.345123	0.084089	160.52	733.188	1608.57	2341.76	746.05	1596	2342.05
water	OPLS	175.662	2019.97	212.994	270.345123	0.084089	1367.75	686.563	1826.73	2513.3	641.945	1871.01	2512.95

Results

The following text describes methods for generating and evaluating representative molecular conformations, particularly for peptides and small proteins, based on Molecular Mechanic energy functions. On the other hand, Molecular Mechanics describe molecules as atoms linked with springs (harmonic bond stretches and bond angle wagging), each atom having finite volume and relatively sharp boundaries ("6-12" hard spheres potentials), with sinusoidal torsion energies. The force field for a typical protein can be given as a sum of the various components including bond stretching and bending, torsion potentials, and non-bonded interactions.

Molecular dynamic simulations have been widely used to obtain the 'real' bioactive conformation when the crystal structure of protein– ligand complex is unavailable. So, in order to obtain the 'real' stabilized bioactive compound was used for molecular dynamic simulations. The system was well-equilibrated and 500 ps in the range of the MD equilibration were selected for further processing analysis. We have shown relation coefficients in figure 3.

In this paper, we have used Monte Carlo methods to study IGF-1 in the bulk and in a confined environment. Results are presented in table 1 in respect of the effects on the specific media of the structure.

Simulations of molecular dynamics were carried out on the two systems, gas and solvent IGF-1 molecules. All simulations were carried out at the constant temperature. All simulations were performed at 300 K. Each solvent system was immersed in a periodic water box, and the structures of water molecules were maintained. A 100 ps time step was used in all simulations.

Furthermore, we used MD and LD methods to study protein in the bulk and in confined media. The structures obtained throughout this calculation were optimized using MM+, AMBER, and OPLS force field parameters. Also, all these approaches included discrete particles moving in a defined energy landscape according to Langevin Dynamics (LD).

299 301 2906.046 2900.473 557.4321 535.0936 345.7581 343.7589 3419.356 3440.352 494.5307 495.955 319.1986 341.9576 2569.473 350.6185 518.6368 508 303 305 2008.84 2917.52 554.7775 526.3277 347.554 331.7875 345.545 348.999 498.6193 497.046 233.317 377.646 540.613 3450.55 3444.03 490.7869 516 299 301 2887.079 2885.448 551.005 541.173 349.8519 344.141 349.93 326.623 364.753 321.942 301.6655 326.0527 3495.918 3441.052 480.148 504.6467 326.336.4753 345.555 3440.769 430.1079 497 299 301 287.877 288.368 287.1213 501.281 552.488 345.551 346.591 340.692 330.684 347.291 330.684 344.621 344.621 344.621 344.621 344.621 344.621 3	813 316.3417 311.184 245 322.7999 308.623 044 326.8775 332.273 206 305.1587 298.22 874 322.6342 343.913 421 339.418 332.563 887 346.9156 310.380 951 328.6388 351.740 798 339.548 315.374 871 296.7043 329.499 617 301.2283 351.38 915 320.9432 343.055 998 311.7542 315.79 11.4 304.7759 328.695 058 322.0208 322.928 641 317.0148 326.640 837 305.6494 353.889 633 33.6927 33.440 213 313.1117 316.141 033 341.5131 305.83 916 305.9 345.663 305.9 345.663 366 305.9 345.663
295 297 4235 984 288 215 371 322.573 328.573 4210.79 4288 985 527.3578 352.2763 354.4176 318.2481 2579.846 340.5255 518.368 503 303 305 2908.884 2917.52 554.777 552.63257 347.554 331.787 3455.45 348.399 496.193 497.0406 233.3117 377.6465 3480.613 3450.559 539.5112 502 297 423.591 2883.358 542.0403 350.5241 320.7311 4200.816 502.0051 519.6228 330.6455 2589.535 3444.03 499.7890 516 299 301 2887.079 2885.448 553.002 541.189 354.173 340.604 343.204 340.188 504.4467 264.355 30.6327 345.1069 371.666 340.6652 542.355 30.6475 341.501 538.526 338.6889 347.857 347.576 344.108 341.009 597.3163 342.409 341.297 440.1488	31.5 321.3818 311.299 626 343.8734 339.224 813 316.3417 311.184 245 322.7999 308.623 0044 326.8775 332.273 206 305.1587 298.22 874 322.6342 343.913 421 339.44 332.563 887 346.9156 310.380 951 328.6388 351.740 788 363.9548 315.374 871 296.7043 299.499 617 301.2283 351.38 915 320.9432 343.055 928 317.574 315.389 915 320.928 322.928 641 317.0148 326.640 837 305.6494 333.440 213 313.117 316.313 333.41513 305.93 345.633 303 341.5133 305.93 303 345.254 355.93 303 362.
295 297 4235.984 288.215 537.0323 563.3023 554.1178 328.5373 4210.79 4288.985 527.3578 355.2763 354.2476 318.2481 257.846 340.5258 518.368 503 303 305 2908.884 2917.52 554.7775 526.3257 347.554 331.787 3455.45 348.399 496.193 497.0406 233.917 377.6465 3480.613 3450.559 539.5172 502 507 437.554 331.787 3455.45 3483.999 496.193 497.0406 233.917 377.6465 3480.613 3450.559 539.5172 502 299 01 2887.079 285.448 553.002 541.189 354.173 349.8519 344.814 439.83 56.4235 493.8266 336.4753 291.9442 2578.573 346.7769 543.1008 501 543.577 347.769 543.1008 501 527.5994 341.352 548.0819 502.917 533.888 2578.501 342.201 506.009 380.3128 <	31.5 321.3818 311.299 626 343.8734 339.224 813 316.3417 311.184 245 322.7999 308.623 0044 326.8775 332.273 206 305.1587 298.22 874 322.6342 343.913 421 339.44 332.563 887 346.9156 310.380 951 328.6388 351.740 788 363.9548 315.374 871 296.7043 299.499 617 301.2283 351.38 915 320.9432 343.055 928 317.574 315.389 915 320.928 322.928 641 317.0148 326.640 837 305.6494 333.440 213 313.117 316.313 333.41513 305.93 345.633 303 341.5133 305.93 303 345.254 355.93 303 362.
295 297 4235.984 288.215 537.0323 563.3023 554.1178 328.5373 4210.79 4288.985 527.3578 355.2763 354.2476 318.2481 257.846 340.5258 518.368 503 303 305 2908.884 2917.52 554.7775 526.3257 347.554 331.787 3455.45 348.399 496.193 497.0406 233.917 377.6465 3480.613 3450.559 539.5172 502 507 437.554 331.787 3455.45 3483.999 496.193 497.0406 233.917 377.6465 3480.613 3450.559 539.5172 502 299 01 2887.079 285.448 553.002 541.189 354.173 349.8519 344.814 439.83 56.4235 493.8266 336.4753 291.9442 2578.573 346.7769 543.1008 501 543.577 347.769 543.1008 501 527.5994 341.352 548.0819 502.917 533.888 2578.501 342.201 506.009 380.3128 <	31.5 321.3818 311.299 626 343.8734 339.224 813 316.3417 311.184 245 322.7999 308.623 0044 326.8775 332.273 206 305.1587 298.22 874 322.6342 343.913 421 339.44 332.563 887 346.9156 310.380 951 328.6388 351.740 788 363.9548 315.374 871 296.7043 299.499 617 301.2283 351.38 915 320.9432 343.055 928 317.574 315.389 915 320.928 322.928 641 317.0148 326.640 837 305.6494 333.440 213 313.117 316.313 333.41513 305.93 345.633 303 341.5133 305.93 303 345.254 355.93 303 362.
297 297 4235.984 288.215 537.0323 563.3023 54.1178 328.5373 4210.79 4288.985 527.3578 355.2763 354.2476 318.2481 257.9846 340.5258 518.3686 508 209 301 2906.446 2901.473 557.4321 553.0363 345.7581 343.558 344.5349 494.5307 442.5071 445.595 319.1986 319.776.465 3480.613 3450.559 539.5172 502 297 243.591 2883.358 54.1178 30.5241 320.7311 4200.816 590.261 519.6228 339.77 466.53 344.03 497.989 516 299 301 2887.079 2885.448 553.002 541.189 354.173 349.8519 344.814 439.83 526.4235 493.8266 336.4753 291.942 2578.573 346.769 543.1108 501.487.776 543.1108 501.487.769 543.100 501.487.776 543.100 501.487.769 543.100 501.488.1333 258.888.2567.801 343.250.108.10	31.5 321.3818 311.299 626 343.8734 339.224 813 316.3417 311.184 245 322.7999 308.623 0044 326.8775 332.273 206 305.1587 298.22 874 322.6342 343.913 421 339.44 332.563 887 346.9156 310.380 951 328.6388 351.740 788 363.9548 315.374 871 296.7043 299.499 617 301.2283 351.38 915 320.9432 343.055 928 317.574 315.389 915 320.928 322.928 641 317.0148 326.640 837 305.6494 333.440 213 313.117 316.313 333.41513 305.93 345.633 303 341.5133 305.93 303 345.254 355.93 303 362.
299 301 2906.046 2900.473 557.4321 535.0936 345.7581 343.7589 3419.356 3440.532 494.507 495.9955 319.1986 341.9756 2569.473 3506.185 518.6368 508 303 305 2908.84 2917.52 554.7775 526.2327 347.554 331.7875 345.545 348.399 498.6193 470.406 233.311 77.4645 3440.613 3450.559 539.517 502 297 4235.816 551.002 541.183 350.721 320.7311 4290.329 432.0433 936.4733 219.442 758.573 347.738 98.819 344.141 349.8356 536.4237 3445.918 342.19 530.5234 482 295 297 4235.866 2871.213 550.2813 553.88 345.112 331.0986 4371.664 346.072 525.0994 507.8335 341.3135 288.868 2667.801 342.501 508.101 342.909 500 347.551 347.551 347.551 347.551	626 343.8734 339.224 813 316.3417 311.184 245 322.7999 308.623 044 326.8775 332.273 206 305.1587 298.22 874 322.6342 343.913 421 339.418 332.563 887 346.9156 310.380 951 328.6388 351.740 708 363.9548 315.374 871 296.7043 329.499 617 301.2283 351.38 915 320.9432 343.055 908 311.7542 315.79 814 304.7759 328.695 908 317.7542 315.79 814 304.7759 328.695 933 33.6927 33.440 213 313.1171 316.6141 303 34.15131 305.9 916 305.9 345.663 305.9 345.663 366 705.494.825 293.19
303 305 2908.884 2917.52 554.777 526.3257 347.554 341.757 3455.45 3483.999 498.6193 497.0406 233.3117 377.6463 3480.613 3450.559 539.5172 502 295 297 4235.91 2883.338 545.3885 542.0403 350.5244 320.7311 4200.229 4230.816 502.061 519.6428 339.9279 310.6455 2589.535 3441.03 499.7869 516. 303 505 2900.525 2923.604 554.073 527.549 351.667 340.0614 4329.83 526.4235 493.8266 336.4733 291.9342 278.5577 3467.769 543.1108 501.4185 504.4647 3421.9 530.6327 3495.918 3421.9 530.6327 3495.918 3421.9 530.687 347.571 532.649 340.4061 347.2978 301.8429 341.3153 288.688 2567.801 343.2501 500.4932 540.539 341.693 346.6473 321.1382 344.6291 342.6573 3470.394	813 316.3417 311.184 245 322.7999 308.623 044 326.8775 332.273 206 305.1587 298.22 874 322.6342 343.913 421 339.418 332.563 887 346.9156 310.380 951 328.6388 351.740 798 339.548 315.374 871 296.7043 329.499 617 301.2283 351.38 915 320.9432 343.055 998 311.7542 315.79 11.4 304.7759 328.695 058 322.0208 322.928 641 317.0148 326.640 837 305.6494 353.889 633 33.6927 33.440 213 313.1117 316.141 033 341.5131 305.83 916 305.9 345.663 305.9 345.663 366 305.9 345.663
295 297 4235.91 288.358 542.0403 350.5241 320.7311 4290.329 4320.816 502.2061 519.6428 339.9279 310.6455 258.555 3444.03 499.7869 516 299 301 2887.079 288.548 553.002 541.189 351.567 340.6064 3434.814 3439.83 526.4235 320.626 336.4753 291.9342 2578.557 3467.769 543.108 501 295 297 4235.836 287.1213 550.813 351.127 310.9664 310.6664 350.692 488.688 2567.801 3421.9 502.949 507.333 341.103 340.992 500 330.652 288.568 2567.801 3422.90 500 508.1332.501 508.1332.501 508.133 502.949 507.333.048 342.99 340.932.501 508.935 54.9759 557.510 342.949 340.932.51 522.157 524.655 345.819 420.737.716 650.2057 345.819 502.947 340.939.25 512.786 402.77	245 322.7999 308.623 044 326.8775 332.273 206 305.1587 298.22 874 322.6342 343.913 421 339.418 332.563 887 346.9156 310.380 951 328.6388 351.740 798 363.9548 315.374 817 296.7043 329.499 617 301.2283 351.38 915 320.9432 343.055 998 311.7542 315.79 817 305.6494 338.89 305.6494 353.889 633 33.6927 333.40 213 313.117 316.141 033 341.5131 305.83 916 305.9 345.663 3362 305.9 345.663 366 294.8215 293.192
299 301 2887.079 2885.448 553.002 541.173 349.8519 344.814 3439.83 526.4235 493.8266 336.4753 291.9342 257.8557 3467.769 543.1108 501. 303 305 2900.525 2923.604 554.073 527.549 331.5607 340.6064 3443.293 341.605 480.1488 504.6467 236.4355 320.6327 349.5918 342.107 502.3244 482 295 297 4235.836 2871.213 550.388 345.1127 331.0986 437.666 430.6889 347.871 539.988 311.8429 546.555 3458.191 502.9492 500 303 305 2889.36 291.401 558.5192 519.858 345.1661 326.7686 4296.785 4329.588 504.7312 505.6049 336.4077 341.139 2588.488 3409.925 512.786 496 299 301 2869.987 2880.593 549.779 555.716 620.574 350.8972 347.617 311.309 <td>044 326.8775 332.273 206 305.1587 298.22 874 322.6342 343.913 421 339.418 332.563 887 346.9156 310.380 951 328.6388 351.740 798 363.9548 315.374 817 296.7043 329.499 617 301.2283 351.38 915 320.9432 343.055 998 311.7542 315.79 811.53 323.2028 322.928 641 317.0148 326.649 837 305.6494 353.889 563 333.6927 333.440 213 313.117 315.6141 033 341.5131 350.839 916 305.9 345.663 366 294.8215 293.192</td>	044 326.8775 332.273 206 305.1587 298.22 874 322.6342 343.913 421 339.418 332.563 887 346.9156 310.380 951 328.6388 351.740 798 363.9548 315.374 817 296.7043 329.499 617 301.2283 351.38 915 320.9432 343.055 998 311.7542 315.79 811.53 323.2028 322.928 641 317.0148 326.649 837 305.6494 353.889 563 333.6927 333.440 213 313.117 315.6141 033 341.5131 350.839 916 305.9 345.663 366 294.8215 293.192
303 305 290.525 2923.604 554.0753 527.549 351.5697 340.6064 343.293 3416.052 480.1488 504.6467 236.4355 320.6327 3495.918 3421.9 530.5234 482 295 297 4235.836 2817.121 550.2813 553.388 345.1127 331.0986 4371.666 4350.692 525.0994 507.8335 341.3132 288.868 2567.801 3432.501 508.1079 497 209 301 2873.877 288.325 548.936 346.4271 3472.971 490.9563 517.9937 231.1382 344.6291 3428.075 3470.391 497.1164 493 295 297 4235.662 288.414 349.045 351.708 362.0574 350.8972 3479.096 3495.251 522.251 542.6166 299.5423 363.144 2568.802 3477.177 544.3472 502.027 330.3184 3455.711 346.662 507.2958 500 295 297 4235.785 2864.459 542.0	206 305.1587 298.22 874 322.6342 343.913 421 339.418 332.563 887 346.9156 310.380 951 328.6388 51.740 798 363.9548 315.374 871 296.7043 329.499 617 302.2383 351.385 998 311.7542 315.79 915 320.9432 343.055 908 311.7542 315.79 914 306.4759 328.695 938 323.2028 322.928 641 317.0148 326.640 837 305.6494 353.889 563 33.6927 33.440 213 313.1117 315.6141 033 341.5131 350.839 916 305.9 345.663 366 294.8215 293.192
295 297 4235 836 2871.213 550.2813 555.388 345.1127 331.0986 4371.666 4350.692 525.0994 507.8335 341.3153 288.8688 2567.801 3432.501 508.1079 497 299 301 2873.877 2883.255 549.6397 547.9619 352.4398 343.5526 3386.889 3478.571 529.2417 533.0989 312.8945 301.8429 2546.555 3458.191 502.9492 500 305 2889.996 2912.401 558.5192 519.8594 344.3478 345.3649 3460.487 3472.971 490.9563 517.9937 231.1382 344.6291 3428.675 3470.391 479.7136 493 299 301 2869.987 288.042 290.5731 532.7003 342.1099 347.166 3405.275 512.261 542.6166 299.5422 333.0184 3455.711 348.662 507.2958 500 295 297 4235.785 286.4459 549.2016 542.6379 346.0615 333.4424	874 322.6342 343.913 421 339.418 332.563 887 346.9155 310.380 951 328.6388 351.740 798 363.9548 315.374 871 296.7043 329.499 617 301.283 351.38 915 320.9432 343.055 998 311.7542 315.79 915 320.9432 343.055 908 311.7542 315.79 914.14 304.7759 328.695 905 323.2028 322.928 641 317.0148 326.640 837 305.6494 353.889 563 33.6927 33.440 213 31.1117 316.141 303 341.5131 350.839 916 305.9 345.663 305.9 345.663 366 294.8215 293.192 293.192
299 301 2873.877 2883.255 549.6397 547.9619 352.4398 343.5526 3386.889 3478.571 529.2417 533.0989 312.8945 301.8429 2546.555 3458.191 502.9492 500 303 305 2889.936 2912.401 558.5192 519.8594 344.3478 345.3649 3460.487 347.2971 490.9563 517.9937 231.1382 344.6291 342.6975 3470.391 479.7136 493 295 297 4235.662 2858.414 543.9048 543.5708 345.1661 326.7686 4329.581 522.21 542.6166 299.542 336.3144 2568.802 3477.177 544.3472 502 303 305 2864.95 549.2016 542.6379 342.4099 347.168 3462.17 3476.277 511.3409 509.614 213.2367 333.018 3455.14 505.404 302.3023 317.834 3559.098 340.813 505.404 348.431 505.404 513.697 313.907 81.5862 2552.44 <td>421 339.418 332.563 887 346.9156 310.380 951 328.6388 351.740 798 363.9548 315.374 871 296.7043 329.499 617 301.2283 351.38 915 320.423 343.055 998 311.7542 315.79 915 320.423 343.055 908 311.7542 315.79 914 304.7759 328.695 905 323.2028 322.928 641 317.0148 326.640 837 305.6494 333.440 213 31.117 316.141 303 341.5131 350.839 916 305.9 345.663 306 294.8215 293.192</td>	421 339.418 332.563 887 346.9156 310.380 951 328.6388 351.740 798 363.9548 315.374 871 296.7043 329.499 617 301.2283 351.38 915 320.423 343.055 998 311.7542 315.79 915 320.423 343.055 908 311.7542 315.79 914 304.7759 328.695 905 323.2028 322.928 641 317.0148 326.640 837 305.6494 333.440 213 31.117 316.141 303 341.5131 350.839 916 305.9 345.663 306 294.8215 293.192
303 305 2889.936 2912.401 558.5192 519.8594 344.3478 345.3649 3460.487 3472.971 490.9563 517.9937 231.1382 344.6291 3428.675 3470.391 479.7136 493 295 297 4235.662 2858.414 543.9048 543.5708 345.1661 326.7686 4296.785 4329.588 504.7312 505.6049 336.4077 341.1394 2588.488 3409.925 512.786 496 299 301 2869.987 2880.042 2902.244 567.5231 523.7003 342.4099 347.168 3462.17 347.6277 511.3409 509.614 213.2367 333.0184 3455.711 348.662 507.2958 500 295 297 4235.785 286.459 549.2016 52.6379 346.0615 333.429 430.447 437.186 487.169 313.907 281.582 2552.44 346.51 505.455 521 303 305 2860.415 543.836 347.609 330.4477 371.1318	887 346.9156 310.380 951 328.6388 351.740 798 363.9548 315.374 871 296.7043 329.499 617 301.2283 351.38 915 320.9432 343.055 998 311.7542 315.79 4.14 304.7759 328.695 058 323.2028 322.928 641 317.0148 326.640 837 305.6494 333.840 633 33.6194 533.889 563 333.6140 333.410 213 31.1117 316.141 033 341.5131 350.839 916 305.9 345.663 366 294.8215 293.192
295 297 4235.662 2858.414 543.9048 543.5708 345.1661 326.7686 4296.785 4329.588 504.7312 505.6049 336.4077 341.1394 2588.488 3409.925 512.786 496 299 301 2869.987 2880.593 554.9779 555.7316 362.0574 350.8972 3479.096 3495.251 522.251 542.6166 299.5432 336.3144 2568.802 3477.177 544.3472 502 295 297 4235.785 2864.459 549.2016 542.6379 346.0615 333.429 4303.447 4371.86 487.4169 537.4854 302.3023 317.8343 2590.088 3408.431 505.4064 508 299 301 2870.702 2870.632 571.1646 511.309 377.0245 361.2684 3489.193 518.701 496.4862 513.6497 313.907 281.862 2552.44 345.14 505.245 501 303 2868.186 289.915 566.4869 513.836 347.6063 <t< td=""><td>951 328.6388 351.740 798 363.9548 315.374 871 296.7043 329.499 617 301.2283 351.38 915 320.9432 343.055 998 311.7542 315.79 4.14 304.7759 328.695 058 323.2028 322.928 641 317.0148 326.640 837 305.6494 533.889 563 333.6927 333.440 213 313.1117 316.141 033 341.5131 350.839 916 305.9 345.663 366 294.8215 293.192</td></t<>	951 328.6388 351.740 798 363.9548 315.374 871 296.7043 329.499 617 301.2283 351.38 915 320.9432 343.055 998 311.7542 315.79 4.14 304.7759 328.695 058 323.2028 322.928 641 317.0148 326.640 837 305.6494 533.889 563 333.6927 333.440 213 313.1117 316.141 033 341.5131 350.839 916 305.9 345.663 366 294.8215 293.192
299 301 2869.987 2880.993 554.9779 555.7316 362.0574 350.8972 3479.096 3495.251 522.251 542.6166 299.5432 333.0184 2568.802 3477.177 544.3472 502 303 305 2888.042 2902.244 567.5231 523.7003 342.4099 347.168 3462.17 3476.277 511.3409 509.614 213.2367 333.0184 3455.711 3486.662 507.2958 500 295 297 4235.785 2864.459 549.2016 542.6379 346.0615 333.429 4303.447 4371.86 487.4169 537.4854 302.303 317.8343 2590.098 3408.431 505.4064 508 303 2868.186 2899.195 566.4869 513.333 347.6069 330.4477 371.181 3426.49 528.2641 502.7837 188.5062 310.927 557.933 882.6725 521.266 502 299 301 2865.051 285.828 544.999372 516.7252 334.0432	363.9548 315.374 871 296.7043 329.499 617 301.2283 351.38 915 320.9432 343.055 998 311.7542 315.79 4.14 304.7759 328.695 058 323.2028 322.928 641 317.0148 326.640 837 305.6494 533.889 563 333.6927 333.440 213 313.1117 316.141 033 341.5131 350.839 916 305.9 345.663 366 294.8215 293.192
303 305 2888.042 2902.244 567.5231 523.7003 342.4099 347.168 3462.17 3476.277 511.3409 509.614 213.2367 333.0184 3455.711 3486.662 507.2958 500 295 297 4235.785 2864.459 549.2016 542.6379 346.0615 333.429 4303.447 4371.86 487.4169 537.4854 302.3023 317.8343 2590.098 3408.431 505.4064 508 299 301 2879.702 2870.632 571.1646 551.1309 377.0245 361.2684 3489.193 3518.701 496.4862 513.6497 313.907 281.5862 2552.44 3465.14 505.245 521 303 305 2868.186 2899.195 566.4869 513.8336 347.6069 330.4477 3371.318 342.649 528.2641 502.7837 198.5066 310.0454 3507.042 3430.872 551.1266 502 295 297 4235.928 2860.041 545.842 543.0555	871 296.7043 329.499 617 301.2283 351.38 915 320.9432 343.055 998 311.7542 315.79 1.14 304.7759 328.695 058 323.2028 322.928 641 317.0148 326.640 837 305.6494 533.889 563 333.6927 333.440 213 313.1117 316.141 033 341.5131 350.839 916 305.9 345.663 305.9 345.663 336.927
295 297 4235.785 2864.459 549.2016 542.6379 346.0615 333.429 4303.447 4371.86 487.4169 537.4854 302.3023 317.8343 2590.098 3408.431 505.4064 508 299 301 2879.702 2870.632 571.1646 551.1309 377.0245 361.2684 3489.193 3518.701 496.4862 513.6497 313.907 281.5862 2552.44 3465.14 505.245 521 303 305 2868.186 2899.195 566.4869 513.8336 347.6069 330.4477 3371.318 3426.49 528.2641 502.7837 198.5066 310.0454 3507.042 3430.872 525.1266 502 295 297 4235.928 2860.041 545.8426 541.5521 355.5735 331.6525 4300.576 4355.381 500.8381 516.929 319.1307 320.479 2577.903 347.0335 503.0344 489 303 305 2860.671 288.921 569.0027 526.6578 <td< td=""><td>617 301.2283 351.38 915 320.9432 343.055 998 311.7542 315.79 14 304.7759 328.695 058 323.2028 322.928 641 317.0148 326.640 837 305.6494 353.889 563 333.6927 333.440 213 313.1117 316.5141 303 341.5131 350.839 916 305.9 345.663 366 294.8215 293.192</td></td<>	617 301.2283 351.38 915 320.9432 343.055 998 311.7542 315.79 14 304.7759 328.695 058 323.2028 322.928 641 317.0148 326.640 837 305.6494 353.889 563 333.6927 333.440 213 313.1117 316.5141 303 341.5131 350.839 916 305.9 345.663 366 294.8215 293.192
299 301 2879.702 2870.632 571.1646 551.1309 377.0245 361.2684 3489.193 3518.701 496.4862 513.6497 313.907 281.5862 2552.44 3465.14 505.245 521. 303 305 2868.186 2899.195 566.4869 513.8336 347.6069 330.4477 3371.318 3426.49 528.2641 502.7837 198.5066 310.0454 3507.042 3430.872 525.1266 502 295 297 4235.928 2860.041 545.8426 541.5521 355.5735 331.6525 4300.576 4355.381 500.8381 516.929 319.1307 320.479 2577.903 3472.735 482.6723 5 299 301 2867.552 287.3999 560.8979 549.9072 383.4842 363.6355 350.541 3453.456 499.9372 516.7252 334.053 320.029 2450.524 3409.999 501.633 542.423 516.7252 34.0543 329.4457 2577.913 3472.613 3492.958 479 <td>915 320.9432 343.055 998 311.7542 315.79 4.14 304.7759 328.695 058 323.2028 322.928 641 317.0148 326.640 837 305.6494 353.889 563 333.6927 333.440 213 313.1117 316.141 033 341.5131 350.839 916 305.9 345.663 366 294.8215 293.192</td>	915 320.9432 343.055 998 311.7542 315.79 4.14 304.7759 328.695 058 323.2028 322.928 641 317.0148 326.640 837 305.6494 353.889 563 333.6927 333.440 213 313.1117 316.141 033 341.5131 350.839 916 305.9 345.663 366 294.8215 293.192
303 305 2868.186 2899.195 566.4869 513.8336 347.6069 330.4477 3371.318 3426.49 528.2641 502.7837 198.5066 310.454 3507.042 3430.872 525.1266 502 295 297 4235.928 2860.041 545.8426 541.5521 355.5735 331.6525 4300.576 4355.381 500.8381 516.929 319.1307 320.479 2577.903 3472.735 482.6723 5 299 301 2867.552 2873.999 560.8979 549.9072 383.4842 363.6535 3505.641 3453.456 499.9372 516.7252 334.0543 294.9457 2577.913 3479.335 503.0349 489 303 305 2860.671 288.6921 569.0027 526.6578 348.5785 326.4272 3409.008 3444.407 506.0706 524.8028 214.6883 347.8624 3503.99 3469.163 492.958 479 295 297 4235.977 288.857 547.408 542.4966 <td< td=""><td>998 311.7542 315.79 4.14 304.7759 328.695 058 323.2028 322.928 641 317.0148 326.640 837 305.6494 533.889 563 333.6927 333.440 213 313.1117 316.141 303 341.5131 350.839 916 305.9 345.663 366 294.8215 293.192</td></td<>	998 311.7542 315.79 4.14 304.7759 328.695 058 323.2028 322.928 641 317.0148 326.640 837 305.6494 533.889 563 333.6927 333.440 213 313.1117 316.141 303 341.5131 350.839 916 305.9 345.663 366 294.8215 293.192
295 297 4235.928 2860.041 545.8426 541.5521 355.5735 331.6525 4300.576 4355.381 500.8381 516.929 319.1307 320.479 2577.903 3472.735 482.6723 5 299 301 2867.552 2873.999 560.8979 549.9072 383.4842 363.6535 3505.641 3453.456 499.9372 516.7252 334.0543 294.9457 2577.913 3479.335 503.0349 489 303 305 2860.671 288.6921 569.0027 526.6578 348.5785 326.4272 3409.008 3444.407 506.0706 524.8028 214.6883 347.8624 3503.99 3469.163 492.9588 479 295 297 4235.977 283.857 547.4008 542.6965 354.9743 334.1456 4309.237 4265.458 513.5359 503.824 345.2705 332.0029 2855.024 3409.999 501.673 551 303 305 2863.217 287.897 555.89 523.1423	4.14 304.7759 328.695 058 323.2028 322.928 641 317.0148 326.640 837 305.6494 353.889 563 333.6927 333.440 213 313.1117 316.141 033 341.5131 350.839 916 305.9 345.663 366 294.8215 293.192
299 301 2867.552 287.399 560.8979 549.9072 383.4842 363.6535 350.561 3453.456 499.9372 516.7252 334.0543 294.9457 2577.913 3479.335 503.0349 489 303 305 2860.671 2886.921 569.0027 526.6578 348.5785 326.4272 3409.008 3444.407 506.0706 524.8028 214.6883 347.8624 3503.99 3469.163 492.9588 479 295 297 4235.977 2838.857 547.4008 542.6965 354.9743 334.1456 4309.237 4265.458 513.5359 550.3824 345.2705 332.0029 2585.024 3409.999 501.673 551 299 301 285.691 2850.952 554.6624 559.318 382.8443 358.8365 3514.06 3402.411 525.3257 539.2837 322.789 347.611 3439.305 501.8165 489 295 297 4236.079 2847.769 563.6295 551.103 358.1401 <td< td=""><td>058 323.2028 322.928 641 317.0148 326.640 837 305.6494 353.889 563 333.6927 333.440 213 313.1117 316.141 033 341.5131 350.839 916 305.9 345.663 366 294.8215 293.192</td></td<>	058 323.2028 322.928 641 317.0148 326.640 837 305.6494 353.889 563 333.6927 333.440 213 313.1117 316.141 033 341.5131 350.839 916 305.9 345.663 366 294.8215 293.192
303 305 2860.671 2886.921 569.0027 526.6578 348.5785 326.4272 3409.008 3444.407 506.0706 524.8028 214.6883 347.8624 3503.99 3469.163 492.9588 479 295 297 4235.977 2838.857 547.4008 542.6965 354.9743 334.1456 4309.237 4265.458 513.5359 550.3824 345.2705 332.0029 2585.024 3409.999 501.673 551 299 301 2856.91 2850.952 554.6624 559.318 382.8443 358.8365 314.08 3402.411 525.3257 539.2837 322.789 347.611 3439.305 501.8165 489 295 297 4236.079 2847.769 563.6295 555.1603 358.1401 326.2686 4440.925 4443.53 463.4955 524.0253 309.4877 304.4967 306.487 307.191 2563.826 3451.12 524.3984 503 295 297 4236.079 2847.708 561.7385 5	641 317.0148 326.640 837 305.6494 353.889 563 333.6927 333.440 213 313.1117 316.141 033 341.5131 350.839 916 305.9 345.663 366 294.8215 293.192
295 297 4235.977 2838.837 547.4008 542.6965 354.9743 334.1456 4309.237 4265.458 513.5359 550.3824 345.2705 332.0229 2585.024 3409.999 501.673 551 299 301 2856.91 2850.952 554.6624 559.3318 382.8443 358.8365 3514.08 3402.411 525.3257 539.2837 322.789 347.5192 2573.96 3472.471 548.2233 507 303 305 2863.217 2878.897 555.89 523.1423 347.6105 341.3449 3466.064 3413.669 535.2093 489.278 203.4976 319.6483 3472.611 3439.305 501.8165 489 295 297 4236.079 2841.769 563.6295 555.1603 358.1401 326.2686 4401.925 4443.53 463.4955 524.0253 309.887 307.1991 2563.826 3454.12 524.3984 503 299 301 2841.119 2853.838 549.9271 540.7308	837 305.6494 353.889 563 333.6927 333.440 213 313.1117 316.141 033 341.5131 350.839 916 305.9 345.663 366 294.8215 293.192
299 301 2856.91 2850.952 554.6624 559.318 382.8443 358.8365 3514.08 3402.411 525.3257 539.2837 322.789 347.5192 2573.96 3472.471 548.2233 507 303 305 2863.217 2878.897 555.89 523.1423 347.6105 341.349 3466.064 3413.669 535.2093 489.278 203.4976 319.6483 3472.611 3439.305 501.8165 489 295 297 4236.079 2841.769 563.6295 555.1603 358.1401 326.2686 4401.925 4443.53 463.4955 524.0253 30.9887 307.191 2563.826 3454.12 524.3984 503 299 301 2841.119 2853.838 549.9271 540.708 378.2664 366.259 3421.173 3422.556 508.1931 522.0677 340.3782 304.4567 2565.485 3459.745 506.735 507 303 305 2865.166 2867.208 561.7354 541.0972 340.2	563 333.6927 333.440 213 313.1117 316.141 033 341.5131 350.839 916 305.9 345.663 366 294.8215 293.192
295 297 4236.079 2847.769 563.6295 555.1603 358.1401 326.2686 4401.925 4443.53 463.4955 524.0253 330.9887 307.1991 2563.826 3451.12 524.3984 503 299 301 2841.119 2853.838 549.9271 540.7308 378.2664 366.259 3421.173 3422.556 508.1931 522.0677 340.3782 304.4567 2555.485 3459.745 506.735 507 303 305 2865.166 2867.208 561.7354 541.0972 340.2723 334.8615 3370.795 3468.461 468.5343 473.9662 208.2185 330.4919 3474.678 3488.03 514.5964 520 295 297 4235.939 2841.011 559.6968 550.5739 350.0228 341.2642 428.4895 4278.622 527.4733 523.5819 208.2185 330.4919 2564.208 3433.359 525.5302 50 299 301 2854.111 2854.219 551.3961 543.2766	033 341.5131 350.839 916 305.9 345.663 366 294.8215 293.192
299 301 2841.119 2853.838 549.9271 540.7308 378.2664 366.259 3421.173 3422.556 508.1931 522.0677 340.3782 304.4567 2565.485 3459.745 506.735 507 303 305 2865.166 2867.208 561.7354 541.0972 340.2723 334.8615 3370.795 3468.461 468.5343 473.9662 208.2185 330.919 3474.678 3488.03 514.5964 520 295 297 4235.939 2841.011 559.6968 550.5739 350.0228 341.2642 428.4895 4278.622 527.4733 523.5819 208.2185 330.4919 2569.188 338.5981 490.5222 519 299 301 2854.111 2854.219 551.3961 543.2766 376.6521 359.0934 3415.884 3449.611 511.243 528.6366 331.4785 338.7397 2564.208 3433.359 525.5302 50	916 305.9 345.663 366 294.8215 293.192
303 305 2865.166 2867.208 561.7354 541.0972 340.2723 334.8615 3370.795 3468.461 468.5343 473.9662 208.2185 330.919 3474.678 3488.03 514.5964 520 295 297 4235.939 2841.011 559.6968 550.5739 350.0228 341.2642 4284.895 4278.622 527.4733 523.5819 208.2185 330.4919 2569.188 3385.981 490.5222 519 299 301 2854.111 2854.219 551.3961 543.2766 376.6521 359.0934 3415.884 3449.611 511.243 528.6366 331.4785 338.7397 2564.208 3433.359 525.5302 50	366 294.8215 293.192
295 297 4235.939 2841.011 559.6968 550.5739 350.0228 341.2642 4284.895 4278.622 527.4733 523.5819 208.2185 330.4919 2569.188 3385.981 490.5222 519.993 299 301 2854.111 2854.219 551.3961 543.2766 376.6521 359.0934 3415.884 3449.611 511.243 528.6366 331.4785 338.7397 2564.208 3433.359 525.5302 50	
299 301 2854.111 2854.219 551.3961 543.2766 376.6521 359.0934 3415.884 3449.611 511.243 528.6366 331.4785 338.7397 2564.208 3433.359 525.5302 50	
303 305 2851.653 2869.821 553.7677 543.8042 346.1711 347.44 3484.139 3482.982 493.9665 497.0681 178.9832 351.4939 3541.201 3426.485 495.4621 527	838 305.8051 320.02
295 297 4235.915 2840.159 558.8617 543.8674 348.7244 342.525 4345.033 4310.343 465.7351 514.3511 301.7872 348.601 2559.526 3414.71 489.266 505	
299 301 2864.091 2847.136 548.6024 533.6068 366.5257 355.267 3421.798 3485.754 529.0999 481.7465 324.3557 322.1682 2566.563 3401.513 529.5195 500	
303 305 2857.226 2870.121 549.1909 544.1115 348.4853 346.989 3461.478 3515.989 517.4446 522.877 204.1998 349.8143 3476.94 3474.156 467.2895 473	
295 297 4235.679 2850.142 563.642 544.8266 357.2484 339.673 4215.188 4384.653 499.0536 501.712 317.7411 325.0367 2584.529 3460.82 516.8234 517 299 301 2859.588 2843.769 551.4084 531.3312 359.5042 345.7718 3330.324 3437.044 533.8555 533.4912 349.8931 324.2932 2569.737 343.905 490.1534 502	
299 301 2859.588 2843.769 551.4084 531.3312 359.5042 345.7718 3530.324 3437.044 533.8555 533.4912 349.8931 324.2932 2569.737 3443.905 490.1534 502 303 305 2854.746 2866.983 545.3275 546.4106 340.9888 354.5321 3507.608 3431.513 516.1681 508.7436 219.8929 325.5009 3448.999 3474.151 512.2114 473	
295 297 4235.633 2844.473 564.7132 533.1169 363.6589 339.187 4330.001 4281.668 500.4392 531.2556 307.7915 311.8912 2574.05 3398.087 492.1332 511	
	1 1
299 301 2853.499 2840.504 546.4174 535.2596 369.4149 327.8606 3462.701 3451.626 507.1952 527.718 333.3354 334.4424 2561.146 3397.049 511.8376 50- 303 305 2848.781 2860.427 554.335 547.3047 343.462 350.2364 3454.264 3452.529 485.2639 484.4238 213.4292 321.2014 3448.117 3429.749 489.7065 538.	886 328.7564 346.24 508 346.3618 314.320
295 297 4235.695 2835.124 550.9998 512.8999 360.4237 345.0831 4303.186 4365.847 483.8532 518.2829 318.0182 306.6712 2571.361 3429.874 510.5202 483	568 342.7836 316.246
2 29 301 2842.188 283.22 356.863 539.688 363.5614 329.5917 3394.981 3489.914 496.1218 522.541 310.7109 345.0437 2531.758 3435.588 531.8323 474	
303 305 2841.851 2857.681 542.8929 548.7379 359.5547 354.4125 3377.382 3447.376 469.0301 522.9171 197.4162 299.3484 3463.164 3457.529 500.7173 544 295 297 4235.842 2834.423 542.9478 516.5182 332.6797 4326.629 4445.121 520.0923 518.8304 319.1497 344.6331 2569.537 3467.652 527.666 484.	606 338.8057 290.1 487 285.2081 339.953
299 301 2847.525 2822.857 534.5339 537.8507 360.5002 332.4513 3514.473 3476.453 506.4193 543.2968 318.6115 339.1389 2562.692 3396.74 500.7725 499.	272 292.3938 340.254
303 305 2839.497 2856.229 541.7733 554.9586 368.2707 349.5836 3447.524 3484.365 513.571 491.1841 169.4245 326.2012 3448.279 3472.96 494.8175 498. 105 107 135 697 1341 149.1241 149.1245 326.2012 3448.279 3472.96 494.8175 498.	
295 297 4235.807 2842.41 548.394 517.0762 348.838 342.7613 4366.921 4358.478 534.6727 537.1 331.8006 324.4326 2569.649 3450.92 482.1576 514. 299 301 2852.654 2818.777 541.3942 551.8688 350.7536 339.3084 3467.887 3434.047 533.4216 519.5013 318.7386 337.4207 2573.344 3493.333 499.376 516.	
303 305 2845.101 2859.85 549.7361 545.2499 363.6275 340.7894 3418.719 3461.921 495.7306 530.857 201.4282 296.0907 3371.327 3464.815 504.6794 524.	158 332.0623 336.499
295 297 4235.856 2828.16 561.4 517.4912 339.2717 339.9656 4358.029 4280.032 515.1163 520.4341 301.7409 311.0852 2570.01 3453.387 472.2345 495.	
299 301 2846.003 2823.927 547.8884 559.1285 359.7528 326.1819 3453.021 3500.615 544.1592 520.9449 313.7343 343.6175 2552.84 3438.135 513.3206 500 303 305 2846.762 2846.006 541.671 557.965 359.8163 337.309 3476.481 3478.572 485.7271 520.3431 205.9013 319.3591 3472.448 3493.887 512.1343 510.	
295 297 4235.738 2813.885 558.9424 524.2564 339.6264 340.827 4341.226 4272.062 519.3115 529.032 342.0903 342.3374 2555.729 3441.786 516.4899 492.	165 325.7104 320.92
299 301 2846.063 2826.407 544.5283 541.882 354.9368 329.647 3469.677 3453.05 503.5554 532.517 320.2513 302.2707 2564.157 3449.956 523.1369 507. 303 305 2835.018 2859.977 555.5255 565.3812 352.9486 358.4168 3474.609 3393.49 498.4059 495.9245 213.9004 321.8973 3387.85 3468.916 503.0721 538.	
303 305 2835.018 2859.977 555.5255 565.3812 352.9486 3474.609 3393.49 498.4059 495.9245 213.9004 321.8973 3387.85 3468.916 503.0721 538. 295 297 4235.683 2820.807 574.8336 523.1565 333.9953 335.1254 4302.709 4355.351 503.8653 543.6403 337.7553 324.653 2571.258 3404.964 505.9321 511.	
299 301 2848.388 2827.333 540.8102 542.011 365.9344 333.2373 3460.494 340.337 516.6548 499.4484 338.2431 334.1742 2571.988 3465.41 498.7625 485.	512 299.1711 319.137
303 305 2837.779 2833.203 545.1721 574.3134 354.3969 360.9447 3425.421 3445.565 533.1451 497.0183 195.717 533.9156 3392.038 3458.916 499.8112 482	
295 297 4235.73 2828.653 563.7302 517.9006 335.5606 330.472 4452.299 4335.674 490.5256 501.5159 299.9477 311.4561 2562.191 3446.998 522.1642 542. 299 301 2851.181 2836.091 529.7856 549.5345 360.0608 338.0183 3417.058 3488.196 528.3224 502.3401 342.9102 355.2545 2563.942 352.837 459.5745 528.	
303 305 2842.026 2848.864 548.3592 572.5765 350.7377 370.9806 3449.055 3537.28 501.5012 495.1578 205.6 353.6971 3438.471 3486.51 519.3807 493.	
295 297 4255.575 2819.025 569.4018 522.2225 329.4926 326.7581 3449.055 3537.28 509.4262 490.1977 338.5802 328.9518 2573.969 3433.049 488.3241 487.	
299 301 2828.133 2830.444 516.1687 546.084 347.6144 330.1531 3496.024 3448.752 538.645 507.7447 315.2097 322.3077 2570.754 3442.332 489.7299 491. 303 305 2820.963 2838.694 552.3593 568.3253 360.2547 367.6311 3449.451 3443.293 497.5652 540.6433 201.1053 319.8668 3459.938 3453.697 455.7375 528.	
303 307 2286304 305237 306327 307311 344329 477302 477301 346304 507311 344329 4873031 3381252 3203201 2573.179 346304 503837 497371 358	
299 301 2824.638 2821.123 520.2739 557.0218 345.387 320.7092 3508.281 3437.637 507.1878 516.707 318.6565 307.162 2562.767 3451.816 518.1656 496.	881 342.388 322.057
303 305 2809.159 2837.105 550.9778 559.1342 350.4919 363.2806 3455.588 3481.294 482.9492 503.6921 206.5169 330.3023 3392.909 3466.878 497.1192 480.	999 310.8878 374.397

Table2. Calculation of Energy potential (kCal/mol) in various Temperatures for IGF-1 at MM+, AMBER, OPLS.

We used over many instantaneous values to get an accurate estimate of the temperature. These methods, which rely upon uniform sampling of energy space, can yield thermodynamic data over the entire temperature range of interest and showed to overcome large free energy barriers. We have reported findings for six different temperatures of various sizes and topologies. Results are presented in table 2 in which potential energies of IGF-1 are indicated in various temperatures. The results are summarized in table 1 for 300 K in gas or solvent and in table 2 for 295, 297, 299, 301, 303 and 305 K temperatures. The theoretically possible stable conformers of free molecules were examined by means of a molecular dynamic calculation performed in a temperature interval from 0 to 500 K. For example, by the iterative calculation with time step of "100 ps", using "Chem3D" software, the experimental X-ray geometrical data reported for IGF-1 in crystalline structure, were used as input geometrical data (Hartung et al., 1992). At the next step, the appropriate ones, carefully selected

from the structures obtained throughout this calculation, were optimized using MM+, AMBER and OPLS force field parameters and included into the same software. In this paper, a comprehensive conformational research on free molecules was carried out.

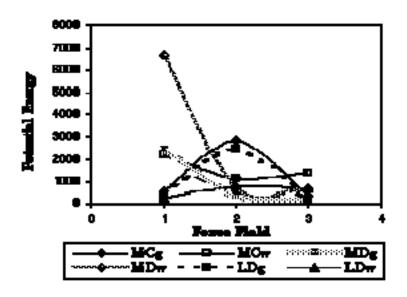


Figure3. The potential energy (kcal/mol) via time (ps) during Molecular Dynamic (MD) simulation at 300K in gas (R2=0.8173) and water (R2=0.7558) environments to a stabilized structure of IGF-1.

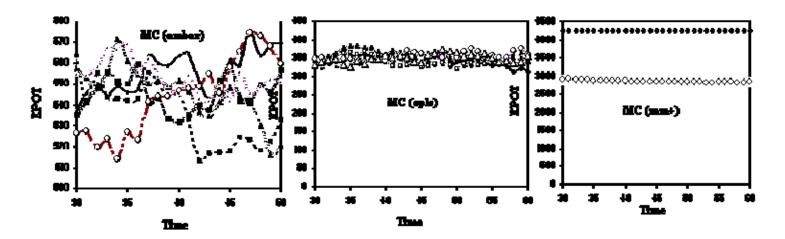


Figure 4. The potential energy(kcal/mol) via time (ps) during Monte Carlo (MC) simulation at 295,297,299,301,303 and 305 K using (a) AMBER (b) OPLS (c) MM+ force fields corresponding to a stabilized structure of IGF-1.

Potential energies for the three force fields of MM+, AMBER and OPLS at Monte Carlo simulation were compared in figure 4. The average energies are in good agreement with the simulation accuracy. The sampling results of step-size of MD and LD methods are presented in figures 5 and 6, respectively.

Discussion

In conclusion, in this work we used molecular dynamic models to explore the stability of IGF-1 by comparing theoretical methods of simulation. A highly selective effect of temperature and environment was discovered in chemical structure and it investigated the standard constant temperature at MC, MD and LD simulations. Molecular Dynamic simulation method has been employed as the main tool for studying conformational dynamics of biomolecules.

One of the force fields designed for treating macromolecules can be simplified by not considering explicitly – the so-called united atom approach is AMBER. Seemingly, solvent effects influence the calculated potential energy surface by lowering potential energy barriers on angle. This means that the parameterizations that have been developed for small molecules with considerable effort can be carried over into macromolecular calculations with little or no change. Also, the MM+ and OPLS force fields parameters were applied for IGF-1 model in gas and for water environment.

Also, the possible difference between the IGF-1 intramolecular VDW attraction and that with water were included in the hydrophobic interaction energy. The short- range repulsion represents the exclusive volume of each atom and needs to be calculated explicitly.

In a solution, the intramolecular VDW interactions of a protein molecule are balanced by

the intermolecular VDW interactions with solvent molecules. Thus, when solvent molecules are not explicitly included, the intramolecular VDW interactions must be adjusted accordingly. The longer-range attractive VDW interactions provide a nearly uniform background potential (Chandleret al., 1983), and therefore can serve as the reference for the VDW energy calculation (McCammon et al. 1980).

The measurement of the potential of solvation under similar conditions of temperature in solution along with investigation of energetic and structural aspects of solution were used to gain insight into the molecular level interaction with IGF-1. Solute– solvent pair interaction of potential energies show that the greater stability of solvent observed over all states investigated in this study is related to the MD/AMBER approach. The obtained results have demonstrated that the free molecule has a very flexible macro-cyclic structure. On the basis of the theoretical results obtained for the determined most stable, the dependencies of the geometrical and force constants parameters of the free molecule to its conformational structure were discussed.

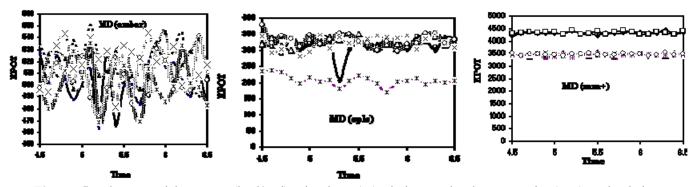


Figure 5. The potential energy (kcal/mol) via time (ps) during Molecular Dynamic (MD) simulation at 295,297,299,301,303 and 305 K using a) AMBER b) OPLS and c) MM+ force fields corresponding to a stabilized structure of IGF-1.

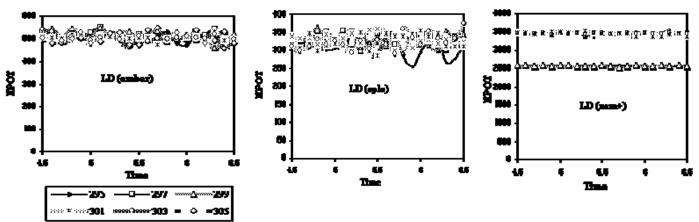


Figure 6. The potential energy (kcal/mol) via time (ps) during Langevin Dynamic (LD) simulation at 295,297,299,301,303 and 305 K using a) AMBER b) OPLS and c) MM+ force fields corresponding to a stabilized structure of IGF-1.

The potential energy, represented through the MD "force field" is the most crucial part of the simulation since it must faithfully represent the interaction between atoms, which is to be cast in the form of a simple mathematical function that can be calculated quickly. After equilibration, the MD simulation was very stable; therefore we tried to compare the difference between the relation coefficients R2=0.8173 in gas and R2=0.7558 in water. These results show that the force field of AMBER has a convenient relation in all simulation methods as well as in various media (figure 3).

As expected, AMBER demonstrates much smoother energy profiles than the other two simulation methods due to higher-order energy conservation in the modified Hamiltonian (figure 4a). The magnitudes of energy fluctuations in both MM+ and OPLS approaches are significantly smaller than the other (figure 4b, c). Observed data are almost identical for both choices of the MD simulation length suggesting that the MD simulation had been affected much more on acceptance rate - at least for this particular model than MC and LD approaches. This potential does not have any terms describing angular dependencies of hydrogen bonds and is similar to the 10-12 hydrogen bonding potential originally proposed by others (McGuire et al., 1972). They found that hydrogen bonding energies were represented adequately by a sum of Lennard-Jones and electrostatic interactions plus the 10-12 hydrogen bonding term with empirical constants adjusted according to the hydrogen bond type.

Because the functional form of such a hydrogen bonding term was very close to the Lennard–Jones component of the force field, the second-generation AMBER force field omitted it altogether (Cornell et al., 1995), relying instead on the combination of Lennard–Jones and Coulomb interactions to model hydrogen bonded complexes, thus the data of this force field in three simulation methods showed that the changes of potential energy via time at various temperatures are much better than MM+ and OPLS force fields (figure 4a, 5a, 6a).

Similarly, the widely used OPLS force field does not contain an explicit hydrogen bonding term: the emphasis of OPLS parameterization is on reproducing thermodynamic properties of organic liquids such as enthalpies of vaporization, densities and free energies of hydration (figure 4b, 5b, 6b) (Jorgensen, 1996; Jorgensen and Tirado-Rives, 1988).

Because each new term in the MM+ potential function requires additional empirical parameters, it is quite appealing to keep the functional form of the potential function as simple as possible (figure 4c, 5c, 6c).

MD simulation is suitable for obtaining the elastic properties of a system in our size. For certain confining environments, individual proteins do exhibit power-law dependence, but the relationship is different for each molecule. In other cases, the increase in stability upon confinement interestingly demonstrates no monotonic behavior. ANOVA showed that there is a significant difference between the differences in the potential energy in the amber force field and MM+ and OPLS (P-value=0.035). Furthermore, the Pearson correlation suggests that there is an inverse relationship (R=-0.25) between in-vitro temperature and stability of the structure.

These results also revealed that the solvation of IGF-1 is the major component for the interaction potential energy and it was clearly shown that the role of the solute-solvent interactions is more pronounced in IGF-1 solvation. The major part of this difference is due to the interaction of IGF-1 with solvent molecules corresponded to various simulation methods and force fields. A difficult task in the computational study of stabilized structure is to find a proper energy function that can lead to a unique structure. Our simulations showed that the simple energy function modified to include solvent effect has a parameter range that can simulate indicated structure at constant temperature of 300K.

Several molecular dynamic simulations could be performed over a wide range of temperatures, and the data could be combined using a weighted histogram approach (Weiner et al., 1984); however, the statistical error associated with the tails of the sampled distributions is usually large and can propagate when data from simulations at different temperatures are merged.

From the simulations, it is demonstrated that the kinetic temperature of the system is properly bounded around the prescribed equilibrium temperature. The length of each simulation was 100 ps. The relative drift of molecular temperature denoted by ΔT in percent, with respect to mean temperature; T in Kelvin has been measured. Figures showed the function of the reduced temperatures promote complex structure stability, whereas high reduced temperatures oppose it.

Acknowledgment

We thank Sahar Mollaamin and Alireza Ghorbani for their excellent technical assistance during this work. This work was supported by the Department of Chemistry, Science and Research Campus of Tehran. The authors thank Dr. Majid Monajjemi for critically reading the manuscript and providing useful suggestions.

References

- Berendsen W. F. (1990) Computer simulation of molecular dynamics methodology, applications and perspectives in chemistry. Angewandte Chemie International Edition in English 29: 992-1023.
- 2- Chandler D., Weeks J. D., and Andersen H. C. (1983) Van der Waalsvpicture of liquids, solids, and phase transformations. Science 220: 787-794.
- 3- Cornell W. D., Cieplak P., Bayly C. I., Gould I. R., Merz K. M., Ferguson D. M., Spellmeyer D. C., Fox T., Caldwell J. W. and Kollman P. A. (1995) A second generation force field for the simulation of proteins, nucleic acids, and organic molecules. Journal of the American Chemical Society 117: 5179-5197.
- 4- Daura X., Jaun B., Seebach D., van Gunsteren W. F. and Mark A. E. (1998) Reversible peptide folding in solution by molecular dynamics simulation. Journal of Molecular Biology 280: 925–932.
- 5- Dzubiell J., Swanson J. M. J., and McCammon J. A. (2006) Coupling Hydrophobicity, Dispersion, and Electrostatics in Continuum Solvent Models. Physical Review Letters 96: 087802.
- 6- Emmitte K. A., Wilson B. J., Baum E.W., Emerson H. K., Kuntz K. W., Nailor K. E., Salovich J. M., Smith S. C., Cheung M., Gerding R. M., Stevens K. L., Uehling D. E., MookJr. R. A., Moorthy G. S., Dickerson S. H., Hassell A. M., Leesnitzer M. A., Shewchuk L. M., Groy A., Rowand J. L., Anderson K., Atkins C. L., Yang J., Sabbatini P. and Kumar R. (2009) Discovery and (optimization of imidazo [1,2-a]pyridine inhibitors of insulin-like growth factor-1 receptor (IGF-1R). Bioorganic and Medicinal Chemistry Letters 19: 1004–1008.
- 7- Español P. and Warren P. B. (1995) Statistical mechanics of dissipative particle dynamics. Europhysics Letters 30: 191-196.
- 8- Hagler A. T. and Lifson S. (1974) Energy functions for peptides and proteins. II. Amide hydrogen bond and calculation of amide crystal properties. Journal of the American Chemical Society 96: 5327-5335.
- 9- Hamaneh M. B. and Buck M. (2007) Acceptable Protein and Solvent Behavior in Primary Hydration Shell Simulations of Hen Lysozyme. Biophysical Journal 92: 49-51.
- 10- Hartung H., Ahnert R., Schollmeyer D., Holdt H. J., Teller(1992)Coronanden mit 1,2-Dithio-ethen-Kristallstrukturen Einheiten. II. der beiden Thiakronenether 8,9-Dicyan-8,9-didehydro-7,10dithia[12]krone-4 und 11,12-Dicyan-11,12-didehydro-10,13-dithia[15]krone-5.Journal für Praktische Chemie/Chemiker-Zeitung 334:155-160.
- Hermida-RamÓn J. M., Öhrn A. and KarlstrÖm G. (2009) Aqueous solvent effects on structure and lowest electronic transition of methylene peroxide in

an explicit solvent model. Chemical Physics 359: 118–125.

- 12- HyperChem 7.0 program, Hypecube Incorporated, Gainesville, FLorida, the United States of America, (2001).
- 13- Jorgensen W. L. and Tirado-Rives J. (1988) The OPLS potential functions for proteins: Energy minimizations for crystals of cyclic peptides and crambin. Journal of the American Chemical Society 110: 1657-1666.
- 14- Jorgensen W. L., Maxwell D. S., and Tirado-Rives J. (1996) Development and testing of the OPLS all atom force field on conformational energetics and properties of organic liquids. Journal of the American Chemical Society 118: 11225–11236.
- 15- Karplus M. and Petsko G. A. (1990) Molecular dynamics simulations in biology. Nature 347: 631-639.
- 16- Kitchen D. B., Decornez H., Furr J. R. and Bajorath J. (2004) Docking and Scoring in Virtual Screening for Dryug Discovery: Methods and Applications. Nature Reviews 3: 935-949.
- 17- Laajok L. G., Francis G. L., Wallace J. C., Carver J. A. and Keniry M. A. (2000) Solution Structure and Backbone Dynamics of Long-[Arg³]insulin-like Growth Factor-I^{*}. The Journal of Biological Chemistry. 275: 10009-10015.
- 18- Li Y., Higashi Y., Itabe H., Song Y. H., Du J. and Delafontaine P. (2003) Insulin-like growth factor-1 receptor activation inhibits oxidized LDL-induced cytochrome-c release and apoptosis via the phosphatidylinositol 3 kinase/Akt signaling pathway. Arteriosclerosis,Thrombosis,and Vascular Biology 23: 2178-2184.
- 19- MacKerrell A. D., Bashford D., Bellott M., Dunbrack R. L., Evanseck J. D., Field M. J., Fischer S., Gao J., Guo H., Ha S., Joseph-McCarthy D., Kuchnir L., Kuczera K., Lau F. T. K., Mattos C., , Michnick S., Ngo T., Nguyen D. T., Prodhom B., Reiher W. E., Roux B., Schlenkrich M., Smith J. C., Stote R., Straub J., Watanabe M., Wiorkiewicz-Kuczera J., Yin D. and Karplus M. M. (1998) Allatom empirical potential for molecular modeling and dynamics studies of proteins. The Journal of Physical Chemistry B 102: 3586-3616.
- 20- McCammon J. A., Northrup S. H., Karplus M., and Levy R. M. (1980) Helix-coil transitions in a simple polypeptide model. Biopolymers 19: 2033-2045.
- 21- McGuire R. F., Momany F. A., and Scheraga H. A. (1972) Energy parameters in polypeptides. V. Empirical hydrogen bond potential function based on molecular orbital calculations. The Journal of Physical Chemistry 76: 375-393.
- 22- Na'ray-Szabo'G. and Berenteb I. (2003) Computer modeling of enzyme reactions. Journal of Molecular Structure 666–667: 637-644.
- 23- Ozkan S. B., Dalgy'n G. S. and Haliloglu T. (2004) Unfolding events of Chymotrypsin Inhibitor 2 (CI2) revealed by Monte Carlo (MC) simulations and their consistency from structure-based analysis of conformations. Polymer 45: 581–595.

- 24- Phillips J. C., Braun R., Wang W., Gumbart J., Tajkhorshid E., Villa E., Chipot C., Skeel R. D., Kalé L. and Schulten K. (2005) Scalable Molecular Dynamics with NAMD. Journal of computational Chemistry 16: 1781-1802.
- 25- Ponder J. W. and Case D. A. (2003) Force fields for protein simulations. Advances in Protein Chemistry 66: 27-85.
- 26- Sung S. and Wu X. W. (1997) Molecular dynamics simulations of helix folding: the effects of amino acid substitution. Biopolymers 42: 633-644.
- 27- Sung S. S. (1999) Monte Carlo Simulations of β-Hairpin Folding at Constant Temperature. Biophysical

Journal 76: 164 -175.

- 28- Tafazzoli M. and Khanlarkhani Ali. (2007) Theoretical investigation of the enhanced solubility of perfluorobenzene in the supercritical carbon dioxide as a function of temperature and density by Monte Carlo simulation. Chemical Physics Letters 444: 48–55.
- 29- Weiner S. J., Kollman P. A., Case D. A., Singh U. C., Ghio C., Alagona G., Profeta S. and Weiner P. (1984) A new force field for molecular mechanical simulation of nucleic acids and proteins. Journal of the American Chemical Society 106: 765–784.