

Science

INTERNATIONAL JOURNAL OF RESEARCH – GRANTHAALAYAH

A knowledge Repository



STUDY ON DIVERSITY OF AQUATIC INSECTS IN RAMAUA RESERVOIR OF GWALIOR DISTRICT (M. P.)

Sharma K.¹, Lodhi R. K.², Rao R. J.³

^{1, 2, 3} School of Studies in Zoology, Jiwaji University, Gwalior, MP, India

Abstract

Aquatic insects are those which live a part of their life cycle in water. In addition to their significant ecosystem function aquatic insects are also a primary source of food for fishes and amphibians. Inland wetlands of India serve as the habitat for more than 500 species of aquatic insects which are mainly from Ephimeroptera, Odonta and Trichoptera. The study was conducted during early hours of the day from August, 2019 to November 2019. Three sites were selected for the study i.e. vegetation site, agricultural site and disturbed vegetation site. The checklist of recorded aquatic insects is shown with their taxa, order, family and scientific name and common name. Total 24 species of aquatic insects were found in three different sites. The study of population of insects in different sites revealed the fact that the population of aquatic insects was governed by abiotic and biotic factors.

Keywords: Diversity; Aquatic Insects; Environment; Habitat; Ramaua Reservoir.

Cite This Article: Sharma K., Lodhi R. K., and Rao R. J. (2020). "STUDY ON DIVERSITY OF AQUATIC INSECTS IN RAMAUA RESERVOIR OF GWALIOR DISTRICT (M. P.)." *International Journal of Research - Granthaalayah*, 8(2), 140-146. https://doi.org/10.5281/zenodo.3694295.

1. Introduction

Insects are the most diverse group of organisms in freshwater. Aquatic insects are those which live a part of their life cycle in water. There are about 45000 species of insects, known to inhabit diverse freshwater ecosystems. Less than 3% of all species of insects have aquatic stages in some freshwater biotopes, insects may comprise over 95% of the total individual or species of macro invertebrates. They play important ecological roles in keeping freshwater ecosystems functioning properly (Choudhary and Janak, 2015).

Different functional feeding groups of aquatic insects such as shredders, scrapers, filter feeders and predators are important links in nutrient recycling. Aquatic insects primarily process wood and leaf litter reaching the wetland from the surrounding landscape. Nutrients processed by aquatic insects are further degraded into absorbable form by fungal and bacterial action. Plants in the riparian zone absorb this nutrient soup transported through the wetlands. In addition to this significant ecosystem function, aquatic insects are also a primary source of food for fishes and amphibians (Tachet et al., 2003).

The origin of aquatic insects has been controversial and doubts still exist as to whether or not insects are primarily or secondarily adopted to aquatic environment. Widely accepted view is that the ancestor of Myriapod-insect group (millipedes, centipedes and insects) lived in leaf litter areas along margins of pond like environment Primitive insects of this moist environment were ancestors of aquatic insects. Their fossil record extends to Devonian in the Paleozoic era. Among extend aquatic insects, dragonflies (Odonata) and mayflies (Ephemeroptera) are the most primitive and only insects with aquatic juveniles. The understanding of aquatic insect evolution and phylogeny has been hampered by poor fossil record of freshwater animals. Aquatic insects are capable of withstanding a harsh and severe environment and can live in any climatic conditions (Polhemus, 1979). Through their feeding strategies, aquatic insects enhance the nutrient cycling of the river and also support communities of higher organisms like fish, frog and others (Kumar, 2014).

India is rich in biodiversity and possesses about 108276 species of insects. Indian subcontinent is one of the mega biodiversity countries of the world occupying ninth position in terms of freshwater mega biodiversity (Mittermeier et al., 1997). Inland wetlands of India serve as the habitat for more than 500 species of aquatic insects which are represented predominantly by Ephemeroptera (mayflies), Odonata (dragonflies) and Trichoptera (caddisflies), (Subramanian and Sivaramakrishnan, 2007). In the present study on aquatic insect diversity in Gwalior has been assessed.

2. Study Area

Ramaua Dam is situated in the Eastern side of Gwalior city of the state Madhya Pradesh, India. Located along the geological coordinates 78° 10' 58.1916" E and 26° 13' 5.8332" N near the Ramaua village .The dam is surrounded by hilly area .The river attached with it is the Morar river .The area of this dam is about 3177 hectare , from which 4400 hectare is used for the cultivation of kharif crops, while remaining is used for the cultivation of rabi crops .the low reservoir level (214.88 M) and the full reservoir level is (225.55 M) .the difference between the two 10.06 M and the maximum water level capacity is about 226.77 M and the dead store water capacity is 0.141 cubic meter (Figure 1).

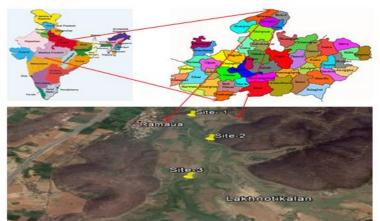


Figure 1: Showing the Location sites in Ramaua Dam at Gwalior

3. Methodology

The study was conducted during the early hours of the day from September, 2019 to November, 2019. Three sites were selected for the study i.e. vegetation site, agricultural site and disturbed vegetation site. A length of 100m reach was considered as a unit and the aquatic entamofauna were sampled using kick net which are of 500µm mesh size. The dip net was placed in between every site for collection. One meter above stream bottom substrates was kicked to dislodge invertebrates clinging to debris and stones into the kick net. The contents were emptied into the tray and invertebrates were collected. The kick net was employed to trap specimens clinging to vegetation, root mats etc., along the boundary (Merit and Cummins, 1988). The collected specimens were preserved in jars containing formalin. They were identified with the help of experts at the department.

4. Result and Discussion

The Checklist of recorded aquatic insects is shown with their taxa, order, family and scientific name and common name given in table 1. During the present study a total of 24 species of aquatic insects belonging to 6 orders and 18 families have been recorded from the three sampling sites of the study area. The majority of the aquatic insect species (17 in number) were recorded from the site 1 of the water body where there was the presence of majority of macrophytes. From the sites 2 and 3 a total of 11 and 15 species were recorded respectively (Table 2). Occurrence of diverse insect species in relation to luxuriant aquatic vegetation on account of shelter, breeding sites and food which has also been recorded at site 1.

During the study period it is find out that at site 1 highest total no of species individual 105 were recorded while at site 2 and 3 total number of individual 64 and 68 recorded respectively. Hydrophilidae beetles inhabit the shallower regions of water bodies with abundant macrophytes and feed usually on detritus, algae and decaying vegetative matter (Khan and Ghosh, 2001). Choudhary and Janakahi (2015) reported 12 species of aquatic insects from Lakhabanjara Lake, Sagar. Sharma et al., (2010) reported 12 species of aquatic insects from Kishanpura Lake, Indore. Similar observations have been reported by (Venkateswarju, 1969) from Moosi River Hyderabad. The sites 2 and 3 were disturbed by anthropogenic activities due to which the diversity of insects was low at these sites. Hepp et al., (2013) reported that destruction of habitat and water chemistry can lead to the reduced diversity of aquatic macro invertebrates.

Family wise recorded species from study area given in table 4, and family wise percentage of species recorded shown in fig. 1. Coenagrionidaes family is show the highest percentage with three species rest of family show the lowest percentage respectively. Overall species diversity revealed that the insects from the order Hemiptera were the most dominant and that of Lepidoptera were the least dominant in the water body. The percentage of insect species from various families reported. Aquatic insect taxa from orders Lepidoptera and Ephemeoptera were very low in diversity contributing only 5 and 9 %, however the taxa from orders Hemiptera and Diptera were found dominant throughout the study period with a percentage composition of 38 % and 24 % respectively.

S. No.	Order	Family	Scientific name	Common name
1	Coleoptera	Hydrophilidae	Tropisternus	Hydrophilid beetle
			lateralis	
2		Notoridae	Hydrocanthus sp.	Burrowing water beetle
3	Hemiptera	Belostomidae	Diplonychus indicus	Water bug
4			Lethocerus indicus	Giant water bug
5		Corixidae	Sigara alternate	Water boatman
6		Nepiidae	Nepa sp.	Water scorpion
7			Ranatra sp.	Water stick insects
8		Vellidae	Microvelia sp.	Common pond skater
9		Naucoridae	Pelocoris sp.	Creeping water bugs
10		Notonectidae	Notolecta undulate	Grouse winged back
				swimmer
11	Diptera	Syrphidae	Eristalis sp.	Rat tailed maggots
12		Chironomidae	Diamesinae sp.	Non-biting midges
13			Chironomus sp.	Blood worm
14		Ephidridae	Brachydeutera sp.	Shore flies
15			Ephydra sp.	Brine flies
16		Psychodidae	Telmatoscopus sp.	Lake flies
17		Stratiomyidae	Euparyphus sp.	Soldier flies
18	Odonata	Coenagrionidaes	Ischnura sp.	Blue tailed damsel fly
19			Enallagma	Bluets
20			Ischnuraaurora	Golden dartlet
21		Petaluridae	Tachopteryx	Damsel flies
22	Lepidoptera	Pyralidae	Ostrinia sp.	Aquatic moth
23	Ephemeroptera	Leptophlebiidae	Leptophlebia	Black and blue quills
24]	Siphlonuridae	Ameletus	Brown dun

Table 1: Checklist of aquatic insect recorded from study area during study period

Table 2: Presence of aquatic insect at different selected sites

S. No.	Common name	Site 1 Rich Vegetation	Site 2 Agricultural	Site 3 Disturbed
1	Tropisternus lateralis	+	-	-
2	Hydrocanthus sp.	+	-	-
3	Diplonychus indicus	-	-	+
4	Lethocerus indicus	+	+	+
5	Sigara alternata	+	-	+
6	Nepa sp.	+	+	+
7	Ranatra sp.	+	+	+
8	Microvelia sp.	+	-	-
9	Pelocoris sp.	-	-	+
10	Notolecta undulate	+	-	-
11	Eristalis sp.	-	+	+
12	Diamesinae sp.	+	+	+

ISSN- 2350-0530(O), ISSN- 2394-3629(P) Index Copernicus Value (ICV 2018): 86.20 DOI: 10.5281/zenodo.3694295

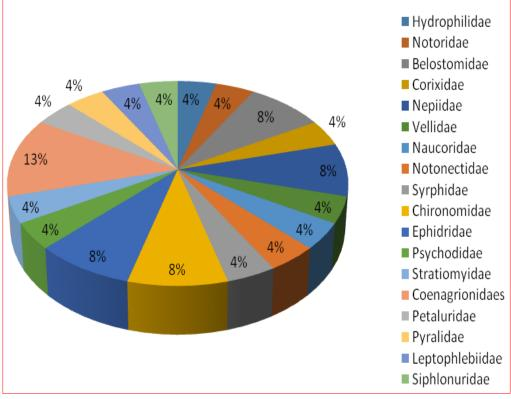
13	Chironomus sp.	+	+	+
14	Brachydeutera sp.	+	-	-
15	Ephydra sp.	+	-	-
16	Telmatoscopus sp.	-	-	+
17	Euparyphus sp.	+	-	+
18	Ischnura sp.	+	-	+
19	Enallagma	-	+	+
20	Ischnuraaurora	+	+	-
21	Tachopteryx	+	+	+
22	Ostrinia sp.	-	+	-
23	Leptophlebia	+	+	-
24	Ameletus	_	=	+
Total		17	11	15

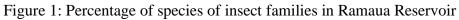
Table 3: Abundance of recorded species at selected sites

S. No.	Common name	Site 1	Site 2	Site 3
		Vegetation rich	Agricultural site	Disturbed site
1	Tropisternus lateralis	3	0	0
2	Hydrocanthus sp.	5	0	0
3	Diplonychus indicus	0	0	2
4	Lethocerus indicus	8	6	4
5	Sigara alternata	7	0	2
6	Nepa sp.	5	5	4
7	Ranatra sp.	4	3	4
8	Microvelia sp.	1	0	0
9	Pelocoris sp.	0	0	5
10	Notolecta undulate	3	0	0
11	Eristalis sp.	0	5	5
12	Diamesinae sp.	3	1	2
13	Chironomus sp.	1	3	1
14	Brachydeutera sp.	5	0	0
15	Ephydra sp.	6	0	0
16	Telmatoscopus sp.	0	0	3
17	Euparyphus sp.	5	0	3
18	Ischnura sp.	10	0	5
19	Enallagma	0	7	13
20	Ischnuraaurora	14	0	0
21	Tachopteryx	10	7	10
22	Ostrinia sp.	0	8	0
23	Leptophlebia	15	12	0
24	Ameletus	0	7	5
Total		105	64	68

S. No.	Name of family	Total No. of recorded species
1	Hydrophilidae	1
2	Notoridae	1
3	Belostomidae	2
4	Corixidae	1
5	Nepiidae	2
6	Vellidae	1
7	Naucoridae	1
8	Notonectidae	1
9	Syrphidae	1
10	Chironomidae	2
11	Ephidridae	2
12	Psychodidae	1
13	Stratiomyidae	1
14	Coenagrionidaes	3
15	Petaluridae	1
16	Pyralidae	1
17	Leptophlebiidae	1
18	Siphlonuridae	1

Table 4: Family wise recorded species in study area





5. Conclusion

This study documents the composition of aquatic insect communities in different sites studied. It shows the effect of natural and manmade interferences on the diversity of aquatic insects. Aquatic insects are probably best known for their ability to indicate the water quality in a particular environment. If a sample of the aquatic insects in a particular place is analyzed, in terms of sensitive kind versus tolerant kinds one can get a good measure of the environmental health.

References

- [1] Choudhary, A. and Ahi, J. (2015): Biodiversity of freshwater insects: A Review. International Journal of Engineering and Science, 4(10): 2319 1805.
- [2] Choudhary, A. and Janakahi. (2015): Diversity and distribution of aquatic insect population in Lakha banjara Lake, Sagar (MP), India. Journal of International Academic Research for Multidisciplinary, 3(5): 367.
- [3] Hepp, L. U., Restello, R. M. and Milesi, S. V. (2013): Distribution of aquatic insects in urban headwater streams. Acta Limnologica Brasiliensia, 25(1): 1-9.
- [4] Khan, R. A. and Ghosh, L. K. (2001): Faunal diversity of aquatic insects in fresh water wetlands of South Eastern West Bengal. Z.S.I. Kolkata p. 104.
- [5] Kumar, A. (2014): Studies on qualitative and quantitative abundance of aquatic entomofauna in glacial fed mountainous Goriganga river of Kumaun Himalaya Uttrakhand, India. International Research Journal of Environment Science, 3(4): 51-63.
- [6] Merrit, R. W. and Cummins, W. (1988): An Introduction to the aquatic insects of North America (2nd Edn.) Kendall. Hunt Publication Company, Dubuque, Iowa: 722.
- [7] Mittermeier, R. A. and Mittemeier, C. G. (1997): Megadiversity: Earth's Biologically Wealthiest Nation. In: McAllister, D.E., A.L. Hamilton and B. Harvery (Eds.). Global Freshwater Biodiversity. Sea Wind, Cemex, Mexico City, 11: 1-140.
- [8] Polhemus, J. T. (1979): Family Naucoridae the semiaquatic and aquatic hemiptera of California (Heteroptera: Hemiptera) Ed. Menke A.S. Bull California Insect survey; 21:131-138.
- [9] Sharma, S., Joshi, V., Kurde, S. and Singhvi, M. S. (2010): Biodiversity and abundance of benthic macroinvertebrates community of Kishanpura Lake, Indore (MP) India. Researcher, 2(10): 57-67.
- [10] Subramanian, K. A. and Sivaramakrishnan K. G. (2007): Aquatic insects of India-A Field Guide. Ashoka Trust for Ecology and Environment (ATREE), Bangalore, India, pp. 62.
- [11] Tachet, H., Richoux, P., Bourneau, M. and Usseliopolatera, P. (2003): Invertebratesd" eaudouce; systematique, biologie, ecologie. Fresh water invertebrates; systematic, biology, ecology. CNRS edition, Paris.
- [12] Venkateswarju, V. (1969): An ecological study of the algae of river moosi, Hyderabad (India) with special reference to water pollution-1 physico-chemical complexes. Hydrobiologia. 33: 117-143.

*Corresponding author. E-mail address: sharmakshitiz98@gmail.com