

Open Access

Species diversity, abundance and habitat association of spiders with relation to their guild composition in different habitats of North Bengal Wild Animals Park (Bengal Safari)

Ghosh Namrata, Biswas Rajib and Mitra Aditya

North Bengal Wild Animals Park, (Bengal Safari) Siliguri, West Bengal *Corresponding Author Email: <u>ghosh.namrata1991@gmail.com</u> | Email: <u>dr.pmahesh@gmail.com</u>

Manuscript details:

Received : 15.07.2018 Accepted : 30.10.2018 Published : 22.12.2018

Editor: Dr. Arvind Chavhan

Cite this article as:

Ghosh Namrata, Biswas Rajib and Mitra Aditya (2018) Species diversity, abundance and habitat association of spiders with relation to their guild composition in different habitats of North Bengal Wild Animals Park (Bengal Safari). *Int. J. of. Life Sciences*, Volume 6(4): 911-918.

Copyright: [©] Author, This is an open access article under the terms of the Creative Commons Attribution-Non-Commercial - No Derives License, which permits use and distribution in any medium, provided the original work is properly cited, the use is non-commercial and no modifications or adaptations are made.

Available online on http://www.ijlsci.in ISSN: 2320-964X (Online) ISSN: 2320-7817 (Print)

ABSTRACT

A field study was carried out to determine the spider population and diversity according to seasonal variation in the North Bengal Wild Animals Park, Bengal Safari. Seasonal sampling was conducted. The study was carried out using belt transects, vegetation beating, pitfall traps and leaf litter extraction. Consecutive survey for three seasons revealed occurrence of 38 species belonging to 16 families. Of these Salticids were predominant (31%) and Aranidae contributed 10% of the spider species. Shannon index, Simpson index and Evenness index were evaluated. Spiders belonging to different feeding guild and population were higher during summer season in comparison to other seasons. The study suggests influence of seasonal variations on occurrence and diversity of spiders in the study area.

Key Words: Bengal Safari, survey, spider species, seasonal variation, spider assemblages

INTRODUCTION

The greenness of the Darjeeling district of West Bengal is bestowed with great diversity of fauna owing to the existence of varied forest types and endemic vegetation existing here. The district comprises of several protected areas which serve a significant role in biodiversity conservation thereby demonstrating the human interaction with the natural world. The district is symbolized by its geological tracts comprising mainly alluvial and bhabhar formations. Ecologically suitable forest areas of the state over time have been declared as National Parks, Wild Life Sanctuaries and Reserves. With the aim of providing rewarding experience and promoting conservation of faunal resources, North Bengal Wild Animals Park has been established keeping in view of Central Zoo Authority's norms. Bengal Safari covers a small patch of Baikunthapur Forest Division amidst Sal dominated deciduous vegetation of Terai and Duars showcasing the wild beauty of Himalayan hotspot. It is a safari park which provides a glimpse of wild animals and

birds in the North Bengal plains to the public and to promote conservation of valuable faunal resources through display, preservation, exchange and rehabilitation in the wild.

Study area

The total study area of the North Bengal Wild Animals Park (Bengal Safari) is 297.00 Ha (Fig-1). This area lies between 26047'23" N to 260 48'39" N Latitude and 88o25'56"E to 88o27'08" E longitude. Elevation ranges between 140 to 167 m. The study area is situated in the cradle of Mahananda Wild Life Sanctuary and on the Mahananda river valley up to the elevation of 167 m with mixed and deciduous forest cover on the steep northern side, sloping down to gentle, dominated by Shorea robusta and grassy alluvial plains which helps in existence of a large variety of flora and fauna. The soil cover is sandy loam and the water table is about 15-25m. The annual average rainfall ranges from 2600mm to 4000mm. Bengal Safari is further subdivided into distinct zones namely- Herbivore safari (91.00 Ha), Tiger Safari Zone (20.00Ha), Leopard Safari Zone (20.00 Ha), Black Bear Safari Zone (20.00 Ha) and other enclosures comprising Gharial Pond(00.32 Ha), Crocodile Pond (00.40 Ha), Aviaries (2.00 Ha) and Trails (2.00 Ha). The study on the faunal diversity and compostion of spiders was conducted in the above mentioned regions within Bengal Safari comprising various habitats.

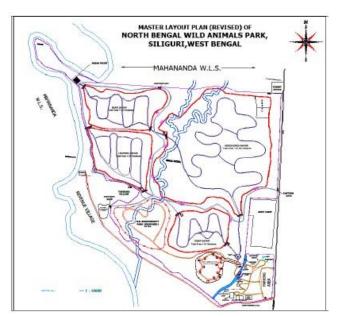


Fig-1: Layout plan of the North Bengal Wild Animals Park (Bengal Safari)

MATERIALS AND METHODS

The sampling of spiders had been done by using various methods like insects, such as direct searches, pitfall traps, vegetation beating, litter shifting, sweep net (Churchill and Arthur, 1999). The applied methods of sampling were belt transects, vegetation beating, pitfall traps and leaf litter extraction. The belt transects were of 10m length and 2m width with sampling restricted to the maximum height of 1m for 30 min at each site. Vegetation beating method was employed to collect spiders living in the shrub, high herb vegetation, bushes and small trees and branches (Coddington et al. 1991; Coddington and Levi 1991). Spiders were collected by beating the vegetation with a stick and collecting the samples on a cloth (1m²). The spiders were preserved in different vials filled with ethyl alcohol (70%) and marked with the sample number and also mounted by adhesive on cards in dry condition. Identification of spiders was done on the basis of morphological characteristics, including arrangement, eye cephalothorax, legs and abdominal pattern. All specimens were identified using the taxonomic keys for Indian spiders given by Tikader (1987, 1982 and 1980), Platnick (2016). For taxonomic, habitat and habitat classification Patel (2003), Biswas and Biswas (1992), Siliwal et al (2005), Sabbastian and Peter (2009), Pocock (1899), Subramanian (1955) and Balfour and Rypstra (1998) were followed.

RESULTS

The present study in Bengal Safari represents 16 families with 32 genera and 39 species arranged on their foraging behaviour in the field (Table-1). The distribution of some families was found to be continuous (Araenidae, Salticidae, Tetragnathidae), while some had very discontinuous distribution (Fig-3). Family Salticidae (12 species) occupy maximum number of species being the most dominant family with 31% of total species (Fig-3), whereas Araneidae (4 species), Lycosidae (4 species) holds about 10% of the species, Oxypidae (2 species), Thomisidae (2 species), Pisauridae (2 species), Therididae (2 species), Nephilidae (1 species), Sparassidae (2 species), Pholcidae (2 Species), Uloboridae (1 species) with Hersilidae (1 species), Tetragnathidae (2species), Selenopidae (1 species) and Scytodidae (1 species), Ctenidae (1 species), counts with only few species during the study (Table-1).

SI. No.	Scientific Name	Family	Order
1	Argiopes pulchella (Thorell,1881)	Araneidae	Araneae
2	Gasteracantha hasselti (Koch,1837)	Araneidae	Araneae
3	Gasteracantha fornicata (Fabricius, 1775)	Araneidae	Araneae
4	Gasteracantha kuhlii (Koch,1837)	Araneidae	Araneae
5	Neoscona sp	Araneidae	Araneae
6	Ctenus sp	Ctenidae	Araneae
7	Hersilia sp	Hersilidae	Araneae
8	Evippa sp	Lycosidae	Araneae
9	Lycosa mackenziei (Gravely, 1924)	Lycosidae	Araneae
10	Lycosa sp	Lycosidae	Araneae
11	Hippasa pisaurina (Pocock,1900)	Lycosidae	Araneae
12	Nephila maculata (Fabricus, 1793)	Nephilidae	Araneae
13	Oxyopes javanus (Tord Tamerlan Teodor Thorell, 1887)	Oxyopidae	Araneae
14	Oxyopes birmanicus (Thorell, 1887)	Oxyopidae	Araneae
15	Crossopriza sp	Pholcidae	Araneae
16	Pholcus sp	Pholcidae	Araneae
17	Dolomedus tenebrosus (Hentz, 1844)	Pisauridae	Araneae
18	Perenethis unifasciata (Chrysanthus, 1967)	Pisauridae	Araneae
19	Asemonea tenuipes (Pickard & Cambridge, 1869)	Salticidae	Araneae
20	Siler semiglaucus (Simon, 1901)	Salticidae	Araneae
21	Carrhotus viduus (Koch, 1846)	Salticidae	Araneae
22	Hyllus sp	Salticidae	Araneae
23	Menemerus bivittatus (Dufour, 1831)	Salticidae	Araneae
24	<i>Myrmarachne plateloides</i> (Pickard-Cambridge, 1869)	Salticidae	Araneae
25	Phintella sp	Salticidae	Araneae
26	Phintella vittata (C. L. Koch, 1846)	Salticidae	Araneae
27	Plexippus paykulli (Audouin1826)	Salticidae	Araneae
28	Telomonia dimidiata (Simom, 1899)	Salticidae	Araneae
29	Selenops radiates (Latrielle,1819)	Selenopidae	Araneae
30	Syctodes sp	Syctodidae	Araneae
31	Heteropoda venatoria (Linnaeus, 1767)	Sparassidae	Araneae
32	Olios sp	Sparassidae	Araneae
33	Leucauge decorata (Walckenaer, 1841)	Tetragnathidae	Araneae
34	Leucauge sp	Tetragnathidae	Araneae
35	Latrodectus geometricus (Koch, 1841)	Theridiidae	Araneae
36	Theridula sp	Theridiidae	Araneae
37	Uloborus sp	Uloboridae	Araneae
38	Thomisus spectabilis (Doleschall, 1859)	Thomisidae	Araneae
39	Misumena decorate (Tikader, 1980)	Thomisidae	Araneae

Table 1: Checklist of spider species surveyed in North Bengal Wild Animals Park (Bengal Safari)

Family	No of genus	No of Species	Feeding Guild	
Araneidae	3	5	Orb Weaver	
Ctenidae	1	1	Ground Runner	
Hersilidae	1	1	Ambusher	
Lycosidae	3	4	Ground Runner	
Nephilidae	1	1	Orb weavers	
Oxyopidae	1	2	Stalkers	
Pholcidae	1	1	Scattered line weaver	
Pisauridae	1	1	Ambushers	
Salticidae	9	10	Foliage Runner	
Selenopidae	1	1	Ground runner	
Syctodidae	1	1	Ground runner	
Sparassidae	2	2	Foliage runners	
Tetragnathidae	1	2	Orb web builders	
Theridiidae	2	2	Space Web builders	
Uloboridae	1	1	Orb Weavers	
Thomisidae	2	2	Ambusher	

Table-2. Total number of families, genera, species and functional guilds of spiders surveyed in North Bengal Wild Animals Park (Bengal Safari)

Table-3: Diversity indices of spider composition for different habitat transects at North Bengal Wild Animals Park(Bengal Safari)

INDEX	Site I	Site II	Site III	SiteIV	Site V
Shannon Weiner Index	1.232	1.077	0.766	0.903	1.079
Simpson Index	1.311	1.027	1.081	0.887	1.027
Pielou Evenness Index	0.038	0.033	0.027	0.041	0.035

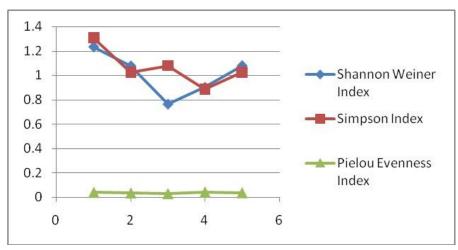


Fig-2: Comparative studies of Diversity indices and evenness index

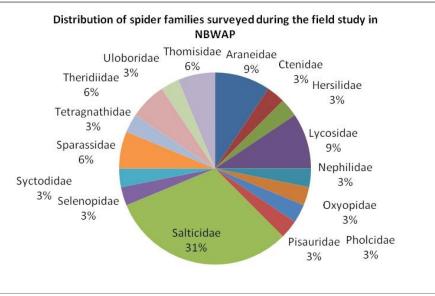


Fig-3: Distribution of spider families surveyed during the field study

The spiders were grouped into seven feeding guilds based on the foraging behaviour (Uetz *et al.* 1999) the orb weavers, stalkers, ground runners, foliage runners, sheet web builders, space web builders and ambushers. The dominant guild was of the ground runners with 26 species and is followed by orb weavers (23 species) some of these were also ground runners, stalkers (14 species), ambushers (13 species), space web builders (12 species), foliage runners (12 species) and sheet web builders (3 species) (Table-2). Most of the species shared feeding guilds depending on the vegetation cover. Most of the species were found in the winter season in comparison to those found in monsoon, summer.

Family Salticidae was counted as the dominant family for most of the months because it feeds on nymphs, larvae and insects whatever available throughout the year. Species of genus such as *Oxyopes, Leucage, Lycosa, Cyclosa, Argiope* were frequent in numbers owing to the thick herbaceous cover of the park. Spiders of family Thomisidae were mostly observed on the flowering plants, preying on the insects that accumulate on nectar containing flowers.

DISCUSSION

Spiders play a pivotal role in the functioning of ecosystem as well as in maintaini ng the insect density equilibrium within an area. It was found that areas with high productivity and higher number of producers exhibited high density of spiders (Oxford and Gillespie 1998). Some of the species of the family Salticidae, Thomisidae, Hersilidae, Pholcidae were abundantly distributed annually. Plant species richness and diversity appear to be a very important influencing factor for both ground-dwelling and grass-dwelling spider assemblages, vegetation is their main substrate for web building and a richly structured vegetation often ensures that a greater range of sizes and types of webs can be built (Uetz 1991).

The vegetation of this region comprises of mixed deciduous forest comprising trees such as Shorea robusta, Lagerstroemia hirsuta, Lagerstroemia parviflora, Schima wallichii, Alstonia scholaris. Shrubby vegetation comprises Chromolaena odorata, Clerodendrum infortunatum, Coffea bengalensis, Catunaregam spinosa, Abrus pulchellus, Croton caudatus, Caesalpinia cucullata, Herbaceous layer comprises Ageratum houstonianum, Ageratum convzoides, Oplismenus burmannii, Axonopus compressus, Leucas indica etc. The density and occurrence of spiders was proportional to the daytime temperature of the study area. It was observed that that the density of forest floor was richer during the summer season due to presence of humid weather and higher prey base. The occurrence of spiders during initial onset of monsoon was abundant due to the growth of new plants, thick herb cover. The depth of the litter on the forest floor significantly affected the density of spiders as litter cover depth ranged from 0.5 – 5.95 cm during the months of November-March, higher density of spiders were observed in forest floor having higher depth in the litter cover.



PHOTOPLATE 1: Spiders recorded in different habitats of Bengal Safari (NBWAP)

1) Plexippus paykulli; 2)Gasteracantha hasselti; 3)Syctodes sp; 4)Oxyopes javanus; 5)Evippa sp; 6) Lycosa; 7)Phintella sp; 8)Siler semiglaucus; 9)Phintella sp; 10) Gasteracantha kuhlii; 11)Pisaura sp; 12)Leucage decorate; 13)Argiope pulchella; 14) Pholcus sp; 15)Gasteracantha fornicate; 16) Lycosa sp; 17)Telemonia dimidata; 18) Oxyopes biramnicus;19)Hersilia sp; 20)Nephila pilipes; 21) Asomonea tenuips; 22) Menemerus bivittatus; 23)Phintella vittata; 24) Thomisus sp;25) Heteropoda venatoria;26) Crossopriza sp;27) Hyllus sp; 28) Misumena decorate; 29) Carrhotus viduus; 30)Perenethis sp; 31)Leucage sp; ; 32)Thomisus spectabilis; 34)Myrmarachne plateloides Thus changes in the spider composition and abundance are proportional to the seasonal environmental changes. Availaibility of several microhabitats amidst the dense forest cover results in higher diversity of spider species assemblage and composition in the study area as it serves as a cover for escape from predators and prey availability is fulfilled. Other favourable factors are availability of heterogenous niches, optimal forest litter, minimal anthropogenic disturbance in biodiversity rich zones, genetic variations and balanced prev-predator dynamics within the study area Thus further investigation of environmental changes and microhabitat availability would bring substantial outcomes regarding spider diversity and abundance in this region.

The species richness in five sampling sites of the study area showed considerable variation and higher richness as recorded during the three seasons (Fig-2). The species diversity index of different sampling sites was ranged from 0.766 to 1.232 (Table-2). In this study maximum diversity index was recorded higher in Site I (H = 1.232) within the herbivore safari as compared with Site II(\overline{H} =1.077) within the Bear & Leopard Safari area, Site III (\overline{H} =0.766) within the Park playground Area , Site IV(\overline{H} =0.903) Tiger Safari area, Site V(H=1.079) alongside the aviary trails. This is confirmed by Simpson's index of species diversity and abundance (SI=1.311, SII= 1.027 and SIII= 1.081, SIV=0.887, SV=1,027) (Table-3). The evenness index of three sampling stations (SI=0.038, SII= 0.033, SIII = 0.027, SIV =0.041 and SV=0.035) indicates uneven distribution of spider fauna in this study area (Table-3). Shannon-Weiner and Simpson's index indicated that Herbivore Area with thick vegetation cover comprising dominant deciduous trees, herb layer and dense forest floor is richest and more diversified. This may be due to the higher availability of suitable microhabitats, thick canopies, presence of higher organic load and high prey base, less anthropogenic disturbances.

CONCLUSION

The above mentioned field survey suggests that diversity in vegetation structure is proportional to the occurrence of spider species as it provides several types of niches for spiders to carry out biological as well as ecological activities. Overall, our results indicated that occurrence of uneven spider species composition is due to the different vegetation layers within the study sites such as forest floor comprised more species as compared to herbaceous layer. Hence it can be concluded that forest floor vegetation cover in the habitat is significant as different vegetation patches can provide habitat for very different spider assemblages and thus contribute to the overall spider diversity.

Acknowledgement

The authors are grateful to West Bengal Zoo Authority and Director, North Bengal Wild Animals Park (Bengal Safari) for permitting to use the research base in conducting the field studies in the study area during the collection, processing and identification of spiders.

Competing interests

Authors have declared that no competing interests exist.

REFERENCES

- Balfour RA and Rypstra AL (1998) The influence of habitat structure on spider density in a no-till soybean agroecosystem. *Journal of Arachnology*, 26: 221–226.
- Biswas B and Biswas K (1992) Fauna of West Bengal, Araneae: spiders. Zoological Survey of India, Calcutta, State Fauna Series: Part 3, pp.357-500.
- Churchill TB and Arthur JM (1999) Measuring spider richness: Effects of different sampling methods and spatial and temporal scales. *Jour. of Insect Conservation*, 3: 287-295.
- Coddington JA and Levi HW (1991) Systematics and evolution of spiders (Araneae). *Annual Review of Ecology and Systematics*, 22: 565-592.
- Coddington JA, Griswold CE, Dávila SD, Peñaranda E, Larcher SF (1991) Designing and testing sampling protocols to estimate biodiversity in tropical ecosystems. In the proceedings of the Fourth International Congress of Systematic and Evolutionary Biology "The Unity of Evolutionary Biology". Dudley EC (Ed.) Dioscorides Press, Portland. Pp: 44–60.
- Oxford GS and Gillespie RG (1998) Evolution and Ecology of spider colouration. *Annual Review of Entomology*, 43: 619-643.
- Patel BH (2003) Fauna of Protected Areas A Preliminary list of Spiders with the descriptions of three new species from Parambikulum Wildlife sanctuary, Kerala. *Zoos Print*; 18(10): 1207-1212.
- Platnick NI (2016) The world spider catalog. Version 17. American Museum of Natural History, New York. Available online at: http://research.amnh.org/iz/spiders/catalog [Accessed on 7 February 2018].
- Pocock RI (1899) Diagnoses of some new Indian Arachnida. Journal of the Bombay Natural History Society, 12: 744–753.
- Sebastin PA and Peter KV 2009 Spiders of India. Universities Press/ Orient Blackswan.

- Siliwal M, Molur S and Biswas BK (2005) Indian Spiders (Arachnida: Araneae) Updated checklist 2005. *Zoos Print*, 20: 1999-2049.
- Subramanian TV (1955) Habits and habitat of some common spiders found in Western Ghats. *Journal of the Bombay Natural History Society*, 52 (4): 876–881.
- Tikader BK (1980) Thomisidae (crab-spiders). Fauna of India (Araneae), Zoological Survey of India, Calcutta, 1: 1– 247.
- Tikader BK (1982) Family Araneidae (Argiopidae), typical orb weavers. Fauna of India (Araneae), Zoological Survey of India, Calcutta, 2: 1–293.
- Tikader BK (1987) Handbook of Indian Spiders. Zoological Survey of India, Calcutta, pp: 251.
- Uetz GW (1991) Habitat structure and spider foraging. In the book of *"Habitat structure: the physical arrangement of objects in space"* Bell SS, McCoy ED, Mushinsky HR (eds). Chapman and Hall, London, Pp 325–348.
- Uetz GW, Halaj J and Cady AB (1999) Guild structure of spiders in major crops. *Journal of Arachnology*, 27: 270–280.

© 2018 | Published by IJLSCI