OPEN ACCESS

Study of Dielectric and Electric properties of La³⁺ Doped Ni-Zn Nanoferrite

Kulkarni VD¹ and Rathod SM²

¹Department of Physics, Hutatma Rajguru Mahavidyalaya, Rajgurunagar, Pune, 410505, MS, India *Research Student, Science College, SRTM University, Nanded ²Nanomaterials & Lasers Research Lab, Abasaheb Garware College, Pune, 411004, MS, India E-mail: <u>kulkarni_vd55@yahoo.co.in</u> | <u>smragc@rediffmail.com</u>

Manuscript Details

Available online on <u>http://www.irjse.in</u> ISSN: 2322-0015

Editor: Dr. Arvind Chavhan

Cite this article as:

Kulkarni VD and Rathod SM. Study of Dielectric and Electric properties of La³⁺ Doped Ni-Zn Nanoferrite, *Int. Res. Journal of Science & Engineering*, January 2018 | Special Issue A2 : 6-9.

© The Author(s). 2018 Open Access This article is distributed under the terms of the Creative Commons Attribution 4.0 International License (http://creativecommons.org/licenses/by/4.0/), which permits unrestricted use, distribution, and reproduction in any medium, provided you give appropriate credit to the original author(s) and the source, provide a link to the Creative Commons license, and indicate if changes were made.

ABSTRACT

The rare earth La³⁺ material substituted in Nickel-Zinc nano ferrite was synthesized by sol-gel auto combustion method. The dielectric and electric properties of the Ni_{0.5}Zn_{0.5} La_xFe_{2-x}O₄nanoferrite where (x=0.025, 0.050, 0.075, 0.100, 0.125) were studied. The dielectric constant and dielectric loss was observed with the variation in frequencies. The a. c. resistivity was observed with the increase in Lanthanum concentration. The dc resistivity of Ni_{0.5}Zn_{0.5} La_xFe_{2-x}O₄ nanoferrite with increase in frequency was investigated at constant temperature 200°C using Two Probe method. The dc conductivity of Ni_{0.5}Zn_{0.5} La_xFe_{2-x}O₄ nanoferrite was observed with increase in Lanthanum concentration.

Keywords: - Sol-gel method, Ni-Zn nano ferrite, dielectric constant, dielectric loss, dc resistivity, a. c. resistivity.

INTRODUCTION

The Al³⁺ and Cr³⁺ doped Co-Ni spinel ferrites was successfully synthesized by the sol gel auto combustion method. The dielectric parameters decrease due to the doping of the nickel, aluminum and chromium ions in the cobalt ferrites. Such ferrite has the applications in the high frequency and electromagnetic wave absorbing devices due to the high dc resistivity [1]. The sol gel auto combustion method has the excellent mixture of the combustion and chemical gelation route. The sol gel auto combustion method has the good stoichiometric ratio and gives the ultrafine nanoparticles. The Lanthanum substituted in Nickel ferrite [2]. The cadmium substituted nickel- cobalt nanoferrite was synthesized by standard double sintering ceramic method. The resistivity was decreases with increase in cadmium content. The dielectric constant decreases as frequency increases. The AC conductivity increases as increase in frequency [3]. The Ni-Zn ferrite was prepared using the solid state reaction method. As temperature increases then the DC resistivity also decreases and DC resistivity was obtained by Two Probe Method [4]. The Zinc doped cobalt ferrite was successfully prepared by the solution combustion method. The electric and dielectric properties of Zinc doped cobalt ferrite were studied and it was found that dielectric constant and dielectric loss decreases as frequency increases [5]. The Cu+2doped Ni-Zn ferrite was synthesized by auto combustion method. It was reported that that dielectric constant and dielectric loss are depends on the frequency. The dielectric constant increases as copper content increases [6]. The $Ni_{1-x}Cd_xFe_2O_4$ ferrite was obtained by the sol gel auto combustion method. It was noted that dc resistivity is the temperature dependent. The dc resistivity decreases as temperature increases and hence Ni-Cd ferrite shows that the semiconducting behavior [7]. The $Cu_{1+x}Ti_xFe_{2-2x}O_4$ (x= 0.0, 0.05, 0.1, 0.15, 0.2 and 0.3) was synthesized by ceramic method. It was noted that dielectric constant and dielectric loss decreases as frequency increases and concluded that normal behavior of the dielectric [8]. The Ni-Cu-Zn ferrites were prepared by the oxalate based precursor method. The dielectric constant and dielectric loss decreases as increase in frequency [9].

The ferrites have large number of applications in various fields. Therefore, rare earth La³⁺ material doped in Nickel- Zinc ferrite was prepared by sol-gel auto combustion method. The dielectric and electric properties was studied.

MATERIALS AND METHODS:

All chemicals such as Ferric nitrate (Fe $(NO_3)_3.9H_2O)$, Nickel nitrate (Ni $(NO_3)_2 6H_2O)$, Zinc nitrate (Zn $(NO3)_2 6H_2O)$, Citric acid $(C_6H_8O_7)$, Ammonium hydroxide (NH4OH) was used in high purity AR grade. The stoichiometric ratio proportion of all

grade. The stoichiometric ratio proportion of all nitrates and citric acid was used. All nitrates were added in distilled water and stirred till to obtain the homogeneous solution. To maintain pH= 7, the ammonium hydroxide solution was added drop by drop during the stirring process. The Citric acid was used as a Fuel. This solution was stirred constantly for 3 to 4 hours to obtain sol at temperature 100°C. When a viscous brown gel was formed, then the autocombustion takes place. The fine powder of Ni_{0.5} Zn_{0.5} LaxFe2-xO4 nanoferrite was obtained. The Ni0.5 Zn0.5 La_xFe_{2-x}O₄ nanoferrite powder was sintered at 600 °C for 4 hours. The Ni_{0.5} Zn_{0.5} La_xFe_{2-x}O₄ (Where x=0.025, 0.050, 0.075, 0.1, 0.125) nanoparticles were synthesized by sol-gel auto combustion synthesis Method.

RESULT AND DISCUSSION:

Dielectric Properties:

The dielectric constant (ϵ) was calculated using the formula

$$\varepsilon = \frac{C^* t}{Eo^* S}$$

Where

C=capacitance in farad, *t* =thickness in meters, C=cross sectional area of pellet and εo = permittivity of free space.

The dielectric constants (ɛ) of the Ni_{0.5}Zn_{0.5} La_xFe_{2-x}O₄ where (x=0.025, 0.050, 0.075, 0.100, 0.125) nanoferrite was observed from 100Hz to 5 MHz and it is shown in Fig.1. It was found that the dielectric constant decreases as increase in the frequency, this shows that normal behavior of magnetic material. The dielectric loss (Tan δ) of the Ni_{0.5}Zn_{0.5} La_xFe_{2-x}O₄ where (x=0.025, 0.050, 0.075, 0.100, 0.125) nanoferrite was observed from 100Hz to 5 MHz and it is shown in Fig.2.The peaks was observed initially at lower frequencies. It was noted that the dielectric loss decreases with increase in frequencies at higher frequencies. Hence it gives the abnormal behavior of the dielectric loss at certain frequencies. The AC resistivity versus concentration of the Lanthanum graph is shown in Fig.3.

Int. Res. J. of Science & Engineering, Special Issue A2, January, 2018:

The AC resistivity is maximum at x=0.075. The AC resistivity is varying with the increase in Lanthanum concentration.

350 300 x=0.025 250 x=0.05 Dielectric Constant (ɛ) 200 x=0.075 150 x=0.100 100 x=0.125 50 0 4 6 8 -50 -100 log(f)

Fig.1: Graph of Dielectric Constant (ϵ) with log(f)

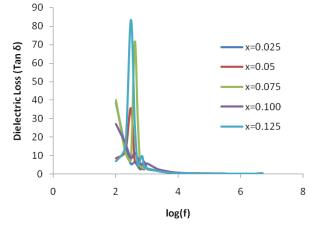


Fig.2: Graph of Dielectric Loss (Tan δ) with log(f)

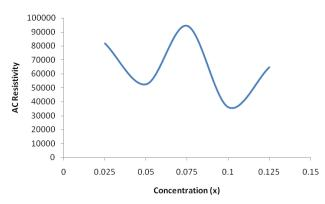


Fig.3: Graph of Concentration (x) with AC Resistivity

Electric Properties:

The dc resistivity (ρ) of the Ni_{0.5}Zn_{0.5} La_xFe_{2-x}O₄(where x = 0.025, 0.050, 0.075, 0.100 and 0.125) nanoferrite was obtained by Two Probe method. The dc resistivity was calculated by the formula

DC Resistivity (
$$\rho$$
)= $\frac{AP * R}{L}$
Where,
 Ap = Surface area of the pellet,
 R = Resistance of the sample,
 L = Length of the pellet

It was found that the DC resistivity of the $Ni_{0.5}Zn_{0.5}$ La_xFe_{2-x}O₄ nanoferrite at 200°C increases as Voltage increases and shown in Fig.4. The electric properties of the nanoferrite were decided by the cation distribution. The DC conductivity increases up to x=0.05 and decreases after x=0.05 at 200°C, which is shown in Fig.5.

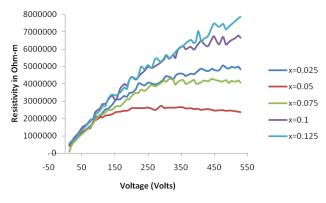


Fig.4: Graph of dc Resistivity with Voltage at 200°C

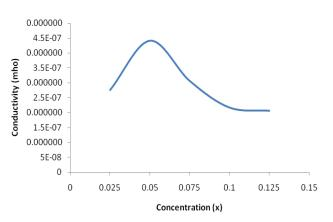


Fig.5: Graph of dc conductivity with concentration (x) at 200° C

CONCLUSION

The Ni_{0.5}Zn_{0.5} La_xFe_{2-x}O₄nanoferrite where (x=0.025, 0.050, 0.075, 0.100, 0.125) were synthesized successfully by the sol gel auto combustion method. The dielectric constant of all samples decreases as increase in the frequency; this indicates the normal behavior of magnetic material. The dielectric loss of all samples decreases with increase in frequencies after some initial peaks. It shows that the abnormal behavior of the dielectric loss at specific frequencies. The AC resistivity is fluctuating with the increase in Lanthanum concentration. The DC resistivity of all nanoferrite samples at 200°C increases with increase in Voltage. The DC conductivity decreases after x=0.05 at 200 °C.

Acknowledgement

We are thankful to Science College, Nanded, SAIF, IIT, Powai, Mumbai, Modern College, Ganeshkhind, Pune and Abasaheb Garware College, Pune.

REFERENCES

- 1. Pervaiz E, Gul IH. Low temperature synthesis and enhanced electrical properties by substitution of Al³⁺ and Cr³⁺ in Co-Ni nanoferrites", *Journal of Magnetism and Magnetic Materials*, 343, 194-202(2013).
- Maria Lumina Sonia M, Blessi S, Pauline S. Role of Lanthanum substitution on the Structural and Magnetic properties of nanocrystalline Nickel ferrites" IJARSE, 2014; 3(7): 360-367.
- 3. Aldar BA, Pinjari RK, Burange NM. Electric and Dielectric Behavior of Ni-Co-Cd Ferrite, *IOSR Journal of Applied Physics*, 2014; 6(4) Ver.II : 23-26.
- Abdul Samee Fawzi, Sheikh AD, Mathe VL, Structural, dielectric properties and AC conductivity of Ni (1-x) ZnxFe₂O₄ spinel ferrites, *Journal of Alloys and Compounds*, 2010; 502:231–37.
- Rani R, Gagan Kumar, Batoo Khalid Mujasam, Singh M. "Electric and Dielectric Study of ZincSubstituted Cobalt Nanoferrites Prepared by Solution Combustion Method", American Journal of Nanomaterials, 2013; 1(1): 9-12.

- 9
- Awati VV, Bobade DH, Kulkarni SD, Rathod SM. Structural, Dielectric and Magnetic Behavior of Cu+2 substituted Ni-Znferrite by Auto-combustion Technique", International Journal of Engineering Research and Applications, 2012; 2(6): 482-489.
- Devmunde BH, Raut AV, Birajdar SD, Shukla SJ, Shengule DR and Jadhav KM. Structural, Electrical, Dielectric, and Magnetic Properties of Cd²⁺ Substituted Nickel Ferrite Nanoparticles", *Journal of Nanoparticles*, 2016, Article ID 4709687, 8pp.
- Chaudhari SC and Patil RN. Dielectric behavior and A. C. Conductivity in Cu-Ti Ferrites", *Adv. Appl. Sci. Res.*, 2012; 3(6): 3848-3854.
- Raghavender AT, Shirsath SE, Vijaya Kumar K, "Synthesis and study of nanocrystalline Ni-Cu-Zn ferrites prepared by oxalate based precursor method", *Journal of Alloys and Compounds*, 2011; 509: 7004-7008.

© 2018 | Published by IRJSE

Submit your manuscript to a IRJSE journal and benefit from:

- Convenient online submission
- Rigorous peer review
- Immediate publication on acceptance
- ✓ Open access: articles freely available online
- ✓ High visibility within the field

Email your next manuscript to IRJSE : editorirjse@gmail.com