Variations in diet composition of sympatric *Trachypithecus francoisi* and *Macaca assamensis* in the limestone habitats of Nonggang, China

Qi-Hai Zhou^{1,*}, Zhong-Hao Huang¹, Hua Wei¹, Cheng-Ming Huang^{1,2,*}

¹ Key Laboratory of Ecology of Rare and Endangered Species and Environmental Protection, Ministry of Education; Guangxi Key Laboratory of Rare and Endangered Animal Ecology, Guangxi Normal University, Guilin Guangxi 541004, China

² Key Laboratory of Animal Ecology and Conservation Biology, Institute of Zoology, Chinese Academy of Sciences, Beijing 100101, China

ABSTRACT

Comparative studies of sympatric species are essential for understanding behavioral and ecological adaptation as well as the mechanisms that can reduce resource competition to allow coexistence. Francois' langurs (Trachvpithecus francoisi) and Assamese macaques (Macaca assamensis) are sympatric primate species found in the limestone seasonal rainforests of Nonggang Nature Reserve, southwestern Guangxi, China. To explore their different adaptation strategies, we collected data on diet using scan sampling at 15-min intervals. Our results revealed that Francois' langurs showed a more flexible diet composition than Assamese macaques. François' langurs increased dietary diversity and mature leaf consumption in response to seasonal scarcity of preferred young leaves and fruits, whereas Assamese macagues relied heavily on young bamboo leaves (Indocalamus calcicolus) in most months. These variations reflect the differences in digestive physiology, morphology, and the temporal and spatial distribution of food resources.

Keywords: François' langurs; Assamese macaques; Diet composition; Limestone habitat

INTRODUCTION

Comparative studies of sympatric species are essential for understanding behavioral and ecological adaptations, as well as the structure of animal communities (Fleagle et al., 1999; Fleagle, 2013). Many studies have revealed considerable variation in foraging strategies among sympatric primate species, with food type documented as one of the principal determining factors (Hadi et al., 2012; Nadjafzadeh & Heymann, 2008; Porter, 2001; Powzyk & Mowry, 2003; Singh et al., 2011; Tomblin & Cradford, 1994). For example, in the Peleonan forest of Sumatra, Presbytis potenziani feeds more selectively on fruits, whereas sympatric Simias concolor feeds predominantly on leaves (Hadi et al., 2012). In addition, sympatric primates can adopt different foraging strategies in response to temporal changes in food resources (Dammhahn & Kappeler, 2008; Porter, 2001; Standford, 2006; Thorén et al., 2011; Tutin & Fernandez, 1993). For example, gorillas (Gorilla gorilla) in Lopé Reserve, Gabon, rely on non-fruit foods when succulent fruits are scarce in the dry season, whereas sympatric chimpanzees (Pan troglodytes) continue to find and consume considerable quantities of fruit (Tutin & Fernandez, 1993). Many of these variations reflect differences in morphology, digestive physiology, and the temporal and spatial distribution of food resources (Hadi et al., 2012; Nadjafzadeh & Heymann, 2008; Powzyk & Mowry, 2003), and represent ecological niche separation, allowing the coexistence of sympatric primates.

The François' langur (Trachypithecus francoisi) and Assamese

DOI: 10.24272/j.issn.2095-8137.2018.046

Received: 24 November 2017; Accepted: 28 March 2018; Online: 03 April 2018

Foundation items: This study was supported by the National Nature Science Foundation of China (31670400, 31672285, 31660616), Guangxi Natural Science Foundation (2015GXNSFDA139013), Key Laboratory of Ecology of Rare and Endangered Species and Environmental Protection, Ministry of Education, China, and Guangxi Key Laboratory of Rare and Endangered Animal Ecology, Guangxi Normal University

^{*}Corresponding authors, E-mail: zhouqh@ioz.ac.cn; cmhuang@ioz.ac.cn

macaque (*Macaca assamensis*) are sympatric species that reside on the limestone hills of southwestern Guangxi, China (Zhang et al., 2002). Despite differences in morphology and digestive system (Chivers, 1994), previous studies have documented similar food habits between the two species, with both found to be predominantly folivorous but with fruit consumed when available (Ahsan, 1994; Chalise, 2003; Hu, 2011; Zhou et al., 2006). Thus, these similarities imply the possibility of food competition between the two species. To date, however, no comparative studies have reported on the foraging strategies of sympatric François' langurs and Assamese macaques, which is important for understanding their coexistence mechanisms.

In this paper, we compared the diet of François' langurs and Assamese macaques living sympatrically in the limestone habitats of southwestern Guangxi, China. We aimed to: (1) determine how food resources differ between them; (2) investigate how they adjust behavior in response to seasonal changes in food resources; and (3) explore whether differences in foraging strategies can explain their coexistence.

MATERIALS AND METHODS

Study sites and subjects

This study was conducted from October 2005 to September 2006 in Nonggang Nature Reserve (E106°42′–E107°4′, N22°13′–N22°33′, Figure 1), Guangxi Province, China. The reserve comprises three areas, Nonggang (5 426 hm²), Longhu (1 034 hm²), and Longshan (3 949 hm²), which are separated by farmland and villages. The reserve consists of limestone hills ranging from 400 m to 600 m a.s.l. (Guangxi Forest Department, 1993). The vegetation is characterized by limestone seasonal rainforest. Annual precipitation was 1 373 mm (October 2005–September 2006) and 952 mm (October 2006–September 2007). There are two distinct seasons: a rainy season from April to September with >80 mm monthly rainfall and a dry season in the remainder of the year with <80 mm monthly rainfall (Zhou et al., 2007).



Figure 1 Map of Nonggang Nature Reserve showing the study site and surrounding area

Our study site is found within the northwestern portion of Nonggang (Figure 1). We selected one group of François' langurs (n=9) and two groups of Assamese macaques (Group 1, n=15; Group 2, n=12) who ranged nearest to our temporary camp. The home ranges of the three study groups overlapped with each other. The François' langur group consisted of one adult male, five adult females, and three infants. Assamese macaque Group 1 consisted of two adult males, four adult females, four adult females, and five juveniles, and Group 2 consisted of two adult males, four adult

females, two adult individuals of unidentified sex, and four juveniles.

Ecological sampling

We conducted vegetation surveys in the main study area at the onset of behavioral data collection. We used a stratified random sampling method for the placement of vegetation plots. We placed 13 plots (50 m×10 m) in the main study area, including four in valley basins and nine on hillsides. The plots covered most vegetation types described by Shu et al. (1988). Within the plots, all trees with \geq 5 cm diameter at breast height were tagged. In total, we monitored 312 trees from 30 families at monthly intervals, and recorded the presence of young leaves, fruits, and flowers. The relative abundance of different plant parts was expressed as a percentage of trees bearing the plant parts of interest each month, regardless of the size of the canopy. Huang et al. (2010) described monthly phenology changes.

Data collection

We conducted behavioral observations of the François' langur group for 126 d (7-22 d each month) and of the Assamese macague groups for 58 d (3-9 d each month). Each day, data collection began when the monkeys were first encountered. and ended when they disappeared or entered their sleeping sites. We used scan sampling with 15-min intervals. Each scan lasted 5 min, followed by 10 min of inactivity until the next scan began. We recorded the activity of each individual seen during each scan. We watched each individual for 5 s after detection. The behaviors included four activity categories: resting, moving, feeding, and social behavior (e.g., grooming and playing). To avoid sampling bias toward certain individuals or a particular age-sex class, we collected behavioral records on as many different individuals as possible during a scan so that all individuals in the focal group were included, but we sampled no individual more than once. When the individual was feeding, we recorded plant species and parts eaten, e.g., young leaf, mature leaf, fruit, flower, seed, or other (e.g., petiole and stem). During the study period, a total of 8 168 behavior records were obtained from 3 052 scan samples for François' langurs, which included 1 599 feeding records. We collected 6 525 behavior records from 1 666 scan samples for Assamese macagues, which included 1 259 feeding records.

Data analysis

Because few records were collected in September or October 2005 for the Assamese macaque groups, we excluded data in these months from later analyses. We also excluded records for dependent infants and iuveniles because these animals were not acting independently. We determined the percentage of different plant species in the diet of each study group by calculating the percentage of feeding records devoted to them among annual total feeding records. We calculated the Shannon-Weaver diversity and evenness indices based on consumption of plant species. The Shannon-Weaver diversity index was calculated using the equation: $H' = -\sum P_i \times \ln P_i$ (where P_i is the proportion of feeding records of the *i*th plant species) and the evenness index was calculated using the equation: $J=H'/H_{max}=H'/\ln n$ (where n is the number of species eaten). Food category composition was expressed as the percentage of different plant parts in the monthly diet of the study group using monthly total feeding records. Annual food category composition was obtained by averaging the monthly percentages.

We used the Wilcoxon signed-rank test to examine inter-specific variations in the overall pattern of use of different food categories. The Mann-Whitney *U* test was used to examine seasonal variations in the use of different food categories. We used Spearman rank correlations to test the relationship between the abundance and consumption of different plant parts. All tests were two-tailed, with a significance level of 0.05.

RESULTS

During the study period, we identified 92 plant species consumed by François' langurs and 69 plant species consumed by Assamese macagues. Major foods (accounting for >1% of total feeding records) contributed to a large proportion of the total diet (François' langur: 80.6%; Assamese macaque: 85.2%, Table 1). However, the François' langurs used more plant species as major foods than did the Assamese macagues. Annual diversity and evenness of use of major food plants were higher for François' langurs (H=2.563, J=0.817) than for Assamese macaques (H=1.164, J=0.468). This indicated that Assamese macagues concentrated on fewer food species than François' langurs: the top 10 food species accounted for 82.8% of the Assamese macaque diet, but only for 54.3% of the Francois' langur diet. In particular, Indocalamus calcicolus, a small bamboo species, contributed to 62% of the annual diet of Assamese macaques.

There was no significant difference in monthly number of plant species eaten by François' langurs and Assamese macaques (*Z*=-0.356, *n*=10, *P*=0.722, Figure 2). However, inter-specific differences in seasonal dietary diversity in response to food availability were observed. François' langurs consumed more plant species in the dry season than in the rainy season (*U*=4.000, n_1 =6, n_2 =6, *P*=0.025). Monthly number of plant species eaten by langurs correlated negatively with monthly fruit availability (r_s =-0.840, n=12, *P*=0.001). For Assamese macaques, there was no significant seasonal difference in monthly number of food species (*U*=9.000, n_1 =5, n_2 =5, *P*=0.548).

In general, both species were highly folivorous, with leaves accounting for 71% and 77.4% of the overall diet for François' langurs and Assamese macaques, respectively (Figure 3). Fruits contributed to only a small proportion of the overall diet (17.4% for François' langurs and 13.4% for Assamese macagues). However, there was marked inter-specific variation in annual food category composition (Figure 3). Assamese macaques ate more young leaves (Z = -2.701, n = 10, P = 0.007), whereas François' langurs consumed more mature leaves (Z=-2.666, P=0.008) and other items (e.g., seeds and petioles, Z=-2.521, P=0.012). Moreover, inter-specific variation in seasonal dietary shift in response to food availability was detected. François' langurs consumed more young leaves in the rainy season than in the dry season (U=4.000, $n_1=6$, $n_2=6$, P=0.025, Figure 4). The consumption of young leaves correlated positively with their abundance ($r_s=0.865$, n=12, P<0.001). Conversely, the consumption of mature leaves (U=0.000, P=0.004) was higher in the dry season than in the rainy season. A significant and negative correlation was found between the consumption of young leaves and mature leaves $(r_s=-0.685, n=12, P=0.014)$. In addition, langurs consumed seeds only in the dry season (U=6.000, P=0.022), and the proportion to monthly diet varied from 6% (March) to 22% (January). For Assamese macaques, young leaves contributed to the highest proportion of the monthly diet almost year-round (Figure 4). In contrast to François' langurs, Assamese macaques consumed more young leaves in the dry season than in the rainy season, even though the difference was not

statistically significant (U=11.000, n_1 =5, n_2 =5, P=0.754). It is worth noting that young leaves of *Indocalamus calcicolus* contributed to the bulk of the macaques' total diet (Table 1) and young leaf consumption in most months (Figure 5). Macaques increased the consumption of this item in the dry season compared with the rainy season, but the difference was not statistically significant (U=8.000, P=0.421).

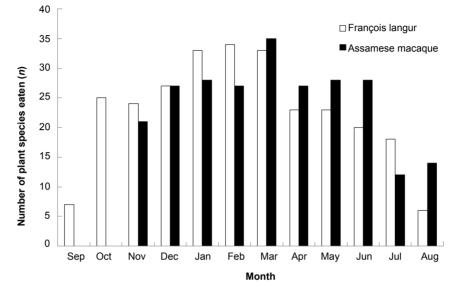


Figure 2 Monthly number of plant species eaten by sympatric François' langurs and Assamese macaques at Nonggang

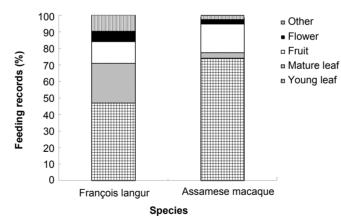


Figure 3 Annual diet composition of sympatric François' langurs and Assamese macaques at Nonggang

DISCUSSION

In this study, both primates exhibited marked differences in their choice of food species. Compared to François' langurs, Assamese macaques concentrated more foraging effort on a few food species, especially *Indocalamus calcicolus*, which accounted for 62% of their diet. This small bamboo is superabundant and endemic to limestone hills (Liang et al., 1988). Thus, using more readily available common plant species as a food source may be an effective strategy for Assamese macaques to survive in limestone habitats. In contrast, François' langurs showed more flexibility in food choice, as reflected in their higher dietary diversity and evenness indices. Moreover, François' langurs tended to select less common plant species as favored foods. Of the top 10 food species, only two (*Pithecellobium clypearia, Clausena anisum*) belonged to the dominant tree species in the habitat (Zhou et al., 2006).

Although both primates were highly folivorous, they exhibited dietary differences: François' langurs consumed more mature leaves and less young leaves than Assamese macaques. These variations may reflect differences in feeding strategies in response to changing food availability. In typical colobine species diets, young leaves and fruits are often preferred foods (Oates, 1994; Yeager & Kool, 2000). When young leaves and fruits became scarcer in the dry season, François' langurs significantly increased their consumption of mature leaves. Mature leaves are abundant and available, but rich in cellulose and poor in nutrition (Richard, 1985). They usually serve as fallback foods for primates during periods of preferred food scarcity (Marshall & Wrangham, 2007). In contrast,

Assamese macaques maintained a high level of young leaves in the diet almost year-round, even an increase in young leaf consumption in the dry season. This could be related to the fact that Assamese macaques relied heavily on young leaves of *Indocalamus calcicolus*, which contributed to the bulk of their diet in most months and exhibited a similar tendency to young leaf consumption. Young leaves of this bamboo species are plentiful throughout the year, and their availability is invariant between seasons (personal observation), which may provide a long-term staple food resource for the macaques in limestone habitats. Thus, the bamboo-dominated diet could be a key factor in the differences in fallback foods between Assamese macaques and François' langurs.

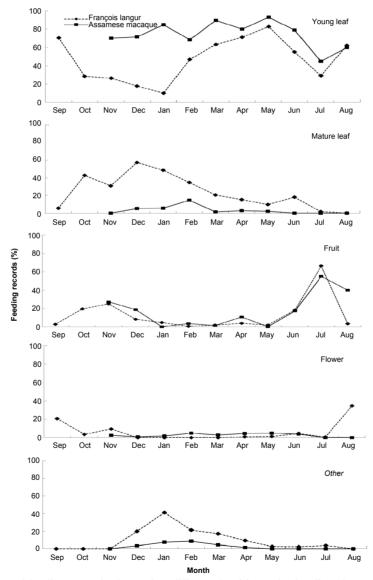


Figure 4 Monthly percentage of feeding records devoted to different food items in the diet of sympatric François' langurs and Assamese macaques at Nonggang

François' langur				Assamese macaque			
Species	Family	Part ^a	F% ^b	Species	Family	Part ^a	F% ^b
Ficus nervosa	Moraceae	YL,ML,F,FR	9.39	Indocalamus calcicolus	Bambusoideae	YL	62.02
Pithecellobium clypearia	Mimosaceae	YL,ML,S	7.82	Ficus nervosa	Moraceae	YL,ML,F,FR	4.01
Aristolochia longgangensis	Aristolochiaceae	YL,ML,ST	5.94	Guihaia argyrata	Palmae	F,P	3.64
Canthium dicoccum	Rubiaceae	YL,ML,F,FR	5.76	Sinosideroxylon pedunculatum	Sapotaceae	YL,FR	3.55
Embelia scandens	Myrsinaceae	YL,ML	5.57	Canthium dicoccum	Rubiaceae	YL,ML,F,FR	2.28
Ventilago calyculata	Rhamnaceae	YL,ML,F,FR	4.57	Burretiodendron hsienmu	Tiliaceae	YL	1.55
Ficus glaberrima	Moraceae	YL,ML,FR	4.26	Croton euryphyllus	Euphorbiaceae	YL	1.55
Pueraria thunbergiana	Papilionaceae	YL,ML	4.13	Ficus microcarpa	Moraceae	YL,FR	1.46
Wrightia pubescens	Apocynaceae	YL,ML,F,S	3.50	Ventilago calyculata	Rhamnaceae	YL	1.37
Clausena anisum	Rutaceae	FR	3.32	Berchemia floribunda	Rhamnaceae	YL,F,P	1.37
Zenia insignis	Caesalpiniaceae	YL	3.19	Lepionurus sylvestris	Sapotaceae	YL,ML	1.18
Pseudostreslus indica	Moraceae	YL,ML	2.88	Sapium rotundifolium	Euphorbiaceae	FR	1.18
Sabia swinhoei	Sabiaceae	YL,ML	2.57				
Randia spinosa	Rubiaceae	YL,ML	2.50				
Sinosideroxylon pedunculatum	Sapotaceae	YL,FR	2.32				
Urobotrya latisquama	Opiliaceae	YL,ML,F	2.07				
Cuscuta chinensis	Convolvulaceae	YL,ML	2.00				
Tirpitzia ovoidea	Linaceae	YL,ML,F	1.75				
Burretiodendron hsienmu	Tiliaceae	YL	1.69				
Ficus gibbosa	Moraceae	YL,ML,FR	1.63				
Boniodendron minor	Sapindaceae	YL,ML	1.50				
Teonongia tonkinensis	Moraceae	YL,ML	1.25				
Cudrania cochinchinensis	Moraceae	YL,ML	1.01				

Table 1 Plant species used as major foods by sympatric François' langurs and Assamese macaques at Nonggang

^aParts eaten: YL, young leaf; ML, mature leaf; FR, fruit; S, seed; F, flower; P, petiole; ST, stem. ^bF%: Percentage of total feeding records.

As colobines, langurs possess digestive systems distinct from the cercopithecine macaques. Langurs have an enlarged and sacculated forestomach, which serves as the primary fermentation chamber (forestomach fermentation) (Chivers, 1994). In contrast, macaques have an enlarged caecum or colon as the primary fermentation chamber (caecocolic fermentation) (Chivers, 1994; Hladik, 1978). The former is most efficient for mammals that rely on foods high in structural carbohydrates, whereas the latter is most efficient for mammals that primarily feed on readily digestible foods (Alexander, 1993; Lambert, 1998). Thus, François' langurs can consume mature leaves in large quantities as fallback foods in response to preferred food scarcity, whereas Assamese macaques depend more on young leaves.

In addition to digestive physiology, dietary variation may be related to differences in positional behavior reflected in anatomy (Chalise, 2003; Fleagle, 2013; McGraw, 1998). It is likely that different postural abilities enable species to exploit different food resources. Although sitting is the most common feeding posture for both primate species, Assamese macaques adopted the stank/forelimb-suspended posture more frequently than François' langurs during feeding (unpublished data for François' langurs, Huang et al., 2015). The stank/forelimb-suspended posture was used most frequently when Assamese macaques fed on young leaves of *Indocalamus calcicolus*. Macaques always stand bipedally on the ground and grasp the stem with one forelimb while they pluck young leaves with the other.

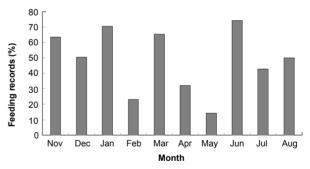


Figure 5 Monthly percentage of feeding records devoted to young leaves of *Indocalamus calcicolus* by Assamese macaques at Nonggang

In summary, sympatric François' langurs and Assamese macaques at Nonggang adopted different foraging strategies in response to changes in the temporal and spatial distribution of preferred foods, which appears to reduce competition for food resources and allows for sympatry.

COMPETING INTERESTS

The authors declare that they have no competing interests.

AUTHORS' CONTRIBUTIONS

Q.H.Z. and C.M.H. designed the study. Q.H.Z. and H.W. conducted data collection. Q.H.Z. wrote the manuscript, and C.M.H. revised the manuscript. All authors read and approved the final manuscript.

ACKNOWLEDGEMENTS

We are very grateful to Guangxi Forestry Bureau and Nonggang National Nature Reserve for permitting us to conduct our research at the study site.

REFERENCES

Ahsan MF. 1994. Feeding ecology of the primates of Bangladesh. *In*: Thierry B, Anderson JR, Roeder JJ, Herrenschmidt N. Current Primatology. Vol. 1: Ecology and Evolution. Strasbourg: University of Louis Pasteur, 79–86.

Alexander RM. 1993. The relative merits of foregut and hindgut fermentation. *Journal of Zoology*, **231**(3): 391–401.

Chalise MK. 2003. Assamese macaques (*Macaca assamensis*) in Nepal. *Primate Conservation*, **19**: 99–107.

Chivers DJ. 1994. Functional anatomy of the gastrointestinal tract. *In*: Davies AG, Oates JF. Colobine Monkeys: Their Ecology, Behaviour and Evolution. Cambridge: Cambridge University Press, 205–228.

Dammhahn M, Kappeler PM. 2008. Comparative feeding ecology of sympatric *Microcebus berthae* and *M. murinus*. *International Journal of Primatology*, **29**(6): 1567–1589.

Fleagle JG. 2013. Primate Adaptation and Evolution. 3rd ed. San Diego: Academic Press.

Fleagle JG, Janson CH, Reed KE. 1999. Primate Communities. Cambridge: Cambridge University Press.

Guangxi Forest Department. 1993. Nature Reserve in Guangxi. Beijing: China Forestry Publishing House. (in Chinese)

Hadi S, Ziegler T, Waltert M, Syamsuri F, Mühlenberg M, Hodges JK. 2012. Habitat use and trophic niche overlap of two sympatric colobines, *Presbytis potenziani* and *Simias concolor*, on Siberut Island, Indonesia. *International Journal of Primatology*, **33**(1): 218–232.

Hladik CM. 1978. Adaptive strategies of primates in relation to leaf eating. *In*: Montgomery GG. The Ecology of Arboreal Folivores. Washington: Smithsonian Institution Press, 373–395.

Hu G. 2011. Dietary breadth and resource use of François' langur in a seasonal and disturbed habitat. *American Journal of Primatology*, **73**(11): 1176–1187.

Huang ZH, Huang CM, Zhou QH, Wei H, Meng YJ. 2010. Diet and the seasonal changes of the François' langur (*Trachypithecus francoisi*). *Acta Ecologica Sinica*, **30**(20): 5501–5508. (in Chinese)

Huang ZH, Huang CM, Zhou QH, Wei H, Tang HX, Krzton A, Ma GZ, Zhou QH. 2015. Factors influencing positional behavior and habitat use of sympatric macaques in the limestone habitat of Nonggang, China. *International Journal of Primatology*, **36**(1): 95–112.

Lambert JE. 1998. Primate digestion: interactions among anatomy, physiology, and feeding ecology. *Evolutional Anthropology*, **7**(1): 8–20.

Liang ZF, Liang JY, Liu LF, Mo XL. 1988. A report on vegetation in Nonggang Nature Reserve. *Guihaia*, (S1): 83–184. (in Chinese)

Marshall AJ, Wrangham RW. 2007. Evolutionary consequences of fallback foods. *International Journal of Primatology*, **28**(6): 1219–1235.

McGraw WC. 1998. Posture and support use of old world monkeys (Cercopithecidae): the influence of foraging strategies, activity patterns, and the spatial distribution of preferred food items. *American Journal of Primatology*, **46**(3): 229–250.

Nadjafzadeh MN, Heymann EW. 2008. Prey foraging of red titi monkeys, *Callicebus cupreus*, in comparison to sympatric tamarins, *Saguinus mystax* and *Saguinus fuscicollis. American Journal of Physical Anthropology*, **135**(1): 56–63.

Oates JF. 1994. The nature history of African colobines. *In*: Davies AG, Oates JF. Colobine Monkeys: Their Ecology, Behaviour and Evolution. Cambridge: Cambridge University Press, 75–128.

Porter LM. 2001. Dietary differences among sympatric Callitrichinae in northern Bolivia: *Callimico goeldii, Saguinus fuscicollis* and *S. labiatus. International Journal of Primatology*, **22**(6): 961–992.

Powzyk JA, Mowry CB. 2003. Dietary and feeding differences between sympatric *Propithecus diadema diadema* and *Indri indri. International Journal of Primatology*, **24**(6): 1143–1162.

Richard AF. 1985. Primate in Nature. New York: W. H. Freeman.

Shu ZM, Zhao TL, Huang QC. 1988. Vegetation survey in Nonggang nature reserve. *Guihaia*, **8**(S1): 185–214. (in Chinese)

Singh M, Roy K, Singh M. 2011. Resource partitioning in sympatric langurs and macaques in tropical rainforests of the central western Ghats, South India. *American Journal of Primatology*, **73**(4): 335–346.

Standford CB. 2006. The behavioral ecology of sympatric African apes: implications for understanding fossil hominoid ecology. *Primates*, **47**(1): 91–101.

Thorén S, Quietzsch F, Schwochow D, Sehen L, Meusel C, Meares K, Radespiel U. 2011. Seasonal changes in feeding ecology and activity patterns of two sympatric mouse lemur species, the gray mouse lemur (*Microcebus murinus*) and the golden-brown mouse lemur (*M. ravelobensis*), in northwestern Madagascar. *International Journal of Primatology*, **32**(3): 566–586.

Tomblin DC, Cradford JA. 1994. Ecological niche differences between *Alouatta palliate* and *Cebus capucinus* comparing feeding modes, branch use, and diet. *Primates*, **35**(3): 265–274.

Tutin CEG, Fernandez M. 1993. Composition of the diet of chimpanzees and comparisons with that of sympatric lowland gorillas in the Lopé reserve, Gabon. *American Journal of Primatology*, **30**(3): 195–211.

Yeager CP, Kool K. 2000. The behavioral ecology of Asian colobines. *In:* Whitehead PF, Jolly CJ. Old World Monkeys. Cambridge: Cambridge University Press, 497–521.

Zhang RZ, Chen LW, Qu WY, Coggins C. 2002. The Primates of China: Biogeography and Conservation Status: Past, Present and Future. Beijing: China Forestry Publishing House. (in Chinese)

Zhou QH, Wei H, Huang ZH, Li YB, Lu MX, Huang CM. 2007. Activity patterns and time budgets of the Assamese macaque *Macaca assamensis* in the Longgang Nature Reserve, China. *Acta Zoologica Sinica*, **53**(5): 791–799. (in Chinese)

Zhou QH, Wei FW, Li M, Huang CM, Luo B. 2006. Diet and food choice of *Trachypithecus francoisi* in the Nonggang Nature Reserve, China. *International Journal of Primatology*, **27**(5): 1441–1460.