Journal of Coastal Life Medicine

journal homepage: www.jclmm.com

Original article https://doi.org/10.12980/jclm.5.2017J6-192

©2017 by the Journal of Coastal Life Medicine. All rights reserved.

Converting of hard water to soft water using fungal bioremediation technology

Gousia Shaik, Naveena Lavanya Latha Jeevigunta*

Department of Biotechnology, Krishna University, Machilipatnam, Andhra Pradesh, India

ARTICLE INFO

ABSTRACT

Article history: Received 18 Sep 2016 Received in revised form 2 Nov 2016 Accepted 25 Nov 2016 Available online 15 Feb 2017

Keywords: Hard water Soft water Biological agents Calcium **Objective:** To investigate the efficiency of biological agents used for the removal of calcium chloride in water under different parameters.

Methods: The biosorbents prepared from the three fungi used in the present study were tested for their removal capacity of calcium from various concentrations of metal solutions at different pH values and different temperatures.

Results: The present study indicates that out of the three organisms tested *Rhizopus stolonifer* has showed the efficiency of removing calcium from hard water and rendering them to moderate soft water quality at pH of 6 and temperature of 25 °C recorded at the higher concentration of 5000 μ g/mL of ground water and pure solutions.

Conclusions: It can be concluded that the fungal biomass can show significant removal of metal ions than the conventional absorbents.

1. Introduction

Water is a useful resource that is used in many applications like domestic, industrial, agricultural purposes and it also plays an important role in body metabolism and proper functioning of cells. Although, water is abundant in nature occupying about 71% of the earth surface, only 1% is accessible for human consumption[1]. The water content ranges from 60% to 95% for living organisms, and about 60% for humans[2]. To sustain health, humans should drink 1.5–2.5 L of water/person/day[3]. The major source of water for domestic consumption is ground water. Ground water is one of the best sources for public water supplies in many parts of the world[4]. Approximately 30% of all freshwater on earth is stored as ground water[5]. Unless contaminated by man, ground water is generally clean and safe to drink, free of organisms responsible for the spread of waterborne diseases and there is no need for long and expensive pipelines[6]. But often, ground water has excess Ca²⁺ and Mg²⁺, which make the water hard[7]. The criteria for water quality is based on the content of the above elements, based on which the Indian Council of Medical Research has given the guidelines: soft water or drinking water contains 75 mg/L of Ca²⁺ and 30 mg/L of Mg²⁺, while hard water contains more than 200 mg/ L of Ca²⁺ and more than 100 mg/L of Mg²⁺[8]. Calcium and magnesium ions typically are present in combination with sulfate, chloride, carbonate, and bicarbonate. These minerals generally are measured in either parts per million or as mg/L. There are some physical and chemical methods which are not that much useful for the conversion of hard water to soft water. The main aim of water treatment technologies is to remove unwanted contaminants from the water and make it useful for drinking and many other applications. Many processes are available for this, and the advantages and disadvantages of these processes have been discussed in reports[1]. So, there is an urgent need to find out an alternative method for removal of metals[9]. One of the alternative method is bioremediation technology. It is defined as a spontaneous process in which biological catalysis acts on

^{*}Corresponding author: Dr. Naveena Lavanya Latha Jeevigunta, Department of Biotechnology, Krishna University, Machilipatnam, 521001, Andhra Pradesh, India. Tels: 9247596365 (G Shaik); 9290907081 (NLL Jeevigunta)

E-mails: gousiask22@gmail.com (G Shaik); jnlavanyalatha@yahoo.co.in (NLL Jeevigunta)

The journal implements double-blind peer review practiced by specially invited international editorial board members.

contaminants and thereby eliminates environmental contamination from the hard water and then the water is portable for domestic use.

The biological agents like fungi have been proved as efficient and economical for the removal of metals from dilute aqueous solutions by biosorption method because the fungal biomass offers the advantage of having a high percentage of cell wall materials, which shows excellent metal binding properties. The biosorption method results not only in metal removal but also provides an ecofriendly environment^[10].

2. Materials and methods

2.1. Study area and water samples collection

The study area was Krishna district mainly from Vijayawada urban, Krishna lanka, Machilipatnam, Pamarru, Kankipadu, Gudivada, Avanigadda.

The water samples collected from various bore wells covering the study area. Volumetric and instrumental techniques were adopted for systematic analysis of the water samples using standard procedures. The analysis was carried out immediately for the calcium chloride removal from ground water and pure solutions of higher concentrations and lower concentrations by using three different fungal strains under different parameters.

2.2. Media preparation and maintanance of cultures

Media composition, growth conditions and metal ion estimation procedures for *Aspergillus niger* (*A. niger*, *Neurospora crassa* (*N. crassa*), *Rhizopus stolonifer* (*R. stolonifer*) were described in earlier studies[11-13]. In brief, the test organisms were cultured in basal medium containing glucose (20 g), KH₂PO₄ (3 g), NH(NO₃)₂ (2 g), (NH₄)₂C₄H₄O (1 g), MgSO₄•7H₂O (0.5 g), NaCl (0.1 g), CaCl₂ (0.1g), trace elements [Zn (200 pg), Mn (200 pg), Cu (80 pg), Fe (20 pg), Mo (20 pg)], biotin (5 pg) in 1 L deionized distilled water.

2.2.1. Preparation of fungal biomass as biosorbent material

A. niger, N. crassa, R. stolonifer were grown in 250 mL basal medium in 1 L Erlenmeyer flasks and incubated at (28 ± 1) °C under shaking conditions in a rotary shaker at 100 r/min for 3 days. The biomass collected by the above procedure was filtered from the medium using cheese cloth. The harvested biomass was washed thrice with glass-distilled water. Growth of fungal biomass was quantitated by measuring fresh weight of the biomass. The biomass may be stored as suspension in double distilled water containing sodium azide (0.05%).

2.2.2. Preparation of biosorb

The biomass thus obtained was subjected to 5% KOH which degrades the organic material. The inactivated biomass was washed extensively with tap water and again with distilled water to obtain neutrality. The non-living biomass thus obtained without organic matter is referred as biosorb.

2.2.3. Loading capacity of fungi

In order to determine the loading capacity, biomass (1 g) was treated with 12 mol/L HCl for 5 min in order to leach out the surface bound metal ions. Then this acidified biomass was washed thoroughly with distilled water to obtain the neutrality.

2.3. Biosorption experimental method

The present study included three experiements and in each experiment, 50 mL of Erlenmeyer flasks were taken. In each flask, 1 g of fungal biosorbents of the three test organisms A. niger, N. crassa and R. stolonifer were suspended in tap water, drinking water and in 1000, 3000 and 5000 µg/mL of calcium chloride containing pure solutions at 28 °C for 2 h on a rotary shaker at 100 r/min. The biosorption experiment parameters were maintained throughout the experiments. After incubation, the fungal biomasses were harvested and the residual calcium ions were measured using an atomic absorption spectrometer. For each experiment, a blank containing the metal ions solution without biosorbent and a control with distilled water (no metal ion added) and 0.04 g of biosorbent was prepared as well. The values presented in this study were means of three replicates and expressed as standard deviation. The effects of different physical parameters on calcium removal, such as pH, temperature and metal ion concentration were studied. The metal concentrations used were 1 000, 3 000, 5 000 µg/mL, pH values were 4, 5, 6 and 7 and temperatures were 10 °C, 25 °C, 35 °C and 45 °C, respectively.

3. Results

Removal of calcium from ground water and pure solutions of higher and lower concentrations were studied by using the three physical parameters: metal ion concentration, pH and temperature.

The amount of biomass obtained was *A. niger* (110 g), *N. crassa* (60 g) and *R. stolonifer* (90 g), respectively.

3.1. Effect of metal concentration

The metal concentration is an important parameter in biosorption process, which influences the adsorption of metal to the biomass surface. The results presented in this study indicated that calcium biosorption was increased with increasing the calcium concentration at 5000 μ g/mL at 120 min time intervals (Figures 1–3). This is because of the higher concentration of metal ions the amount of adsorbed ions is greater than the amount at a lower concentration since there are more binding sites for interaction.

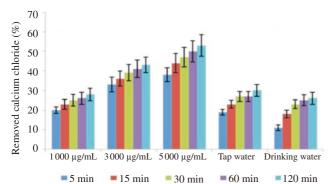


Figure 1. Removal of calcium chloride from ground water and pure solutions of higher concentrations by *A. niger*.

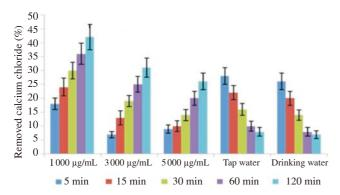


Figure 2. Removal of calcium chloride from ground water and pure solutions of higher concentrations by *N. crassa*.

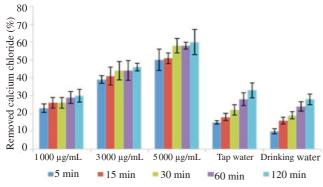


Figure 3. Removal of calcium chloride from ground water and pure solutions of higher concentrations by *R. stolonifer*.

Figure 1 shows that *A. niger* has removed 26% of calcium chloride from drinking water, 30% from tap water, 53% from 5000 μ g/mL, 43% from 3000 μ g/mL, and 28% from 1000 μ g/mL solutions; Figure 2 reveals that *N. crassa* has removed 7% of calcium chloride from drinking water, 8% from tap water, 26% from 5000 μ g/mL, 31% from 3000 μ g/mL, and 42% from 1000 μ g/mL solutions; while Figure 3 shows that *R. stolonifer* has removed 28% of calcium chloride from drinking water, 33% from

tap water, 60% from 5000 μ g/mL, 46% from 3000 μ g/mL, and 30% from 1000 μ g/mL solutions.

3.2. Effect of pH

pH is the factor affecting the biosorption behavior of metal ions from aqueous solutions. Calcium chloride removal increases as pH increases in the metal solution up to the maximum pH of 6 and decreases thereafter (Figures 4–6). High efficient percentage of calcium chloride was removed by *R. stolonifer* than *A. niger* and *N. crassa* at the maximum pH of 6. Protons compete effectively with the metal in binding to the functional groups.

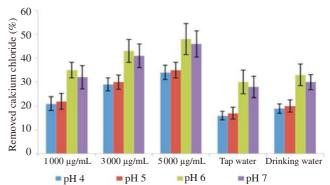


Figure 4. Removal of calcium chloride from ground water and pure solutions of higher concentrations at different pH conditions by *A. niger*.

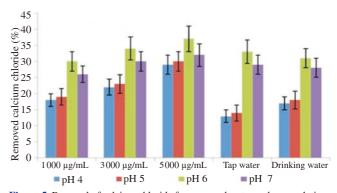
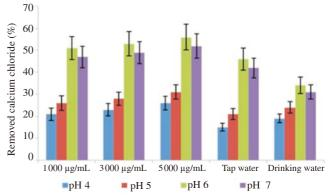


Figure 5. Removal of calcium chloride from ground water and pure solutions of higher concentrations at different pH conditions by *N. crassa*.



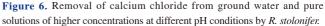
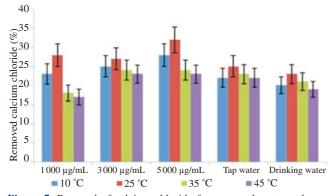


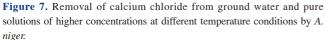
Figure 4 shows that A. niger has removed 33% of calcium

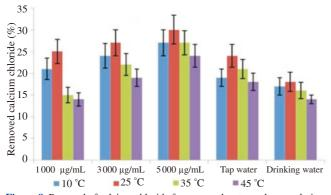
chloride from drinking water, 30% from tap water, 48% from 5 000 µg/mL, 43% from 3 000 µg/mL, 35% from 1 000 µg/mL solutions at the maximum pH of 6; Figure 5 shows that *N. crassa* has removed 31% of calcium chloride from drinking water, 33% from tap water, 37% from 5 000 µg/mL, 34% from 3 000 µg/mL, 30% from 1 000 µg/mL solutions at the maximum pH of 6; while Figure 6 reveals that *R. stolonifer* has removed 34% of calcium chloride from drinking water, 56% from 5 000 µg/mL, 53% from 3 000 µg/mL, 51% from 1 000 µg/mL solutions at the maximum pH of 6.

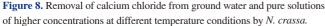
3.3. Effect of temperature

Temperatures have a substantial influence on biosorption. Temperature influence has more effect in a situation where by metal uptake increases within a temperature range of about 20–30 $^{\circ}$ C, but decreases with an increase of temperature above a critical value. An increase of temperature might increase the metal ions kinetic energy which makes it easier for the metal ions to be attached to the biosorbent surface. The result summarized in Figures 7–9 indicated that 25 $^{\circ}$ C was the optimum temperature at which the higher percentage of calcium chloride was removed by *R. stolonifer*. And also these results indicated that low temperature favoured the removal of calcium chloride by the fungal biomass.









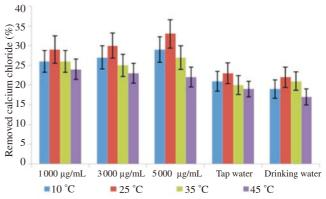


Figure 9. Removal of calcium chloride from ground water and pure solutions of higher concentrations at different temperature conditions by *R. stolonifer.*

It was showed in Figure 7 that *A. niger* has removed 23% of calcium chloride from drinking water, 25% from tap wfater, 32% from 5000 μ g/mL, 27% from 3000 μ g/mL, 28% from 1000 μ g/mL solutions at the maximum temperature of 25 °C; Figure 8 shows that *N. crassa* has removed 18% of calcium chloride from drinking water, 24% from tap water, 30% from 5000 μ g/mL, 27% from 3000 μ g/mL, 25% from 1000 μ g/mL solutions at the maximum temperature of 25 °C; while Figure 9 demonstrates that *R. stolonifer* has removed 22% of calcium chloride from drinking water, 23% from tap water, 33% from 5000 μ g/mL, 30% from 3000 μ g/mL, 29% from 1000 μ g/mL solutions at the temperature of 25 °C.

4. Discussion

Inactivated microbial biomass presents a very useful source for the biosorption of toxic metals. Sufficient quantities of biomass can be obtained as waste product of fermentation industries employing bacteria, yeast and fungi. Due to low mechanical strength, low density and small particle size live biomass as such is not suitable for use in the detoxification of certain effluents. Susceptibility to biodegradation reduces the storage and shelf life of the biomass. Therefore, it is necessary to convert the biomass into a form that is suitable for various designs of bioremediation technology.

There is a dramatic increase in dependence on ground water, which is the prime source for drinking in many parts of the world. But often, ground water has an excess of Ca and Mg, which makes the water hard. Calcium and magnesium ions typically are present in combination with sulfate, chloride, carbonate, and bicarbonate. These minerals generally are measured in either parts per million or as mg/L. The criterion for water quality is based on the content of the above elements, based on which the Indian Council of Medical Research has given the following guidelines. Soft water or drinking water contains 75 mg/L of calcium and 30 mg/L of magnesium. Hard water contributes to inefficient and costly operation of waterusing appliances. Heated hard water forms limescale deposits

that contribute to inefficient operation or failure of water-using appliances. Many physical and chemical methods are employed to remove hardness of the water. Mechanical water softening and ion exchange softeners are generally supersaturated with sodium. According to the Water Quality Association, sodium gets added to about 8 mg/L for each grain of hardness removed. However, no biological method of removing water hardness has been developed till date. The mechanism of binding of toxic metal ions by fungal biosorbents was earlier shown to be by ion exchange, in which the resident calcium is displaced by the toxic metal ions. There is a greater driving force at higher concentration between the solid and liquid interface thus enabling mass transfer[14]. With an increase in pH, the negative charged density on the cell surfaces increases due to deprotonation of the metal binding sites and thus increases biosorption[15]. At high temperature the decrease in the removal of calcium chloride is due to the decrease of either higher affinity of binding sites on relevant cell mass[16].

Regeneration procedures, which results in loss of calcium, were shown to decrease the metal binding capacity of the biosorbent. However, regeneration with calcium containing solutions resulted in regaining metal binding capacity[17,18]. The above consequences indicated that calcium could be rebound by the biosorbent. In the present study, fungal biosorbents were demonstrated to have good potential to remove calcium from hard water. Optimal conditions for removing calcium from hard water were established. Till date this is the first report on using fungal biosorbents for removal of calcium and further studies are needed to see if this approach has any commercial application.

In this study, the adsorption of metal ions of calcium chloride on fungal biomass was successfully achieved. Out of the three test organisms, *R. stolonifer* has showed the efficiency of removing calcium from hard water and rendering it to moderate soft water quality at pH of 6, temperature of 25 °C recorded at the higher concentration of 5000 μ g/mL of ground water and pure solutions. It can be concluded that the fungal biomass can show significant removal of metal ions than the conventional absorbents.

Conflict of interest statement

We declare that we have no conflict of interest.

Acknowledgments

The authors are thankful to Prof. S. Rama Krishna Rao for providing the opportunity and necessary resources to carry out this research work in the form of 'Research SEED money'.

References

 Hiji MF, Ntalikwa JW. Investigations of Dodoma municipal hard water: (part 1): review of hard water treatment processes and identification of contaminants. Int J Environ Monit Prot 2014; 1: 56-61.

- [2] Pimentel D, Berger B, Filiberto D, Newton M, Wolfe B, Karabinakis B, et al. Water resources, agricultural and the environmental issues. *BioScience* 2004; 54: 909-18.
- [3] Food and Nutrition Board. *Recommended dietary allowances*, 7th ed. Washington, DC: National Academy of Sciences; 1968.
- [4] Ananthakrishnan S, Loganathan K, Ahamed AJ. Study on ground water quality and its suitability or drinking purpose in Alathur Block – Perambalur District. Arch Appl Sci Res 2012; 4: 1332-8.
- [5] United States Geological Survey. The world's water. Reston: United States Geological Survey; 2016. [Online] Available from: http://water. usgs.gov/edu/ earthwherewater.html. [Accessed on 24th August, 2016]
- [6] UK Groundwater Forum. Groundwater flow and quality. Wallingford: UK Groundwater Forum. [Online] Available from: http://www. groundwateruk.org/downloads/groundwater_flow_and_quality.pdf [Accessed on 24th August, 2016]
- [7] Oram B. Hard water hardness calcium magnesium water corrosion mineral scale. Dallas: Water Research Center. [Online] Available from: http://www.water-research.net/index.php/water-treatment/tools/hardwater-hardness [Accessed on 28th August, 2016]
- [8] Indian Council of Medical Research. Nutrient requirements and recommended dietary allowances for Indians. Hyderabad: Indian Council of Medical Research; 2009. [Online] Available from: http:// icmr.nic.in/final/rda-2010.pdf [Accessed on 28th August, 2016]
- [9] CameronBA. Detergent considerations for consumers: laundering in hard water – how much extra detergent is required. *J Ext* 2011; 49: 1-11.
- [10] Das N, Vimala R, Karthika P. Biosorption of heavy metals an overview. *Indian J Biotechnol* 2008; 7: 159-69.
- [11] Kapoor A, Viraraghavan T, Cullimore DR. Removal of heavy metals using the fungus Aspergillus niger. Bioresour Technol 1999; 70: 95-104.
- [12] Shravan Kumar CH, Sivarama Sastry K, Maruthi Mohan P. Use of wild type and nickel resistant *Neurospora crassa* for the removal of Ni²⁺ from aqueous medium. *Biotechnol Lett* 1992; 14: 1099-102.
- [13] Niyogi S, Abraham TE, Ramakrishna SV. Removal of chromium (V1) ions from industrial effluents by immobilized biomass of *Rhizopus* arrhizus. J Sci Ind Res 1998; **57**: 809-16.
- [14] Kapoor A, Viraraghavan T. Fungal biosorption an alternative treatment option for heavy metal bearing wastewaters: a review. *Bioresour Technol* 1995; 53: 195-206.
- [15] Abdel-Ghani NT, El-Chaghaby GA. Biosorption for metal ions removal from aqueous solutions: a review of recent studies. *Int J Latest Res Sci Technol* 2014; 3: 24-42.
- [16] Abbas SH, Ismail IM, Mostafa TM, Sulaymon AH. Biosorption of heavy metals: a review. J Chem Sci Technol 2014; 3: 74-102.
- [17] Akthar NM, Mohan PM. Bioremediation of toxic metal ions from polluted lake waters and industrial effluents by fungal biosorbent. *Curr Sci* 1995; **69**: 1028-30.
- [18] Akthar MN, Sastry KS, Mohan PM. Mechanism of metal ion biosorption by fungal biomass. *Biometals* 1996; 9: 21-8.