RESEARCH ARTICLE

www.ijapc.com

e-ISSN 2350-0204

# Role of Praval Panchamrut in Amlapitta

J. Pawar<sup>1\*</sup>, Sandeep B. Kale<sup>2</sup>

# **Abstract**

This study aims to study the effect of *Pravalpanchamrut* (PP) in the management of *Amlapitta*. *It* is the disease which occurs due to vitiated *pitta dosha*. It is caused due to improper digestion of food which is the result of faulty food habit. When *pitta* is increased in the body by *amlaguna* it is called as *Amlapitta*. According to Ayurved PP is *sheetal*, *pittashamak* and it is indicated for *Amlapitta*, *chhardi*, *raktapitta*, *mootravikar*, *jwara* etc. *PP* contains calcium carbonate (CaCO<sub>3</sub>) which rapidly neutralizes oesophageal acid and may prevent reflux, suggesting another mechanism of action independent of acid neutralization. These useful properties of PP and need of time for the management of Amlapitta made this experiment successful.

Keywords Amlapitta, Pravalpanchamrut, Calcium carbonate



Received 05/3/15 Accepted 23/4/15 Published 27/5/15

<sup>&</sup>lt;sup>1, 2</sup>Department of Sharirkriya, Govt. Ayurved College, Nanded, Maharashtra, India

# INTRODUCTION

These days incidences of life-style-related diseases are alarmingly high. *Amlapitta* is one among them and it seems that the management of these diseases demands a holistic approach, where medicines, diet restriction and exercises are advised to yield the desired results. According to *doshabala* it is of three types as *Vatanubandhi*, *Pittanubandhi*, *kaphanubandhi*. As per *Gati it is of two type i.e Urdhvag* and *Adhog¹*. Due to modernization, life style and food habits are changing day by day such as taking junk food, and late night dinner has become common. Such habit causes indigestion and gastric problems.

In modern sciences so many drugs are described for this disease but side effects produced by them cannot be neglected. In Ayurveda so many drugs are described for this disease such as *Suvarnasutshekhar*, PP, *Avipattikarchurna*, *Bhunimbadikwath* etc. PP contains Mukta, Shankh, Shukti, Prawal and Kapardic, which are sheeta and pitta shamak dravyas<sup>2</sup>. All these dravyas are having madhur tikta rasa, madhur vipaka. Sheeta guna and madhur vipaka of these dravyas helps in reducing vidagdha pitta<sup>4</sup>. Chemically PP contains calcium carbonate

(CaCO<sub>3</sub>) which rapidly neutralizes oesophageal acid and may prevent reflux, suggesting another mechanism of action independent of acid neutralization. Calcium carbonate is a good antacid and it also provides calcium, which is desirable<sup>3</sup>.

### AIMS AND OBJECTIVES

To study the effect of *Praval panchamrut* in *Amlapitta*.

### MATERIALS AND METHOD

### 1. Volunteers

Thirty subjects were selected randomly from our O.P.D belonging to the age group between 21-40 years. Diagnosis of *Amlapitta* was done clinically by taking history and chief complaints.

### 2. Exclusive Criteria

Patient having complains of hematemesis, bleeding ulcers, pregnancy and any major systemic disorder.

# **3. Drug:** Praval panchamrut Table 1)

The drug was purchased from local market of Dhutpapeshwar Co.

Dose: 1 tab bd.

Duration: 30 days.

**Table1** Contents of *Praval panchamrut* 

No.	Sanskrit name	Latin name
1	Mouktikbhasma	Mytilius
		margaritiferus

2	Pravalbhasma	Corallium librum
3	Shauktikbhasma	Avicula
4	Kapardikbhasma	Calcium carbonate
5	Shankhabhasma	Tritonium
6	Arkaksheer	Calotropis procera

### **Indications**

Anah, Gulma, Udar, Pleeha, Kas, Shwas, Mandagni, Ajeerna, Udgar, Hrudroga, Gruahani, Atisar, Mutrarog<sup>6</sup>.

### **OBSERVATIONS**

With the help of CRF following observations were done.

Table 2 Sex wise observation of patients

Sex	No. of patients
Male	16
Female	14

**Table 3** Age wise observation of patients

Age	No. of patients
21-30	13
31-40	17

**Table 4** Agni wise observations of patients

Agni	No. of patients
Tikshna	8
Manda	9
Visham	13

**Table 5** Koshta wise observation of patients

Koshta	No. of patients
Mrudu	7
Madhyam	11
Krura	12

**Table 6** Prakruti wise observations of patients

Prakruti	No. of patients
Vatpradhan	11
Pittapradhan	13
Kaphapradhan	6

e 7 Symptom wise observation and result

	BT		AT		
<b>Symtpoms</b>	Yes	No	Yes	No	
Aruchi	22	8	7	23	
Amlodgar	26	4	6	24	

 Chhardi
 12
 18
 5
 25

 Hratshul
 21
 9
 6
 24

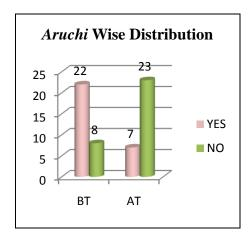
 Udarshul
 18
 13
 8
 22

### RESULTS

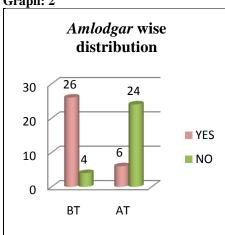
- 1. As per *Aruchi* wise observation of patients, before treatment it was presents in 22 (73.3%) patients. And after treatment it was present in 7 (23.3%) patients. (Graph no.1)
- 2. As per *Amlodgar* wise observation of patients, before treatment it was present in 26 (86.6%) patients. And after treatment it was present in 6 (20%) patients. (Graph no.2)
- 3. As per *Chhardi* wise observation of patients, before treatment it was present in 12 (40%) patients. And after treatment it was present in 5 (16.6%) patients.(Graph no.3)
- 4. As per *Hratshul* wise observation of patients, before treatment it was present in 21 (70%) patients. And after treatment it was present in 6 (20%) patients. (Graph no.4)
- 5. As per *Udarshul*wise observation of patients, before treatment it was present in 18 (60%) patients. And after treatment it was present in 8 (13.3%) patients.(Graph no.5)

# Graph: 1

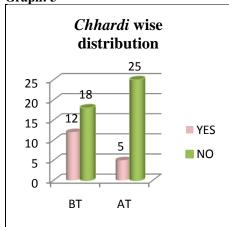
**Tabl** 



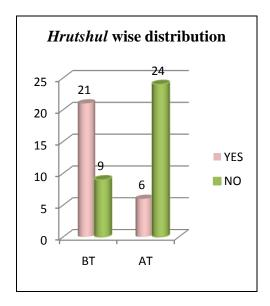




# Graph: 3



Graph: 4



# Graph: 5

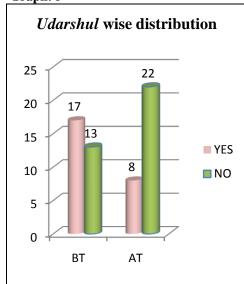


Table 8 Drug effect

Result	No of patients	Percentage	
Complete remission	14	46.6	
Improvement	10	33.3	
Partial Improvement	04	13.3	
Unchanged	02	06.6	

# **DISCUSSION**

Amlapitta is commonly occurring disease worldwide. Change in life style and food habits such as taking fast food, alcohol consumption and stress are causing many health problems. While treating Amlapitta the drug should be sheeta veeryatmak, madhur, tikta rasatmak and madhur vipaki. Praval panchamrut is an effective medicine in Amlapitta as it is shitaveeryatmak, madhur, tiktarasatmak, and madhurvipaki<sup>(4)</sup>. In amlpitta, due to increase in drava guna of pitta, there is anna vidah and indigestion, so symptom such as amlodgar, hrutshul, udarshul is increased. Due to sheet veerya, madhur vipak and ruksha guna of Pravalpanchamrut it is very effective in reducing these symptoms. As it contains calcium carbonate (CaCO<sub>3</sub>), it rapidly neutralizes oesophageal acid and may reflux. suggesting prevent another mechanism of action independent of acid neutralization.

In this study male patients were 53% (Table no.2); it may be due to faulty dietary habits, stress, and smoking and Alcohol consumption. *Praval panchamrut therapy* has provided statistically highly significant relief in symptoms of *Amlapitta*.

As per age wise distribution maximum numbers of patients i.e. 56.6% were from

the age group between 31- 40 years (Table no.3).

As per agni wise distribution maximum numbers of patients i.e. 43.3% were of visham agni (Table no.4).

As per koshta wise distribution maximum numbers of patients i.e. 40% were of the krura koshta. (Table no. 5).

As per prakruti wise distribution maximum numbers of patients i.e. 43.3% were of the pitta prakruti. (Table no. 6).

As per symptom wise distribution of patients before treatment, (Table no. 7).

Aruchi lakshana was present in 73.3%. After treatment it was reduced to upto 23.3%.

Amlodgar lakshana was present in 86.6%. After treatment it was reduced to upto 20%. Chhardi lakshana was present in 40%. After

Hratshul lakshana was present in 70%. After treatment it was reduced to upto 20%.

treatment it was reduced to upto 16.6%.

Udarshul lakshana was present in 60%. After treatment it was reduced to upto 26.6%.

# **CONCLUSION**

It can be concluded from the above study

that Praval panchamrut is an effective medicine in Amlapitta, as there is comlete remission<sup>8</sup> in 46.6%. It is effective in Amlapitta, when drava guna of pitta is increased. Pravalpanchamrut has significant results in symptoms of Amlapitta such as chhardi, Aruchi, amlodgar, hrutshul. udarshul. Praval panchamrut is cheaper easily available and can be prepared easily so it is very useful drug for the treatment of Pravalpanchamrut Amlapitta. can be prepared in tablet form while maintaining its therapeutic efficacy for easy Palatability and maintenance of the dosage.

# **REFERENCES**

- 1. Madhavakara Madhava nidana part II Madhukosha Sanskrit comm. by Shri Vijay Rakashit and Shri Kantha Dutta Vidhyotinihindi Comm. by Shri Sudarshan Shastri, *Amlapitta* Adhayaya 21<sup>st</sup> edi. published by Chaukamba Sanskrit sansthana, Varanasi 1993, Pg No. 170, 171 and 172.
- 2. Sadananda Sharma Rasatarangini 12<sup>th</sup> Taranga, 11th edi. published by Shri Jainendra press, New Delhi, 1994 Pg.No. 285, 286, 287and 288.
- 3. R.S. Satoskar Pharmocology and Pharmacotherapeutics, 14<sup>th</sup> edi. published by Bombay popular prakashana 1995.
- 4. Bhavprakash Nighantu savimarsh hindi comm. By K.C. Chunekar, haritkyadivarga, chaukhamba prakashan 2006. Pg 13, 14.
- 5. Dravyaguna Vijnana Prof. P.V. Sharma, chaukhamba prakashan 2005. Pg 331-335.
- 6. CharakaSamhita By Dr. Bramhanand Tripathi, chikitsasthana, Grahani Adhyaya, chaukhamba prakashana1988