

Contents lists available at ScienceDirect

IF: 0.926

Asian Pacific Journal of Tropical Medicine

journal homepage:www.elsevier.com/locate/apjtm



Document heading

doi: 10.1016/S1995-7645(14)60169-3

Fumigant and repellent properties of sesquiterpene-rich essential oil from Teucrium polium subsp. capitatum (L.)

Abbas Khani*, Monireh Heydarian

Department of Plant Protection, Faculty of Agriculture, University of Zabol, Zabol, Iran

ARTICLE INFO

ABSTRACT

Article history:
Received 10 July 2014
Received in revised form 15 August 2014
Accepted 15 October 2014
Available online 20 December 2014

Keywords:
Callosobruchus maculatus
Fumigant toxicit
Gaschromatography-mass
spectrometry
Repellency
Terpenoids
Tribolium castaneum

Objective: To test fumigant and repellent properties of sesquiterpene–rich essential oil from *Teucrium polium* subsp. *capitatum* (L.). **Methods:** The fumigant toxicity test was performed at (27 ± 1) °C, (65 ± 5) % relative humidity, and under darkness condition and 24 h exposure time. The chemical composition of the isolated oils was examined by gas chromatographymass spectrometry. **Results:** The major compounds were α –cadinol (46.2%), caryophyllene oxide (25.9%), α muurolol epi (8.1%), cadalene (3.7%) and longiverbenone (2.9%). In all cases, considerable differences in mortality of insect to essential oil vapor were observed in different concentrations and exposure times. *Callosobruchus maculatus* (*C. maculates*) (LC₅₀=148.9 μ L/ L air) was more susceptible to the tested plant product than *Teucrium castaneum* (*T. castaneum*) (LC₅₀=360.2 μ L/L air) based on LC₅₀ values. In the present investigation, the concentration of 3 μ L /mL acetone showed 60% and 52% repellency against *T. casteneum* and *C. maculatus* adults, respectively. **Conclusions:** The results suggests that sesquiterpene–rich essential oils from the tested plant could be used as a potential control agent for stored–product insects.

1. Introduction

The invasion of food products by insects contribute greatly to the loss of quality and quantity. The cowpea weevil, Callosobruchus maculatus (C. maculatus) F. (Coleoptera: Bruchidae), and the rust red flour beetle, Tribolium castaneum (T. castaneum) (Herbst) (Coleoptera: Tenebrionidae), are among the most widespread and destructive stored product pests throughout the world. They cause significant losses of stored products, particularly in tropical and warm temperate regions[1].

Chemicals and fumigants play a vital role in controlling this problem but they have been known to cause serious toxicological and environmental problems. Persistent

Tel & Fax: +98-542-2242501

E-mail: abbkhani@yahoo.com or abbkhani@uoz.ac.ir

development of resistance is a serious threat to the future use of these materials, and consequently, there is an urgent need to develop affordable, safe and sound pest control agents and techniques^[2]. Researchers are now focused on finding alternative insecticides which will be effective, environmentally friendly, biodegradable, safer and cheaper than existing ones. Plant oils, as an important natural resource of insecticides, are generally considered broadspectrum and safe for the environment because the array of compounds they contain quickly biodegrade in the soil^[2–4]. Their lipophilic nature facilitates their interference with basic metabolic, biochemical, physiological and behavioral functions of insects^[4].

The genus *Teucrium* belongs to the family Lamiaceae (Labiatae), and consists of about 300 species, most of which are found in the dry and stony places of the hills and deserts of Mediterranean countries, South Western Asia, Europe and North Africa^[5]. *Teucrium polium* (*T. polium*) subsp.

^{*}Corresponding authors: Abbas Khani, Department of Plant Protection, Faculty of Agriculture, University of Zabol, Zabol, Iran.

capitatum L. is a perennial, pubescent, aromatic plant, 20–50 cm high, white or grey hairs on stems, with greengrayish leaves and white flowers. *T. polium* (locally called kalpooreh) is one of the wild–growing flowering species and is abundantly found in Iran. Various biological activities have been reported for *T. polium*, such as antiphytoviral^[6], antibacterial^[7], antifungal^[8], repellent^[9,10] and insecticidal properties^[11,12].

Phytochemical investigations have shown that *Teucrium* genus contains various compounds such as terpenoids, flavonoids and iridoids^[13]. The results of Bezic *et al*^[6] showing that the major compounds in *T. polium* essential oil were the sesquiterpene hydrocarbons β –caryophyllene and germacrene D. However, there have been some variations in the constituents of this oil from different countries, and a chemo–geographical variation has been observed in essential oil composition of this species^[14].

In the present study, the chemical components of essential oils from *T. polium* subsp. *capitatum* (Lamiaceae) aerial parts was determined, and the repellent and insecticidal activity of it was tested against the adult stages of the stored–products pests, *T. castaneum* Herbst (Coleoptera: Tenebrionidae) and *C. maculatus* F. (Coleoptera: Bruchidae).

2. Materials and methods

2.1. Insect material

C. maculatus and T. castaneum were reared in plastic containers (20 cm length, 14 cm width, and 8 cm height, covered by a fine mesh cloth for ventilation) containing bean grain and wheat flour mixed with yeast (10:1, w/w), respectively. The culture was maintained in the dark, in a growth chamber set at (27 ± 1) °C and (65 ± 5) % relative humidity. All experiments were carried out under the same environmental conditions.

2.2. Plants and essential oils

Aerial parts (leaves and flowers) of T. polium were collected in Kashmar (35° 14′ N, 58° 28′ E; 1 100 m a.s.l.) located in Khorasan Razavi province, Iran, from May to July 2010. Essential oil extraction was done following the method described by khani $et\ al[^{15}]$. The extracted oil was dehydrated with anhydrous sodium sulphate (10 min) and immediately stored in airtight glassware in refrigerator at 4 °C).

2.3. Gas chromatography (GC)-mass spectrometry

The essential oils was analyzed on a gas chromatograph

mass spectrometer (GC-mass) (Shimadzu-17A-QP5050, Japan) following the method described by khani et~al[15]. The GC column was DB-5 (30 m \times 0.25 mm id., 0.25 μ m film thickness). The column oven temperature was set at 60 °C for 3 min, and then increased to 260 °C at a rate of 5 °C/min. Injector and detector temperatures were 230 °C and 245 °C, respectively. The GC mass analysis was carried out with the same characteristics as used in GC. The ionization energy was 70 ev with a scan time of 1s and mass range of 40–500 amu.

2.4. Fumigant toxicity

Fumigant toxicity of the oil on adults of each species (1–7 days old of undefined sex) determined following the method described by khani et~al^[15]. Lethal effect assessed in glass vials (60 mL) at concentrations of 166.66, 250, 333.33, 416.67 and 450 μ L/L air for T. castaneum and concentrations of 5, 50, 83.33, 166.66, 250 and 416.67 μ L/L air for C. maculatus. Each concentration was replicated four or eight times with ten individuals per each replicate. Mortality was determined 24 h after exposure. When no signs of leg or antennal movement were observed, insects were considered dead. The treatment bottles were monitored for 48 h after recording the data, and no affected insect recovered.

To evaluation 50% lethal doses (LC_{50}) after an exposure time of 24 h, the concentrations of the essential oils causing 10% to 90% mortality were used. Data obtained from each dose response bioassay were subjected to probit analysis. LC_{50} values were determined by log–probit regression using SPSS 16.0 for Windows[16].

2.5. Repellency bioassay

Repellency was assessed as described by Fields *et al*[17]. The repellency tests were consisted of two clear plastic chambers (65 mL volume) joined to either side of a central main chamber with the same size by a small tubing (2 cm long and 3 mm in diameter). Concentrations of the test solutions were 0.2, 0.5, 1 and 3 μ L of essential oil in 1 mL acetone. One milliliter of each solution was applied on 40 seeds of wheat for T. castaneum and 20 seeds of bean for C. maculatus. In the control, the food was treated with 1 mL acetone only. The treated and control seeds were kept for 20 min to evaporate the solvent completely, and placed in the center of treated and control chambers respectively. Three replications were used for each concentration. Fifty nonsexed adults of each species (1-7 days old) were introduced into the center of each main chamber. Central chamber was covered by plastic screen but the treated and control chambers were covered by lids and the whole set

up was left in darkness. After 24 h, the number of beetles at each chamber was counted and the percentage repellency (R) values were computed using the formula of Liu *et al*[18]:

$$R(\%) = \frac{(C.E)}{T} \times 100$$

where C is the number of insects in control, E is the number of insects in oil treated chamber and T is the number of total released insects.

2.6. Statistical analysis

Statistical analysis of the mortality and repellency data was performed by one–way analysis of variance (ANOVA) with a *post–hoc* Tukey test using SPSS version 16.00. Normality of data was tested using, Kolmogorov–Smirnov test, a non–parametric test. The results were expressed as mean \pm SE, and considered significantly different at P< 0.05.

3. Results

3.1. Chemical composition of essential oils

The chemical composition of the essential oils of T. polium subsp. capitatum aerial parts (leaves and flowering heads) is presented in Table 1. The major compounds were α –cadinol (46.2%), caryophyllene oxide (25.9%), α muurolol epi (8.1%), cadalene (3.7%), longiverbenone (2.9%), carotol (2.7%) and diethyl phthalate (2.5%) in the essential oils of T. polium subsp. capitatum aerial parts.

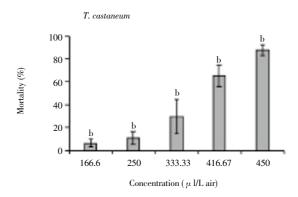
Table 1Chemical composition of essential oils of *T. polium* aerial parts (leaves and flowering heads).

Compounds ^{a,b}	Concentration (%)	Kovats index
Sabinene	0.11	973
Sesquisabinene	0.70	1 541
hydrate		
Diethyl phthalate	2.50	1 565
Caryophyllene oxide	25.9	1 580
Globulol	1.10	1 582
Epiglobulol	1.40	1 585
Viridiflorol	1.40	1 591
Carotol	2.70	1 598
δ −Cadinol	2.00	1 635
epi- α Muurolol	8.10	1 643
α –Cadinol	46.20	1 652
Cadalene	3.70	1 672
Longiverbenone	2.90	1 693
Other compounds	1.30	_

^a Compounds are listed in the order of their elution.

3.2. Fumigant toxicity

The mortality increased significantly with rising concentrations (Figure 1) ($F_{4,27}$ =24.16; P=0 for T. castaneum and $F_{5,35}$ =30.13; P=0 for C. maculatus). Results indicated that the oil of tested plant was significantly more toxic against C. maculatus than T. castaneum, as inferred by the confidence intervals of LC₅₀ (Table 2). Based on LC₅₀ (Table 2) and fumigant toxicity experiments (Figure 1), the oil of M. communis displayed strong insecticidal activity against C. maculatus (LC₅₀=148.9 μ L/L air), but revealed fewer activity against T. castaneum (LC₅₀=360.2 μ L/L air) (Figure 2, Table 2).



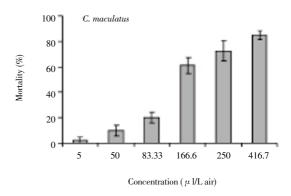


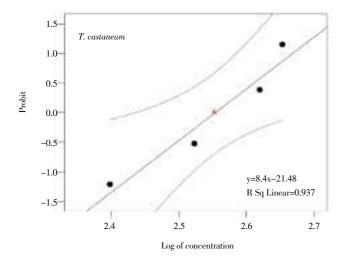
Figure 1. Lethal effect of essential oil from *T. polium* aerial parts on *T. castaneum* and *C. maculatus* after 24 h.

Table 2Efficiency of essential oil extracted from *T. polium* against *T. castaneum* and *C. maculatus* adults.

Insects	95% CL	$\chi^2(df)$	Probability	LC ₅₀	$Slope \pm SE$
T. castaneum	(291.3-497.0)	3.96 (2)	0.14	360.25	8.40 ± 1.03
C. maculatus	(127.2-170.9)	2.49 (3)	0.48	148.96	2.60 ± 0.29

Ten individuals per replicate, 4 or 8 replicates per concentration, 4 and 5 concentrations per assay for T. castaneum and C. maculatus, respectively; LC: lethal concentration (μ L/L air), CL: confidence limits.

^b Identification based on authentic standards, Wiley libraries spectra, and literature.



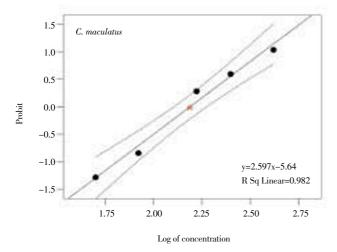


Figure 2. Mortality probit line and 95% confidence limits for T. castaneum and C. maculatus after 24 h exposure to essential oil extracted from T. polium aerial parts. LC_{50} point is shown by the star sign.

3.3. Repellent activity

T. polium essential oil moderately repelled T. castaneum and C. maculatus in the tested concentrations and the repellency for these two insects was not statistically different in all concentrations (t=-0.8, df=22, P=0.43) (Table 3). The test showed that the repellency was concentration—dependent and the repellency increased significantly with increasing concentration of essential oil in all cases. In the present investigation, the concentration of 3 μ L/mL acetone showed 60% repellency against T. casteneum beetle while it was 24.7% repellency at lower concentration 0.2 μ L/mL acetone ($F_{3,11}$ =5.2.38; P=0). Also the repellency for C. maculatus was obvious when compared to the lowest concentration and the highest one (20% and 52% respectively) ($F_{3,11}$ =5.03; P=0.3).

Table 3
Percent repellency (mean \pm SE) of the essential oil from *T. polium* on *T. castaneum* and *C. maculatus* adults.

Insect species	Concentration of essential oil (μ L/mL acetone)					
	0.2 0.5		1	3		
T. castaneum	24.7±2.4°	$34.7 \pm 2.4^{\mathrm{b}}$	$40.0\pm0.0^{\mathrm{b}}$	60.0 ± 2.3^{a}		
C. maculatus	$20.0{\pm}4.2^{\mathrm{b}}$	$32.7{\pm}5.8^{ab}$	36.0 ± 6.1^{ab}	52.0 ± 7.0^{a}		

Means followed by the different letter within a row are significantly different using Tukey's test at P < 0.05.

4. Discussion

Essential oils of T. polium ssp. capitatum have been the subject of many studies. According to the plant origin studied, the amounts of main constituents differed notably[19]. Important differences were found with regard to the major constituents of the essential oils of five populations of T. capitatum grown in Portugal. τ -cadinol (24.1%) and α –cadinol (9.8%) were the major compounds in the oil from one population, whereas δ -cadinene (9.8%) and E-caryophyllene (4.6%) or α -muurolol (6.0%) was the major constituents in the other population[20]. Conversely α -pinene (7.7%), sabinene (11.2%) and β -pinene (10.3%) were the main compounds in the other sample^[20]. α -pinene (28.8%), β -pinene (7.2%) and p-cymene (7.0%) were the main components of the essential oil of T. polium ssp. capitatum from Corsica, France^[21]. Menichini et al^[22] reported carvacrol (10.1%), (E)– β –caryophyllene (9.8%), α -cadinol (4.5%) and verbenone (3.7%) were the most abundant components in T. polium ssp. capitatum from Greece. In the oil of T. polium ssp. capitatum from Crete, Italy, the most abundant compounds were (E)-β-caryophyllene (10.1%) and the monoterpene, carvacrol (9.6%)[23]. The dominant constituents of the aerial parts of T. polium ssp. capitatum collected during the flowering period from Serbia were sesquiterpenes, germacrene D (31.8%), transcaryophyllene (8.8%) and bicyclogermacrene (6.2%), and monoterpenes, linalool (14.0%) and β – pinene (10.7%)[24]. While the essential oil from Bulgaria was characterized by a high percentage of monoterpenes, β -pinene (26.8%), α -pinene (9.3%) and limonene (6.4%), and the sesquiterpene, germacrene D (17.7%)[24].

It is noticeable that the chemical composition of Iranian *T. polium* subsp. *capitatum* studied here was to some extent in accordance with some populations of *T. capitatum* grown in Portugal^[20]. Furthermore, it is the first time that globulol and Longiverbenone (vulgarone B) have been characterized in *T. polium* oil. These discrepancies might account for geographical variation and explain the probability of the existence of several chemical races within the species.

Results indicated that the oil of tested plant was more toxic but not significantly against *C. maculatus* than *T. castaneum*, as inferred by the confidence intervals of LC₅₀. A difference in the response of the insect species to the essential oils has

previously been reported for stored-product insects[15,25,26].

It has been reported that the oil and extract of the tested plant had insecticidal activity against other insects. For example, An LC₅₀ of 80 ppm was estimated with the larvae of *Musca domestica* in bioassays when the essential oil of *T. polium* was admixed with artificial diet. Furthermore a reduction of carbohydrase activity of α –amylase, α –glucosidase and β –glucosidase were detected in larval midgut extract[12]. The contact LD₅₀ of *T. polium* essential oil against house fly larvae was 0.028 μ L/larvae[27]. The LC₅₀ of essential oil of *T. polium* for adults of *C. maculatus* and *Tribolium confusum* were 9.6 μ L/L and 35.5 μ L/L, respectively[27].

Terpenes have been well documented as active fumigants, repellents, and insecticides toward stored–product insects^[4]. The insecticidal activity of the essential oils investigated in our study may be attributed to their having major terpenoids components. There are numerous reports on the toxicity of the essential oils from various plants species with major components similar to T. polium in our study, such as α –cadinol^[28], caryophyllene oxide^[29], Longiverbenone (vulgarone B)^[30,31], viridiflorol^[32–34] which are classified as active toxic compounds.

Furthermore, insecticidal activity of major constitutes of the tested oil were before reported. α -cadinol possessed the strong antitermitic activity with 70% mortality of C. formosanus Shiraki at 10 mg/g dosage for 14 days[35]. In addition, α –cadinol possessed the strong antimite activities. Dermatophagoides pteronyssinus and Dermatophagoides farinae, the dominant species of house dust mites, were all killed at a low concentration (6.3 mg/cm²) dosage of α -cadinol after 24 h of exposure[36]. Caryophyllene oxide showed high insecticidal activity (LC₅₀=0.18 mg/L) against T. castaneum (Coleoptera: Tenebrionidae) adults[37]. LC₅₀ value of caryophyllene oxide in Cinnamomum osmophloeum leaf essential oil against mosquito species, Aedes albopictus larvae was 65.6 \(\mu\) g/mL[29]. Caryophyllene oxide inhibited the mitochondrial electron transport chain in mammalian cells[38].

The essential oil assayed was not only active insecticide against T. castaneum and C. maculatus, but it was also effective repellent. Based on our results, adults of these two beetles were found to be repelled by essential oil tested even at very low concentration. Our results are in accordance with those of Heydarzade et al[9] who reported the mean repellency percentage of T. polium at the highest concentration (3 μ L/mL acetone) was 84.9% and 76.1% on males and females of C. maculatus, respectively. Other study has shown that 35% effective repellent doses of *T*. polium essential oil against adults of C. maculatus and Tribolium confusum were 6.45 and 2.91 \(\mu\) L/mL acetone, respectively[10]. The strong repellent activity of the tested oil could be due to caryophyllene oxide, one of the main constituent of this oil (>25%). In previous research, this compound has shown to be a powerful repellent towards T.

castaneum with complete repellency at 0.03 mg/cm²[37].

The essential oil from the plant could become a viable alternative to conventional chemical control strategies. However, further studies need to be conducted in order to evaluate the safety of the oil before practical use in stored-product insect control.

Conflict of interest statement

We declare that we have no conflict of interest.

Acknowledgments

This research was supported by the University of Zabol, which is greatly appreciated.

References

- [1] Hill DS. Pests of stored products and their control. London: Belhaven Press; 1990, p. 8–55.
- [2] Isman MB. Botanical insecticides, deterrents, and repellents in modern agriculture and an increasingly regulated world. *Annu Rev Entomol* 2006; 51: 45–66.
- [3] Rajendran S, Sriranjini V. Plant products as fumigant for storedproduct insect control. J Stored Prod Res 2008; 44: 126–135.
- [4] Bakkali F, Averbeck S, Averbeck D, Idaomar M. Biological efects of essential oils— A review. Food Chem Toxicol 2008; 46: 446– 475.
- [5] El Oualidi J, Verneau O, Puech S, Dubuisson JY. Utility of rDNA ITS sequences in the systematics of *Teucrium section* Polium (Lamiaceae). *Plant Syst Evol* 1999; 215: 49–70.
- [6] Bezic N, Vuko E, Dunkic V, Rušcic M, Blaževic I, Burcul F. Antiphytoviral activity of sesquiterpene rich essential oils from four Croatian *Teucrium* species. *Molecules* 2011; 16: 8119–8129. doi: 10.3390/molecules16098119.
- [7] Essawi T, Srour M. Screening of some Palestinian medicinal plants for antibacterial activity. *J Ethnopharmacol* 2000; 70: 343–349.
- [8] Hashem M. Antifungal properties of crude extracts of five egyptian medicinal plants against dermatophytes and emerging fungi. *Mycopath* 2011; 172: 37–46. DOI 10.1007/s11046-010-9390-6.
- [9] Heydarzade A, Moravvej G, Golestani Z, Sarbaz S. Evaluation of repellent activity of essential oils from Foeniculum vulgare, Teucrium polium and Satureja hortensis against Callosobruchus maculatus adults (Coleoptera: Bruchidae). 2nd Iranian Pest Management Conference, 2011, Kerman, Iran, pp. 34. (With english abstr.)
- [10]Nabavi B, Talebi-Jahromi Kh, Goldansaz SH. Investigation of repellent effect of poly-Germander *Teucrium polium* essential oil against cowpea weevil *Callosobruchus maculatus* and confused flour beetle *Tribolium confusum*. Processings of the 19th Iranian Plant Protection Congress, 2010, Tehran, Iran, pp. 305. (With english abstr.)

- [11]Pavela R. Larvicidal effects of various Euro-Asiatic plants against Culex quinquefasciatus Say larvae (Diptera: Culicidae). Parasitol Res 2008; 102: 555-559.
- [12]Bigham M, Hosseininaveh V, Nabavi B, Talebi Kh, Esmaeilzadeh NS. Effects of essential oil from *Teucrium polium* on some digestive enzyme activities of *Musca domestica*. *Entomol Res* 2010; 40: 37–45.
- [13]Piozzi F, Bruno M, Rosselli S, Maggio A. Advances on the chemistry of furano-diterpenoids from *Teucrium* genus. *Heterocycles* 2005; 65: 1221-1234.
- [14]Bahramikia S, Yazdanparast R. Phytochemistry and medicinal properties of *Teucrium polium L.* (Lamiaceae). *Phytother Res* 2012; DOI: 10.1002/ptr.4617.
- [15]Khani A, Basavand F, Rakhshani E. Chemical composition and insecticide activity of *Lemon verbena* essential oil. *J Crop Prot* 2012; 1(4): 313–320.
- [16]George D, Mallery P. SPSS for Windows Step by Step: A simple guide and reference, 16.0 Update (9th Edition). London: Allyn & Bacon, 2008.
- [17]Fields PG, Xie YS, Hou X. Repellent effect of pea (*Pisum sativum*) fractions against stored–product insects. *J Stored Prod Res* 2001; 37: 359–370.
- [18]Liu CH, Mishra AK, Tan RX, Tang C, Yang H, Shen YF. Repellent and insecticidal activities of essential oils from Artemisia princes and Cinnamomum camphora and their effect on seed germination of wheat and broad bean. Biores Tech 2006; 97: 1969–1973.
- [19]Djabou N, Muselli A, Allali H, Dib Mel A, Tabti B, Varesi L, et al. Chemical and genetic diversity of two Mediterranean subspecies of *Teucrium polium L. Phytochemistry* 2012; 83: 51–62.
- [20] Antunes T, Sevinate-Pinto I, Barroso JG, Cavaleiro C, Salgueiro LR. Micromorphology of trichomes and composition of essential oil of *Teucrium capitatum*. Flav Fragr J 2004; 19(4): 336–340.
- [21]Cozzani S, Muselli A, Desjobert JM, Bernardini AF, Tomi F, Casanova J. Chemical composition of essential oil of *Teucrium polium* subsp.capitatum (L.) from Corsica. *Flav Fragr J* 2005; 20: 436–441.
- [22]Menichini F, Conforti F, Rigano D, Formisano C, Piozzi F, Senatore F. Phytochemical composition, anti-inflammatory and antitumour activities of four *Teucrium* essential oils from Greece. Food Chem 2009; 115: 679–686.
- [23]De Martino L, Formisano C, Mancini E, DeFeo V, Piozzi F, Rigano D, et al. Chemical composition and phytotoxic effects of essential oils from four *Teucrium* species. *Nat Prod Commun* 2010; 5: 1969–1976.
- [24]Mitic V, Jovanovic O, Stankov-Jovanovic V, Zlatkovic B, Stojanovic G. Analysis of the essential oil of *Teucrium polium* ssp. capitatum from the Balkan Peninsula. *Nat Prod Commun* 2012; 7(1): 83–86.
- [25]Lee S, Peterson CJ, Coats JR. Fumigation toxicity of monoterpenoids to several stored product insects. J Stored Prod Res 2003; 39: 77-85.

- [26]Khani A, Asghari J. Insecticide activity of essential oils of Mentha longifolia, Pulicaria gnaphalodes and Achillea wilhelmsii against two stored product pests, the flour beetle, Tribolium castaneum and the cowpea weevil, Callosobruchus maculatus. J Insect Sci 2012; 12(73). [Online]Available from: insectscience.org/12.73.
- [27]Nabavi B. Repellent and insecticidal effect of essential oil from Salvia sclarea and Teucrium polium against several insects. Master's thesis. University of Tehran, Iran; 2009, p.14. (In Persian, English abstr.)
- [28]El-Shazly AM, Hussein KT. Chemical analysis and biological activities of the essential oil of *Teucrium leucocladum* Boiss. (Lamiaceae). *Biochem System Ecol* 2004; 32: 665-674.
- [29]Cheng SS, Liu JY, Huang CG, Hsui YR, Chen WJ, Chang ST. Insecticidal activities of leaf essential oils from *Cinnamomum osmophloeum* against three mosquito species. *Biores Technol* 2009; 100: 457–464.
- [30]Meepagala KM, Sturtz G, Mischke CC, Wise D, Duke SO. Molluscicidal activity of vulgarone B against ram's horn snail (Planorbella trivolvis). Pest Manag Sci 2004; 60: 479–482.
- [31]Joshi RC, Meepagala KM, Sturtz G, Cagauan AG, Mendoza CO, Dayan FE, et al. Molluscicidal activity of vulgarone B from Artemisia douglasiana (Besser) against the invasive, alien, mollusc pest, Pomacea canaliculata (Lamarck). Int J Pest Manag 2005; 51: 175–180.
- [32]Gonzalez-Coloma A, Martin-Benito D, Mohamed N, Garcia-Vallejo MC, Soria AC. Antifeedant effects and chemical composition of essential oils from different populations of Lavandula luisieri L. Biochem System Ecol 2006; 34: 609-616.
- [33]De Morais SM, Facundo VA, Bertini LM, Cavalcanti ESB, Junior JFd, Ferreira SA, et al. Chemical composition and larvicidal activity of essential oils from *Piper* species. *Biochem System Ecol* 2007; 35: 670–675.
- [34]Mossi AJ, Astolfi V, Kubiak G Lerin L, Zanella C, Toniazzo G, et al. Insecticidal and repellency activity of essential oil of Eucalyptus sp. against Sitophilus zeamais motschulsky (Coleoptera, Curculionidae). J Sci Food Agric 2011; 91(2): 273–277.
- [35]Chang ST, Cheng S, Wang S. Antitermitic activity of essential oils and components from Taiwania (*Taiwania cryptomerioides*). J Chem Ecol 2001; 4: 717–724.
- [36]Chang ST, Chen PF, Wang SY, Wu HH. Antimite activity of essential oils and their constituents from *Taiwania cryptomerioides*. *J Med Entomol* 2001; 38: 455–457.
- [37]Kim SI, Yoon JS, Jung JW, Hong KB, Ahn YJ, Kwon HW. Toxicity and repellency of origanum essential oil and its components against *Tribolium castaneum* (Coleoptera: Tenebrionidae) adults. J Asia-Pac Entomol 2010; 13: 369-373.
- [38]Monzote L, Stamberg W, Staniek K, Gille L. Toxic effects of carvacrol, caryophyllene oxide, and ascaridole from essential oil of *Chenopodium ambrosioides* on mitochondria. *Toxicol Appl Pharmacol* 2009; 240: 337-347. DOI: 10.1016/ j.taap.2009.08.001