Diversity of Zooplankton in some lentic water bodies of Karwar

Vasanthkumar B, Kapsikar Gangadhar B and Deshpande SP

Dept of Zoology, Govt. Arts and Science College, Karwar- Karnataka

Address for correspondence e mail: <u>ugc.bvk@gmail.com</u>

Manuscript details:

Received: 11 December, 2014 Revised: 23 January, 2015 Re-revised 04 February, 2015 Accepted: 28 February, 2015 Published: 30 March, 2015

Editor: Dr. Arvind Chavhan

Cite this article as:

Vasanthkumar B, Kapsikar Gangadhar B, and Deshpande SP (2015) Diversity of Zooplankton in some lentic water bodies of Karwar, *Int. J. of Life Sciences*, 3(1): 43-48.

Copyright: © 2015 | Author(s), This is an open access article under the terms of the Creative Commons Attribution-Non-Commercial - No Derivs License, which permits use and distribution in any medium, provided the original work is properly cited, the use is non-commercial and no modifications or adaptations are made.

ABSTRACT

Zooplanktons are the microscopic animals present in the water bodies. They play a major role in food chain of any ecosystem. The study was carried in Kali River for the period of Oct 2012 to Dec 2013. Kali River was further divided into six sub stations (rivers). In the present study an effort being made to study the diversity of Zooplankton diversity in different selected sites and their relation with hydro biological parameters.

ISSN: 2320-7817| eISSN: 2320-964X

Key words: Zooplankton, Kali River, Diversity, Correlation and lentic.

INTRODUCTION

Zooplanktons are the microscopic animals found in water bodies. They are the main food for many pelagic fishes. The density of zooplankton in any water body is governed by various physic chemical parameters such as light penetration, temperature, nutrient enrichment, toxic substances, mixing of water, parasites, herbivores and heterotrophic microorganism (Reynolds, 1987). Earlier many researchers worked on the fresh water zooplankton in Indian waters. (Ganapati, 1940; Mohan, 1987; Chaudhary & Pillai 2009; Singh & Balasingh 2011; Dakshini & Gupta 1979; Sarwar, 1996, Tiwari & Chauhan 2006, Abbassi et al. 1996 Sugunan, 1980. Organic pollution is one of the major factors that affect the density Moitra and Bhowmik,(1968, Verma and Munshi 1987, Rao and Durve, 1989).

MATERIALS AND METHODS

The zooplankton samples were collected on monthly basis from five stations located between Kinnar to Hinduwada of Kali River (Fig 1). Planktonic samples were collected by filtering 100 litres of water through plankton net made up of bolting silk. The samples were preserved in 5 % formalin.

Table 1: Stations with coordinates

Name of the Place	Distance from Karwar	Geographical position	Study stations		
	12.5km	14 ⁰ -52'-22" N latitude 74 ⁰ -12'-07.22" E longitude	1	Kinnar	
	17km	14 ⁰ -52'-12.74" N latitude 74 ⁰ -13'-18.69" E longitude	2	Siddar ITI	
Kali River	20km	14 ⁰ -52'-15.80" N latitude 74 ⁰ -14'-57.06" E longitude	3	Vailawada	
	33.7	14 ⁰ -53'-40.43" N latitude 74 ⁰ -15'-24.06" E longitude	4	Kerawadi	
	40.2	14 ⁰ -54'-11.65" N latitude 74 ⁰ -18'-58.46" E longitude	5	Hinduwada	

The preserved samples were brought to the laboratory for qualitative and quantitative analysis and the identification was done with the help of methods described by Hustedt (1930), Venkataraman (1939), Cupp (1943), Subrahmanyan (1946), Prescott (1954), Desikachary (1959 and 1987), Hendey (1964), Steidinger and Williams (1970), Davis (1955), Kasturirangan (1963), Wimpenny (1966), Todd and Laverack (1991) and Perumal et al. (1998); Pennak (1953); Arora (1963); Sehgal (1983); Battish (1992); Murugan et al.,(1998). Physico-chemical parameters like Air and water temperature, pH, dissolved oxygen, T.D.S, salinity, conductivity, turbidity, colorimetric were recorded at the sampling site using systronics water analyzer (Model 371). Phosphate, Nitrate, Nitrite, silicate were analyzed in the laboratory titrimetric method as per standard methods for examination of water (APHA 1989, Trivedi and Goel 1984).

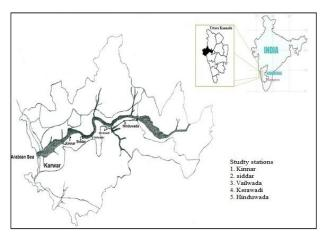


Fig. 1: Showing Location of study site

RESULTS AND DISCUSSION

Zooplankton community of Kali River comprised of 48 species belonging to 12 groups (Table: 2). Maximum and minimum values of water parameters were given in table 3, 4 and 5. From table 7 it is clear that copepods showed negative correlation with water

temperature, turbidity and D.O but positive with pH. Protozoans were positive with water temperature and pH but negative with turbidity and D.O. larval forms showed positive correlation with water temperature and D.O but negative with pH and turbidity.

Table: 2: Checklist of Zooplanktons

Sl.	Zooplankton	Sl.	Zoonlankton Croung		
No.	Groups	No.	Zooplankton Groups		
1.	Protozoa	6.	Ostracoda		
	Tintinnopsis sp.		Labidocera sp.		
	Favella sp.		Oncaea sp.		
	Rhabdonella sp.	7.	Cladocera		
	Globigerina sp.		Penillia sp.		
	Acanthometronsp.		Evadnesp.		
2.	Coelenterata	8.	Decapoda		
	Obelia sp.		Lucifera sp.		
	Siphonophora sp.	9.	Annelida		
3.	Ctenophora		Polychaeta:		
	Pleurobrachia sp.		Tomopteris sp.		
4.	Chaetognatha		Spionid sp.		
	Sagittaenflata	10.	Mollusca(Pteropoda)		
	S. Bedotii		Creseis acicula		
5.	Copepoda:	11.	Protochordata		
	Acrocalanus sp.		Doliolum sp.		
	Paracalanus sp.		Oikopleura sp.		
	Rhincalanussp.		Salpa sp.		
	Pseudodiaptomus sp.	12	Larval forms		
	Eucalanus sp.		Copepod nauplius		
	Copiliasp.		Eupahusidnauplius		
	Macrosetellasp.		Cirrepedenauplius		
	Miocrosetella sp.		Pontellidnauplius		
	Undinula sp.		Brachiopod larva		
	Acartia sp.		Zoea		
	Temora sp.		Cyphonautus larva		
	Oithona sp.		Decapod larva		
	0. plumifera		Gastropoda		
	Euchaeta sp.		Bivalvia		
	Euterpinasp.		Arachnetcis larva		
	Centropages sp.		Fish eggs and larvae		

In the present study the concentration of zooplankton was recorded to be minimum in August and maximum in May (2013). Graph (1 to 5). Similar results were noticed by George (1970) and Adoni (1975). Keeping in view the interaction between Zooplankton and their environment, in the present study the total density, seasonal variation in density and correlation with various physico-chemical and biological parameters are dealt and discussed. Among protozoa, Favella contributed maximum share and stood first rank in density dominance followed by Tintinnopsis whereas minimum density of Globigerina was noticed during the study period. Coelenterata was comprised by two species (Table: 2) of Obelia and Siphonophora (0.77 and 0.69/m3) were contributed less to the total density of the zooplankton. Both the species were absent in the peak southwest monsoon season. The

Pleurobrachia species belonging to ctenophore group also not contributed much (0.85/m3) to the total density. In chaetognata, Sagitta enflata and S.bedotii, the latter species showed less density and did not show any marked variation in their standing stock. The copepod was one group which contributed much to the total density of zooplankton and stood second in dominance throughout the study period. Among seventeen species of copepod recorded, the Euchaeta has showed minimum density of 0.46/m³) whereas the species like Peudocalanus (103.77/m3) showed maximum density throughout the study period. Remaining groups did not show any marked variation in density and were found in low density and some of them were completely absent during the southwest monsoon period.

Table: 3 Seasonal Variation in Hydrographical parameters of Station 1 and 2

	Min	Max	Mean	Std.	Minimum	Maximum	Mean	Std.
				Deviation				Deviation
Air temp	3	34	29.2667	7.42069	29	35	30.8	1.82052
Water temp	26	32	29	1.69031	6	32	26.5333	5.91447
рН	7.1	8.5	7.734	0.39122	7.1	8.4	7.5467	0.3852
DO	4	6.9	5.3267	0.88112	4.2	6.3	5.3267	0.58854
salinity	10.2	18.9	13.4667	2.289	10.2	17.6	13.3133	2.42601
TDS	61.5	124	79.44	17.089	63.2	104	77.4067	12.24818
Conductivity	60.2	98.4	72.7693	11.83449	60.2	88.4	69.4487	8.27091
Turbidity	7.1	36.8	17.96	9.24058	7.14	46.8	20.0493	12.17232
Phosphate_P	0.95	65	5.572	16.44183	0.56	124	9.388	31.70809
Nitrate_N	0.48	2.4	1.5327	0.62421	0.4	2.41	1.4607	0.63069
Nitrite_N	0.15	1.18	0.6267	0.29944	0.38	1.08	0.692	0.19807
Silicate_si	144.02	238.1	190.11	27.34331	134.02	205.1	179.72	22.91516

Table:4 Seasonal Variation in Hydrographical parameters of Station 3 and 4

	Min	Max	Mean	Std.	Minimum	Maximum	Mean	Std.
				Deviation				Deviation
Air temp	28	33	30.3333	1.34519	28	32	30.4667	1.18723
Water temp	26	30	28	1.25357	26	30	28.3333	1.1127
рН	7	8.3	7.6733	0.40438	7	8.4	7.6607	0.42786
DO	4.8	6.3	5.4533	0.45335	4.5	6.9	5.4933	0.67025
salinity	8.4	15.6	11.334	2.35801	4.5	12.2	9.1067	2.2343
TDS	62.2	99.8	76.3133	11.50148	61.15	100.2	76.0687	13.62432
Conductivity	59.2	85.4	69.528	9.18711	53.2	83.4	66.8353	9.88069
Turbidity	10.12	46.8	21.6913	10.80996	9.2	46.2	20.8653	11.11588
Phosphate_P	0.66	1.86	1.3207	0.30939	0.59	1.46	1.202	0.26247
Nitrate_N	0.54	2.09	1.2573	0.52709	0.46	2.14	1.132	0.41327
Nitrite_N	0.35	1.28	0.7773	0.3154	0.4	1.21	0.8067	0.26199
Silicate_si	135.1	201.1	180.2	20.06889	125.1	199.9	166.58	21.8768

 $Table: 5 \ \ Seasonal \ Variation \ in \ Hydrographical \ parameters \ of \ Station \ 5$

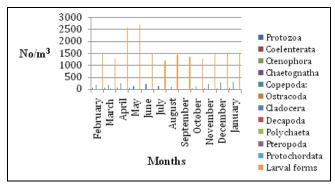
	Min	Max	Mean	Std. Deviation
Air Temp	30	34	31.2	1.14642
Water Temp	27	30	28.5333	0.74322
рН	6.3	709	58.9933	180.73336
DO	4.5	65.9	9.3133	15.66287
Salinity	1.5	62.1	7.92	15.03131
TDS	61.2	112.2	78.3553	16.5951
Conductivity	55.2	98.4	70.734	12.2188
Turbidity	10.2	56.2	24.8907	13.9655
Phosphate_P	0.95	1.98	1.4533	0.28367
Nitrate_N	0.62	2.86	1.39	0.55006
Nitrite_N	0.31	1.28	0.716	0.3233
Silicate_Si	115.1	189.9	153.83	21.10087

Table: 6 Checklist of Zooplankton groups observed during the study period

Species	Seasons			Species		Seasons		
	Pre Monsoon				Pre Monsoon	Monsoon	Pre Monsoon	
Protozoa				Ostracoda				
Tintinnopsis sp.	+	+	+	Labidocera sp.	+	-	+	
Favella sp.	+	+	+	Oncaea sp.	+	-	+	
Rhabdonella sp.	+	+	+	Cladocera				
Globigerina sp.	+	+	+	Penillia sp.	+	+	+	
Acanthometronsp.	+	+	+	Evadnesp.	+	+	+	
Coelenterata				Decapoda				
Obelia sp.	+	-	+	Lucifera sp.	+	-	+	
Siphonophora sp.	+	-	+	Annelida				
Ctenophora	1			Polychaeta:	+	+	+	
Pleurobrachia sp.	+	-	+	Tomopteris sp.	+	+	+	
Chaetognatha				Spionid sp.	+	+	+	
Sagittaenflata	+	-	+	Mollusca(Pteropoda)	<u>_</u>	<u>*</u>	•	
S. Bedotii	+	-	+	Creseis acicula	+	-	+	
Copepoda:	-	•	•	Protochordata				
Acrocalanus sp.	+	+	+	Doliolum sp.	+	-	-	
Paracalanus sp.	+	+	+	Oikopleura sp.	+	-	-	
Rhincalanussp.	+	+	+	Salpa sp.	+	-	-	
Pseudodiaptomus sp.	+	+	+	Larval forms	_	-	-	
Eucalanus sp.	+	+	+	Copepod nauplius	+	+	+	
Copiliasp.	+	+	+	Eupahusidnauplius	+	+	+	
Macrosetellasp.	+	+	+	Cirrepedenauplius	+	+	+	
Miocrosetella sp.	+	+	+	Pontellidnauplius	+	+	+	
Undinula sp.	+	+	+	Brachiopod larva	+	+	+	
Acartia sp.	+	+	+	Zoea	+	+	+	
Temora sp.	+	+	+	Cyphonautus larva	+	+	+	
Oithona sp.	+	+	+	Decapod larva	+	+	+	
0. plumifera	+	+	+	Gastropoda	+	+	+	
Euchaeta sp.	+	+	+	Bivalvia	+	+	+	
Euterpinasp.	+	+	+	Arachnetcis larva	+	+	+	
Centropages sp.	+	+	+	Fish eggs and larvae	+	+	+	

3500

3000

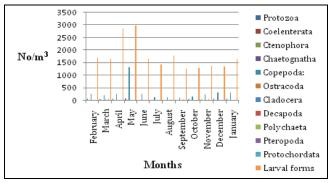


■ Coelenterata 2500 2000 ■ Ctenophora No/m³ 1500 ■ Chaetognatha 1000 Copepoda: 500 Ostracoda Cladocera September November December ■ Decapoda ■ Polychaeta Pteropoda Protochordata Months Larvalforms

■ Protozoa

Fig. 2: Seasonal Variation of zooplanton at station I

Fig.3:Monthly Variation of Zooplankton at station II



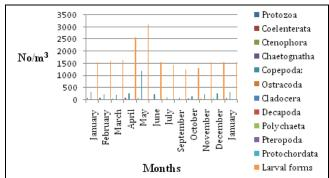


Fig.4:Monthly Variation of Zooplankton at station III

Fig5:Monthly Variation of Zooplankton at station IV

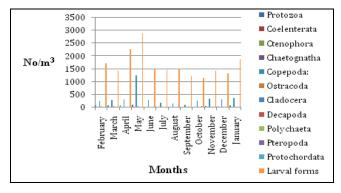


Table: 7 Correlation between abiotic factors and Zooplankton groups

Abiotic/Biotic	Copepod	Protozoa	Larval	
factors			Forms	
Water emp	-0.294917	0.48164	0.530464141	
рН	0.684274	0.485082	-0.02422473	
Turbidity	-0.18596	-0.16872	0.217723	
D.0	-0.22505	-0.70938	-0.53832	

Fig.5: Monthly Variation of Zooplankton at station V

The largest group which contributed much to the total density of zooplankton was the larval forms. This group comprised by different larval forms among which fish egg and larvae and nauplius of copepod and $\it euphausid$ contributed much to the total density of larval as well as zooplankton population. Among the twelve groups, the larval forms ranked $1^{\rm st}$ (1264-3067/m³) followed by copepod (97-1420/m³) and $\it protozoa$ (41.54/m³). In all the study stations, the minimum density was observed in the southwest monsoon season whereas maximum peak density was

recorded in pre and post monsoon seasons but the former peak was higher than pre monsoon. The larval forms constituted about 83-85% of the total species present in all the stations. *Copepods* constituted 11-13% while *protozoa* constituted only 2-3%. Other groups constituted about 15-17% of the zooplankton diversity. From the study it is clear that the zooplankton population of the study region was found to be dominated by larval forms followed by copepods and protozoans. Therefore it can be concluded that the Kali River has rich biodiversity of zooplankton species.

REFERENCES

- Abbassi SA, Arya DS, Hameed AS and Abbassi N (1996) Water quality of a typical; river of Kerala, Punnurpuzha. *Pollut. Res.*, 15, 163-166
- Adoni AD (1985) Workbook on Limnology, Indian Map Committee, Department of Environment, Government of India.
- APHA Standard methods for examination of water and wastewater, 17th Edn., (1989)
- Arora HC (1963) Studies on Indian Rotifera. Part. II. Some species of the Genus Brachionus from Nagpur. *Journal of Zoological Society India* 15: 112-121.
- Battish (1992) Fresh water Zooplankton of India. Oxford and IBH publishing Co. New Delhi, pp; 233.
- Chaudhary R, Pillai RS (2009) Algal biodiversity and related physicochemical parameters in Sasthamcottah lake, Kerala (India). *Journal of Environmental Research and Development*, 3:3
- Cupp (1943) Marine Plankton Diatoms of the West Coast of North America.
- Dakshini KM, Gupta SK (1979) Preliminary observations of limnological study of three freshwater lakes around Delhi state, India. *Proc. Indian. Nat. Sci. Acad. B.*, 45: 564-570.
- Davis C (1955) The Marine and Fresh-water Plankton. Michigan State University Press. Michigan.
- Desikachary TV (1959) Cyanophyta. Indian Council of Agricultural Research, New Delhi, pp;686.
- Desikachary TV, Prema AK, Prsaad SK, Sreelatha PM, Sreedharan VT, and R Subrahmanyan (1987) Marine diatoms from the Arabian Sea and Indian Ocean. Fascia, Madras Science Foundation, Madras.
- Ganapati SV, (1940) Geographical aspects of Red Hill Lake. J.Madras geogr. Assoc., 25:152-254
- George J P (1970) "Limnological Investigations on the Plankton of Govindgarh Lake And Co-relation With Physico Chemical Factors", *Proc. Semi. Ecol. Fish Fresh Water Reservoir*, pp. 37-46.
- Hendey NI, (1964) An introductory account of the smaller algae of British coastal waters. Part V: Bacillariophyceae (diatoms). Ministry of Agriculture, Fisheries and Food; Fishery Investigations Series IV. pp. xxii + 317. London, UK: Her Majesty's Stationery Office.
- Hustedt F (1930) Bacillariophyta (Diatomeae), In Die Siisswasser-Flora Mitteleuropas. A. Pascher, Ed. Heft 10. Gustav Fischer Verlag, Jena, 466 p
- Kasturirangan LR (1963) A Key for the More Common Planktonic Copepods of the Indian Waters. CSIR Publication, New Delhi, India, Pages: 87.
- Mohan KS (1987) Bacillariophyceae of two tropical Indian lake of Hyderabad. *Bot. Bull. Academia Sinica*, 28:13-24.
- Moitra SK and Bhowmik ML (1968) Seasonal cycle of rotifers in a fresh water fish pond in Kalyani, West Bengal. *Proc. Symp. Recent. Adv. Trop. Ecol.*, 359-367.

- Murugan N, Murugaval P and Koderkar MS (1998) Indian Association of Aquatic Biologists (IAAB), 1-47pp
- PENNAK RW (1953) Freshwater invertebrates of the United States. New York: The Ronald Press Company. 769 pp.
- Perumal PP, Sampathkumar and Santhanam P (1998) Zoopalnkton of Parangipettai Coastal Waters. 1st Edn., Annamali University, Parangipettai.
- Prescott GW (1954) How to Know the Freshwater Algae. WM.C Brown Co., Dubuque, Iowa, pp: 211.
- Rao NG and Durve VS (1989) Cultural eutrophication of the lake Rangsagar, Udaipur, Rajasthan. J.Environ. Biol. 10: 127-134
- Reynolds CS (1987). The response of phytoplankton communities to changing lake environment. Schweiz Z Hydrol., 49:220-236
- Sehgal KL (1983) Planktonic copepods of Freshwater ecosystem. Interprint, new Delhi. 169pp.
- Singh RP, Balasingh GS, (2011) Limnological Studies of Kodaikanal Lake (Dindugal District), in Special Reference to Phytoplankton 141 Diversity. *Indian Journal of Fundamental and Applied Life Sciences*, 1:112-118.
- Steidinger KA, Williams J (1970) Dinoflagellates. Memoirs of the Hourglass Cruises. Florida Department of Natural Resources, St. Petersburg, FL, USA
- Subrahmanya R (1946). A systematic account of the Marine plankton Diatoms of the Madras coast. *Proc. Ind. Acad. Sci.*, 24: 85-197.
- Sugunan V V (1980) Seasonal fluctuations of plankton of Nagarjunsagar Reservoir, AP, India. J. Inland Fish. Soc. India, 12 (1): 79-91.
- Tiwari A, Chauhan SV, (2006) Seasonal phytoplanktonic diversity of Kitham Lake, Agra. *Journal of Environmental Biology*, 27:35-38.
- Todd CD and Laverack MS (1991) Coastal Marine Zooplankton: A Practical Manual for Students. Cambridge University Press, Cambridge, ISBN-10: 0521409187.
- Trivedi RK and Goel PK (1984). Chemical and biological methods for pollution. Environmental Publication, Karad, India.
- Venkataraman G (1939). A systematic account of some south Indian diatoms. *Proc. Indian. Acad. Sci.*, 10: 293-368.
- Verma PK and Dutta JS Munshi JS (1987) Plankton community structure of Bada reservoir of Bhagalpur (Bihar). *Trop.Ecol*, 28: 200-207.
- Wimpenny RS (1966) The Plankton of the Sea. Faber and Faber Ltd., London, Pages: 426.

© 2015 | Published by IJLSCI