Enhancement of Learning and Teaching in Computer Graphics Through Marker Augmented Reality Technology

Malinka Ivanova¹ and Georgi Ivanov²

¹Technical University of Sofia, College of Energetics and Electronics, Blvd. Kl. Ohridski 8, Sofia 1000, Bulgaria, m_ivanova@tu-sofia.bg

²University of Edinburgh, School of Informatics, Appleton Tower, Crichton Street, Edinburgh, EH8 9LE, UK, G.Ivanov@sms.ed.ac.uk

ABSTRACT

In this paper the experience gained at using low-cost interactive marker augmented reality (AR) technology during course Computer graphics is presented. The preliminary exploration of AR technology adoption for teaching support and learning enhancement is done and several benefits are identified, summarized and analyzed via a model. Two learning scenarios are designed based human-computer on interaction principles to present important concepts virtually in interactive and engaging way. The students' opinion is gathered and the results describe AR as promising and effective technology that allows better understanding of theory and facts and that supports creative thinking and development of more realistic 3D models and scenes.

KEYWORDS

Augmented reality, Computer graphics, learning enhancement, teaching, technology, interactive learning environments

1 INTRODUCTION

Augmented Reality (AR) is a technology that utilizes computer vision methods to combine computer-generated virtual objects/ environments with real objects/environments, to enhance or annotate what can be discerned by the human user [1].

Virtual 2D or 3D computer graphics objects are augmented with real world creating the sensation that virtual objects are presented in the real world. The virtual objects display information that the users cannot directly detect or hardly identified with their own senses. Marker and markerless AR applications are experimented for educational purposes. More simple and low-cost solution is marker pattern creation with combination of web camera usage and computer. Computer graphics and AR authoring software tools need for creating 3D objects, marker patterns and tags. for objects rendering and positioning in 3D space. AR effect can be created without using markers, it is the so called markerless AR that uses special equipment for placing virtual elements in a digital or real world. Markerless AR techniques: the magic mirror and the magic lens have not yet advanced to the point where it's possible to provide a simple way for large-scale usage [2].

Our real world is three dimensional, but processes, phenomena and events are still explained to students through twodimensional media: diagrams and pictures in textbooks, on boards or on slides. AR is a technology with a possibility to transform two dimensional pictures into three dimensional computer graphics, showing spatial forms and AR is considered as a medium, combining aspects from ubiquitous computing, tangible computing, and social computing [3].

The aim of the paper is to explore the benefits of AR technology for educational sector and in particular for Computer graphics course. For this purpose, several AR applications utilized in different learning scenarios from mathematics. chemistry, biology. astronomy, automotive engineering are explored and benefits for learning and teaching processes are identified and summarized via a model. Then the possibilities for integration of AR objects learning in а learning environment are examined. Scenarios in context of Computer graphics course are carefully designed based on humancomputer interaction principles so that meaningful virtual information is presented in an interactive and engaging way. The advantages of marker AR technology for enhancement of an individual's learning experience and better understanding of spatial spaces are discussed after taking the students' comments

2 AUGMENTED REALITY IN EDUCATIONAL SECTOR

The literature overview shows that AR provides interactive interface for students to learn and explore new things in more interesting ways in different science subject domains. Also, educators are supported with three dimensional visual techniques to present theories and facts. There are many studies conducted to prove that AR implementation in classroom in different forms helps to improve the learning process and to facilitate teachers' work. A few of them are examined and summarized below.

2.1 Augmented Reality for Learning

AR in chemistry education is investigated in [4] exploring how students interact and learn with AR and physical models of amino acids. Several of students like AR technology, because the models are portable and easy to make, allowing them to observe the structures in more details and also to receive a bigger image. Other students feel uncomfortable using the AR markers; they prefer to interact with balland-stick physical models in order to get a feeling of physical contact. The research provides guidelines concerning designing the AR environment for classroom settings.

In the biology area, a learning system on interior human body is produced to present the human organs in details when students need such knowledge [5]. The analysis point that there is no significant difference is usage of headmounted display and a typical monitor for visualization and students consider these systems as useful and enjoyable tools for learning of the interior of the human body.

In astronomy, the AR technology is applied as a method for better students' understanding of sun-earth system concepts of rotation/revolution, solstice/equinox, and seasonal variation of light and temperature [6]. The authors report that the usage of visual and sensory information creates a powerful learning experience for the students, improving significantly their understanding. The analysis implies that learning complex spatial phenomena is closely linked to the way students control the time and way they are able to manipulate virtual 3D objects.

Development of AR books contributes to enhancing the learning process too, allowing the final user to experience a variety of sensory stimuli while enjoying and interacting with the content [7]. In a preliminary evaluation with five adults the author founds the AR book's features impact learning in several ways: enhance its value as an educational material, easier understanding of the visualized text, audio-visual content is more attractive than standard text books.

AR books technology is currently suitable to implement in storytelling, giving possibilities for visualization of 3D animation virtual model appearing on the current pages using the AR display and interacting with pop-up avatar characters from any perspective view [8].

2.2 Augmented Reality in Teaching Practices

AR technology for teaching mathematics (multi-variate calculus) to underground students with aim the level of theory understanding to be improved and students to be encouraged to apply acquired concepts and relate them to every-day life is presented in [9]. The results confirm the usefulness of AR for teaching Calculus improving the different dimensions of understanding (method, purpose, contents and form). AR in the area of electrodynamics is used to visualize the 3D electromagnetic fields with an AR display after their computing with the finite element method [10]. The authors agree that AR is a vivid method for visualization of electromagnetic fields. They conclude that AR is suitable technology for better

understanding of electromagnetic field theory when students and experts easily connect the characteristics of the fields with the physical object.

AR as visualization а tool is experimented in Computer-Aided Design (CAD) lectures [11]. According to students' opinion this technology facilitates understanding of the forms and volumes of objects and also, students comprehend the space positions of objects and its relations with others. AR system for automotive An engineering education is developed to teaching/learning support of the disassemble/assemble procedure of automatic transmission of a vehicle. The system consists of vehicle transmission, set of tools and mechanical facilities, two video cameras, computer with developed software, HMD glasses, two LCD screens and software that provides instructions on assembling and disassembling processes of real vehicle transmission. Overlaying of 3D instructions on the technological workspace can be used as an interactive educational step-by-step guide. The authors conclude that this AR system educational makes process more interesting and intuitive, the learning process is easier and financially more effective [12].

2.3 Identified Benefits of Augmented Reality for Education

Several advantages to integrate AR technology in education are identified during the examination of AR implementation in educational practices. Utilizing AR for learning stimulates creative thinking among students, their comprehension enhances in concrete subject domain and increase the understanding of spatial spaces. In several unattractive science subjects AR technology can stand as a motivation tool for conduction of students their own explorations and as a supportive tool of theory learning in an interesting and enjoyable way. AR proposes a safe environment for students to practice skills and conduct experiments.

The key benefits of AR technology are summarized in [13] : excels at conveying spatial and temporal concepts; multiple objects can be placed in relative context to one another or relative to objects in the real world; maximizes impact, creates contextual awareness, enhances engagement, and facilitates interaction; heightens understanding with kinesthetic learners; provides a high degree of engaging, self-paced interaction, and maintains interest: improves communication, learning retention, and interaction with others; includes both professionally built content and an AR content building tool suite.

Several AR system affordances are described in [14] in context of environmental design education: rapid object identification, and accurate invisible feature identification and exploration; the layering of multiple information sources; readily apparent object relationships; and easy manipulation of perspectives.

A generalized model about the benefits of AR technology for learning and teaching is summarized via Figure 1. A student (alone or in a group) can be involved in a learning process according to preliminary defined learning objectives (Bloom taxonomy is used here) utilizing environment with learning resources/services (including marker AR learning objects (LO)) and achieving knowledge/skills taking advantages of AR technology.

3 Augmented Reality for Teaching and Learning Computer graphics

AR is a promising technology in educational sector, but it is important to ascertain whether it can support learning in Computer graphics subject in an effective way. The following hypothesis in this study is suggested: marker AR can be effectively combined with traditional learning methods to help students understand complex concepts analyze spatial spaces during and practical laboratories where they create 3D models and scenes. Two interactive scenarios are designed and demonstrated to Computer graphics course. The first scenario is called "Project-based learning" and it represents a gallery of 3D models and scenes to introduce students to possible problems in their project working. The second one is called "Learning by AR representation" and the tutorial is designed consisting of several marker AR learning objects about vector and raster hardware input, output and interactive computer graphics devices. The participants are students in the second year of their bachelor degree from Computer Science and Electronics specialty. They are divided administratively in three groups of 20 Qualitative responses students. are collected from the students based on the "thinking aloud" technique [15] and the method of "informal interview" [16].

International Journal on New Computer Architectures and Their Applications (IJNCAA) 1(1): 176-184 The Society of Digital Information and Wireless Communications, 2011 (ISSN 2220-9085)

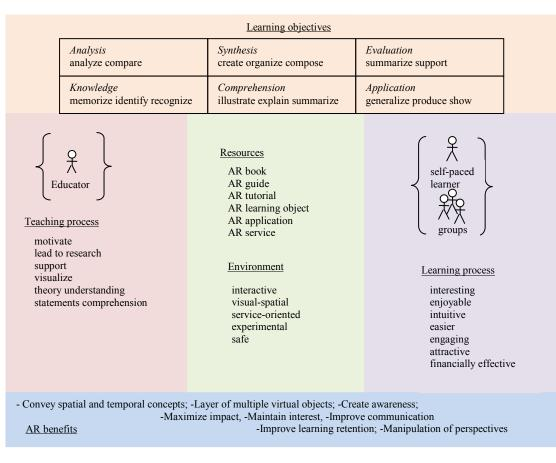


Figure 1. Benefits of AR technology for education

The project based learning (PBL) is an important factor for generic (problem communication, creative solving, thinking, decision making, management) and specific technical skills acquired by students studying Computer graphics course [17]. It enables them to understand in details given topics reconstructing complex models and scenes from the real world (interior, exterior) or creating new imaginary solutions (e.g. cosmic scene). The PBL model proposed in [18] is applied and includes the following steps: (1)Introducing students to the state of the art problems and showing the huge potential of working topics; (2)Identification of challenging problems and solving the problems by students;

(3) Setting up the driving questions what has to be accomplished and what content has to be studied; (4) Introducing students to the environment for problem (including solving collecting and managing its main components when students organize their PLEs) with 3 main components: digital resources (marker AR gallery, tutorials, best practices, papers), web-based applications/tools and free hosted services; (5) The process of the actual investigation is performed: how the tasks can be completed that require higherlevel and critical thinking skills, such as analysis, synthesis and evaluation of information; (6) Guidance is provided when students need it (through studenteducator interactions, peer counseling,

International Journal on New Computer Architectures and Their Applications (IJNCAA) 1(1): 176-184 The Society of Digital Information and Wireless Communications, 2011 (ISSN 2220-9085)

guiding, project templates, etc.); (7) Assessment of the students' knowledge and competences as a result of the project work.

AR gallery is developed to support the first step of PBL model when students have to choose topic а for implementation. AR gallery consists of free available 2D pictures of models and scenes, created with 3DSMax software and also the previews works of alumni. The students from past years in this first step were involved in 3D realistic modeling via these 2D pictures, talking about shapes, space, perspectives, light and rendering effects, color patterns, materials and maps. This year, the AR gallery is presented to students giving them access to marker AR learning objects and possibility to interact with 3D models/scenes as long as they wish to understand the physical phenomena, art techniques or engineering methods (Figure 2). This allowed the exploration of the potential benefits of AR technologies for learning in Computer graphics course. AR gallery could be viewed locally or over the Internet, using only low-cost system of webcam and computer.

One part of students prefers to work on their projects in self-paced mode and others are grouped in two or three. Selfpaced learning is chosen by individuals who wish independently to direct the processes of doing and learning and they feel bored and frustrated when they have to work in a group. Group-based learning is characterized with agreement among students about the pieces that can be created, with good communication, ideas transferring and decision making. It removes the barriers of individual thinking and understanding and offers students with multiple arguments which encourage thinking in different aspects and learning from each other. It also forces and motivates weaker students to improve their work/learning and to join the collaborative union that eventually helps them to feel stronger in a given topic.

In the second scenario the main strategy based on learning by AR is According representation. to the curriculum of the Computer graphics course, one topic is devoted to the understanding of input, output, interactive raster and vector devices. To present a more engaging way of learning, 3D representations of the hardware is combined with humancomputer interaction techniques. Students are able to examine the 3D information about raster and vector concepts and their realizations in a given hardware solution. The aim of these marker AR learning objects (organized in a tutorial) is to combine traditional methods (i.e. textbook reading with 2D pictures) interactive with AR technologies to understand how such computer graphics hardware devices look like in reality from different perspectives. The 3D representations are available for students and they are able to perform basic interactions on them such as rotations, translations and scaling operations. Several 3D models in this tutorial are created by students and educators, others are found through Google search as free available models.

The AR patterns are presented to the students in the lecture time and they have a possibility to interact with AR models during laboratory practices and at home in informal way in time they wish. Experimentation with AR technology is done through software package Autodesk 3DMax and installed ARMedia Plugin. The solution is chosen after detailed examination of several

possible software platforms and tools, because of the following reasons: (1) Autodesk 3DMax environment is wellknown by authors and it is studied by students during the course Computer graphics. In this case the students can play a role not only of content consumers, but also can be involved in authoring and learning process, working on their projects (including AR technology). (2) ARMedia Plugin is easy and fast for installation and configuration by educators and students. (3) AR LO can be visualized on any computer with the freely available ARmedia Player, without the need of having Autodesk 3DSMax and the Plugin installed (if they are consumers). The free hosted learning management system Edu20 is utilized for students' facilitation of learning scenarios, access to AR content/patterns and social interactions (Figure 2). The created two folders under the panel Resources include .max files with 3D models and scenes and a marker. Students just have to download and open .max files and print the marker to experiment with AR technology.

edu2			llabus	lesson	s resources teachers students calendar collaboration assessment sessions admin	🔑 👻 Log ou	
Thu Aug 25, 5:2	26 pm	Igma	inted	Realit	tv		
ê 💜 🖬 👌	E	Augmented Reality Return to parent folder G Edit folder Add S Add folder					
Home	-	Retu	rn to pa	rent fo	ider 🦉 Edit folder 🕲 Add 🔓 Add folder		
Classes	In	Index					
People	1) Up	& Do	wn (Remove		
Groups	1	I Ty	pe Na	me			
Resources	1	🗉 1 AR Marker					
Admin	1	5 1	AR	галери	a		
My Classes		5 0	AR	ръново	адство		
рафина Бъледение в	edu					+ Log out	
компотърна графика Въведение в Интернет технологиите	edu thu Aug 20	1 <mark>2.0</mark>	nes		tas lesses measures trachers statems calendar collaboration assessment sessions affeis	▼ Log ost	
графина Въведение в Интернет гехнологиите Интернет	edu	1 <mark>2.0</mark>	nes 201 AS	1	ibus lensons resources, teachers students calendar collaboratios assessment sestions admin	▼ Log out	
графина Въведение в Интернет гехнологиите Интернет	edu Maria Aug 20 @ @ E Horse	1 <mark>2.0</mark>	ats AS	l Return	and the second	- Log ost	
рафика Бъюдение в Інтернет чахнологиите Інтернет	edu Recition Thu Aug 25 Clesses	1 <mark>2.0</mark>	nes an As al P	l I Return lex	his leaves resource teacher staderts calendar collaboration assessment seedons admin trapment folder 🖉 Edit Editor 👰 Add 🎭 Add Folder	▼ Log out	
графина Въведение в Интернет гехнологиите Интернет	Horse Classes People	1 <mark>2.0</mark>	nes an As al P	l I Return lex	ibus lensons resources, teachers students calendar collaboratios assessment sestions admin	▼ Log ost	
графина Въведение в Интернет гехнологиите Интернет	Edit Thu Aug 20 @ @ 1 Home Clesses People Groups	1 <mark>2.0</mark>	antes AS al a al a al a al a al a al a al a al	l Return lex Up 4	Na Boon Tenzen bedrer stahten calmair calaborato aonumet vesare abite travens 50km gif 60:50km gi Add isg Add folder gi Dami gi Batton	- Log out	
рафика Бъюдение в Інтернет чахнологиите Інтернет	Horae Classes People Groups Resources	1 <mark>2.0</mark>	ans As	l I Return Iex I Up I Type I 19	No. Boon, "movem," technin, schniker celleboratio assessment season abite transment follow: "If tilt folder: "I abit ligg Add folder: 2 Boon: IP Remove Remove Remove	▼ Log out	
рафика Бъюдение в Інтернет чахнологиите Інтернет	Classes People Groups Resources Admin	1 2.0 F control F, con		l Return lex Up l Type S %	No. Nones Temporarie Inches statement schedur scholarste zuronent enann ander to prevent todar Entre todar Act Act folder 0. Sched Entre 1. None Tempora 1. 1. Sched	▼ Log out	
рафика Бъюдение в Інтернет чахнологиите Інтернет	Classes People Resources Admin	1 2.0 F control F, con		i Return lex Up d Type 3 %	No. Boon movem techny statem colored and a defadored annound water white transmitted and a defadored and a defadore 2 com Press New Press	✓ Log out	
рафика Бъюдение в Інтернет чахнологиите Інтернет	Classes People Classes People Groups Admin My Class Discourses Admin	(2.0 r solve i, 6:00) ii		l Return lex Up I Type S % S %	Note Names Termination Inclusion statutes calculate statutes and waters adult to prevent failed in Editors and inclusion adults and failed in the Second Sec	▼ Log ost	
графика Въведение в Интернет	Edita Thu Aug 20 © © T Hecre Classes People Groups Resources Admin My Class Resources	(2.0 ir schas ir schas ir schas ir schas		l Return lex Up Type 1 % 1 % 1 % 1 % 1 %	No. Boon movem techny statem colored and a defadored annound water white transmitted and a defadored and a defadore 2 com Press New Press	✓ Lag out	

Figure 2. AR resources in EDU20

4 Results

The students' opinion after experimentation about effectiveness of marker AR technology for learning in designed learning scenarios is the gathered. The students are asked to comment on the effectiveness of AR learning objects in their preparation for project working and studying of topic about computer graphics hardware devices. More of them (75% of students) answer that AR technology helps to understand different concepts in computer graphics field (Figure 3).

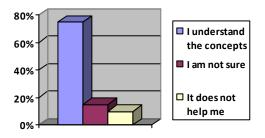


Figure 3. How well does AR technology support the theory understanding?

Their answers on the question "What are the benefits of AR technology" show that the main advantages of AR are interactivity and the attractive way for learning and teaching according to 85% of students. Other benefits are voted as following (Figure 4): stimulation of conceptual thinking and receiving greater sense of 3D space (80%), theory understanding (75%), representation and perception enhancement (70%), receiving more fun (70%).

The students are asked to share their opinion about the potential of AR technology usage as an additional tool for learning the Computer graphics course.

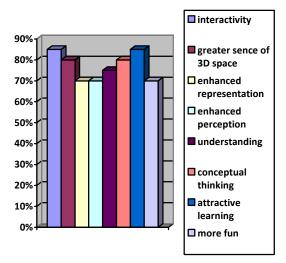


Figure 4. What are the benefits of AR technology?

As far as the students' feedback is concerned, all of them agreed the presented technology is very promising and should be applied in the classroom in the future. Most of them are impressed with the ease of use, the flexibility and the capabilities of the learning interface. They commented that the marker AR LO can enhance interaction and engagement with the subject matter. The spatial spaces can be examined in details that support creation of more realistic 3D models and scenes. Several students pointed out that the use of AR technology is an impressive method for easier learning, memorizing and understanding the theories and concepts in Computer graphics. Among the advantages of AR technology students include the possibility to supplementary observe digital information, to see the model details and the opportunity to manipulate intuitively the virtual information, repeating LO as many times as they need. However, almost all students make benevolent comments about the fact that only a few scenarios with several LO are implemented. Several of them express their enthusiasm and ideas to prepare

models and scenes that could be utilized as parts of AR gallery and AR tutorial.

5 Conclusions

In this paper, a low-cost interactive environment including AR technology for teaching and learning improvement is presented. The innovation of the solution is that it can propose students high interactive human-computer interface for models manipulation and thus observing the details in 3D space. Autodesk 3DSMax is utilized for 3D scenes creation and for augmentation through ARMedia Plugin. The effect of this approach is increased of the fact that students are involved not only in interaction with AR learning objects, but also in an authoring process of 3D learning objects. The results of the case study show the positive opinion of students about the future usage of marker AR technology in the course Computer graphics. They are impressed by the possibility of multi-modal visualization, practical exploration of the theory, and an attractive and enjoyable way for learning. The AR technology can be applied in self-paced learning, where individual learners are able to manage their directions of exploration as well as in group-based learning where communication. ideas sharing and interaction among participants are among the main methods for learning.

6 REFERENCES

- 1. Augmented reality Wikipedia, <u>http://en.wikipedia.org/wiki/Augmented_reali</u> <u>ty</u>
- 2. Augmented reality: A practical guide. (2008) http://media.pragprog.com/titles/cfar/intro.pdf
- 3. Cheok, A., Weihua, W., Yang, X., Prince, S., Wan, F. S., Billinghurst, M.: Interactive theatre experience in embodied and wearable mixed reality space. International Symposium

International Journal on New Computer Architectures and Their Applications (IJNCAA) 1(1): 176-184 The Society of Digital Information and Wireless Communications, 2011 (ISSN 2220-9085)

on Mixed and Augmented Reality (ISMAR), Darmstadt, Germany, (2002).

- 4. Chen, Y.: A study of comparing the use of augmented reality and physical models in chemistry education. Proceedings of the ACM International Conference on Virtual Reality Continuum and its Application, Hong Kong, China, June 14-June 17, pp. 369--372 (2006).
- Juan, C., Beatrice, F., Cano, J.: An Augmented Reality System for Learning the Interior of the Human Body. Advanced Learning Technologies, ICALT '08. Eighth IEEE International Conference, Santander, Cantabri, pp. 186—188 (2008).
- 6. Shelton, B., Hedley, N.: Using Augmented Reality for Teaching Earth-Sun Relationships to Undergraduate Geography Students. First IEEE International Augmented Reality Toolkit Workshop, Darmstadt, Germany, (2002).
- Dias, A.: Technology enhanced learning and augmented reality: An application on multimedia interactive books. International Business & Economics Review, vol 1(1), (2009).
- 8. Billinghurst, M., Kato, H., Poupyrev, I.: The MagicBook-Moving Seamlessly between Reality and Virtuality. IEEE Computer Graphics and Applications, 21(3), pp. 6--8 (2001).
- 9. Esteban, P., Jaramillo, E., Álvarez, N., Restrepo, J., Trefftz, H.: Augmented Reality: A Space for the Understanding of Multi-Variate Calculus http://arcadia.eafit.edu.co/Publications/Augme ntedRealityIADATEnglish.pdf
- Buchau, A., Rucker, W., Wössner, U., Becker, M.: Augmented reality in teaching of electrodynamics. The International Journal for Computation and Mathematics in Electrical and Electronic Engineering, 28(4), pp. 948 – 963 (2009).
- 11. Alves, B., Fernandes, C., Sanchez, J.: Acceptance of an Augmented Reality system as a visualization tool for Computer-Aided Design classes. Interactive Educational Multimedia, 16 (April, 2008), pp. 1-8 <u>http://upcommons.upc.edu/e-</u> <u>prints/bitstream/2117/9839/1/IEM_number16</u> <u>_WN.2.pdf</u>
- 12. Farkhatdinov, I., Ryu, J.: Development of Educational System for Automotive Engineering based on Augmented Reality. Proceedings of the ICEE and ICEER 2009 International Conference on Engineering Education & Research, Korea, (2009).

http://robot.kut.ac.kr/papers/DeveEduVirtual. pdf

- 13. Jochim, S., Augmented Reality in Modern Education <u>http://augmentedrealitydevelopmentlab.com/</u><u>wp-</u> <u>content/uploads/2010/08/ARDLArticle8.5-</u> <u>11Small.pdf</u>
- Blalock, J., Carringer, J.: Augmented Reality Applications for Environmental Designers. In E. Pearson & P. Bohman (Eds.), Proceedings of World Conference on Educational Multimedia, Hypermedia and Telecommunications, pp. 2757--2762. Chesapeake, VA: AACE. (2006).
- Dix, J., Finlay, J., Abowd, D., Beale, R.: Human-Computer Interaction. Third Edition, Pearson: Prentice Hall Europe, (2004).
- 16. Valenzuela, D., Shrivastava, P.: Interview as a Method for Qualitative Research. Presentation <u>http://www.public.asu.edu/~kroel/www500/</u> <u>Interview%20Fri.pdf</u>
- 17. Thomas, W.: A Review of Research on Project Based Learning. March, (2000). <u>http://www.bobpearlman.org/BestPractices/</u> <u>PBL_Research.pdf</u>
- Shtereva, K., Ivanova, M., Raykov, P.: Project Based Learning in Microelectronics: Utilizing ICAPP. Interactive Computer Aided Learning Conference, 23 - 25 September Villach, Austria, (2009).