Ita. J. Sports Reh. Po.

Italian Journal of Sports Rehabilitation and Posturology




Open Access Journal - ISSN 2385-1988 [online] - IBSN 007-111-19-55





Italian Journal of Sports Rehabilitation and Posturology Jurnal of Sports Rehabilitation and Posturology



Editor in Chief : Rosario D'Onofrio Volume : 2/2015 Issue: 4 Page: 342 - 441 Years : 2 Publication Start Year : 2014 Country of Publication: Italy Title Abbreviation: Ita J Sports Reh Po Language : Italian/ English Publication Type(s) : No Periodical Access Journal : Free (Only Members) Digital Identifier : Digital Object Identifier System (DOI) ISSN: 2385-1988 [Online] /BSN: 007-111-19-55 ISI Impact Factor: None Index : Open Academic Journals Index (OAJI) Website : www.italianjournalsportsrehabilitation.com Info : info@italianjournalsportsrehabilitation.com

Italian Journal of Sports Rehabilitation and Posturology



an Journal of Sports Rehabilitation and Posturology



Cari Colleghi, Cari Lettori

Accolgo con molto piacere, l'invito dell'Editor di scrivere questa prefazione al numero 4 dell'Italian Journal of Sports Rehabilitation and Posturology.

Devo affermare come con la conclusione dei campionati di calcio arriva, come sempre, per noi Medici del calcio, il momento di fare un bilancio, Clinico, con particolar attenzione al quadro epidemiologico degli infortuni riscontrati in questa stagione sportiva 2014-2015, nel campionato Italiano. Osservando i dati statistici, non si può certo affermare che sia stata una stagione "vincente", in quanto caratterizzata da troppi infortuni. Questi confermano, però, il trend degli ultimi anni. Tuttavia rimandando ad un altro

momento e ad altra sede, l'analisi clinico/epidemiologica magari al prossimo Congresso L.A.M.I.CA. quello che ha suscitato, in me una riflessione è la diatriba tra l'allenatore del Bayer Monaco, Pep Guardiola e il medico della squadra, quel Prof. Muller-Wohlfahrt, oggi, considerato una Evidenza Scientifica in Germania . All'indomani della sconfitta contro il Porto, il Prof Prof. Muller-Wohlfahrt è stato tacciato di essere il principale responsabile dei risultati negativi della Squadra Tedesca. La risposta a questa accusa ,sono state, da grande professionista e uomo di scienza, le immediate dimissioni del Prof. Muller-Wohlfahrt e del suo Staff. Con stupore ho constatato come questa notizia sia scivolata via, silenziosamente, senza provocare quei simpatici dibattiti e tavole rotonde che pure non mancano nel mondo del calcio. Così che la mente mi ha riportato agli anni 80/90 ad un articolo pubblicato su "Stampa Sera" dal giornalista Pier Carlo Alfonsetti che in sostanza definiva i medici: le ultime "ruote del calcio". Sono trascorsi molti anni, il calcio è cambiato molto, evolvendosi sia dal punto di vista tecnico che di business, ma ahime' per quanto riguarda la figura del medico sociale le problematiche sono rimaste identiche, assumendo forse solo una dimensione più ... Europea. !? Chiudo questa mia riflessione riportando la notizia della promozione del Teramo Calcio nella serie B. Al di là dell'impresa sportiva della squadra, che pure merita di essere sottolineata essendo la prima volta che si affacciano al campionato cadetto, la mia soddisfazione sta nel fatto che lo stadio di calcio del Teramo è l'unico stadio, nel calcio professionistico, intitolato alla memoria del suo Medico Sociale "Dott. Gaetano Bonolis" che per tanti anni è stato Segretario e figura di riferimento per tutti noi della L.A.M.I.CA. Quindi complimenti ed un augurio al Teramo Calcio.

Nel salutarvi vi auguro Buone Vacanze

Dr. Pasquale Tamburrino Segretario L.A.M.I.CA.






Table of Contents

Ita. J. Sports Reh. Po.

Italian Journal of Sports Rehabilitation and Posturology

Ita. J. Sports Reh. Po. 2015 ; Vol. 2 ; 4 ; 342 - 441

Editorial

Joseph A. Giandonato, Victor M. Tringali **Making the Case for Exercise and Fitness Professionals Leading Wellness Programs.** Ita J Sports Reh Po 2015; 2; 4; 342 - 344; doi: 10.17385/ItaJSRP.015.3006 ISSN 2385-1988 [online] - IBSN 007-111-19-55

Articles

Rosario D'Onofrio, Stefano Bruno Indagine Epidemiologica delle Lesioni Muscolari nel Calcio. Analisi Retroattiva delle Letteratura . Ita J Sports Reh Po 2015; 2; 4 ; 345 - 367 ; doi : 10.17385/ItaJSRP.015.3007 ISSN 2385-1988 [online] - IBSN 007-111-19-55

Nikos Apostolopoulos, George S. Metsios Jack Taunton, Yiannis Koutedakis, Matthew Wyon Acute Inflammation Response to Stretching : a Randomised Trial. Ita J Sports Reh Po 2015; 2; 4 ; 368 - 381 ; doi: 10.17385/ItaJSRP.015.3008 ISSN 2385-1988 [online] - IBSN 007-111-19-55

Francis Osei, Rosario D'Onofrio, M. Omoniyi Moses **Kibler's Test as a Functional Pre-Physical Examination Asymmetries of the Scapula in Overhead Game Athletes. A Field Test.** Ita J Sports Reh Po 2015; 2; 4 ; 382 - 396 ; doi : 10.17385/ItaJSRP.015.3009 ISSN 2385-1988 [online] - IBSN 007-111-19-55

Massimo Armeni, Claudio Civitillo

Osteopathic Manipulative Treatment combined with Body Composition Analysis and Caloric Balance improves Pain and Performance in an Amateur Cyclist suffering from Chronic Neck-Pain. A Case-Report. Ita J Sports Reh Po 2015; 2; 4; 397 - 405; doi: 10.17385/ItaJSRP.015.3010 ISSN 2385-1988 [online] - IBSN 007-111-19-55

Brief Communications


Pasquale Tamburrino, Rosario D'Onofrio , Agostino Tucciarone Ankle Sprains in Professional Soccer Players. Isokinetic Strenght of Evertors and Invertors Muscles after Ankle Sprains Treated With Two Different Dynamic Protection . Ita J Sports Reh Po 2015 ; 2; 4 ; 406 - 412 ; doi : 10.17385/ItaJSRP.015.3011 ISSN 2385-1988 [online] - IBSN 007-111-19-55

Milan Nilendra Perera

Assessment of Osgood Disease among Teenager Footballers in Negombo, Srilanka. Ita J Sports Reh Po 2015; 2; 4 ; 413 - 419; doi :10.17385/ItaJSRP.015.3012 ISSN 2385-1988 [online] - IBSN 007-111-19-55

Robert Flowers **Sacral Stress Fracture in an Adolescent Dancer.** Ita J Sports Reh Po 2015 ; 2; 4 ; 420 - 428; doi : 10.17385/ItaJSRP.015.3013 *ISSN 2385-1988 [online]* - IBSN 007-111-19-55

Joseph A. Giandonato, Victor M. Tringali, Christopher D. Policastro **Evaluative Analysis of Interventive and Preventative Physical Activity Initiatives within Occupational Environments.** Ita J Sports Reh Po 2015 ; 2; 4 ; 429 - 441; doi : 10.17385/ItaJSRP.015.3014 *ISSN 2385-1988 [online]* - IBSN 007-111-19-55



Ita. J. Sports Reh. Po.

Italian Journal of Sports Rehabilitation and Posturology

Abstract

Ita. J. Sports Reh. Po. 2015 ; Vol. 2 ; 4 ; 342 - 412

Abstract



R. D'Onofrio, S. Bruno - Indagine epidemiologica delle lesioni muscolari nel calcio. Analisi retroattiva delle letteratura .; Ita J Sports Reh Po 2015; 2; 4 ; 345- 367 ; doi : 10.17385/ItaJSRP.015.3007 ; ISSN 2385-1988 [online] ; IBSN 007-111-19-55



Il calcio è considerato lo sport più popolare del mondo essendo praticato da almeno 200 milioni di atleti e da 21 milioni di calciatrici, registrate alla Fèdèration l'Internationale de Football Association (FIFA). Gli eventi lesivi sono un evento avverso, importante, spesso estremamente invalidante, per la carriera di un giocatore di calcio. Le lesioni muscolari sono molto comuni nel calcio, che rappresentano fino al 37% di tutte le lesioni per assenza dall'attività agonistica I risultati delle ricerche sulle evidenze scientifiche evidenziate nella letteratura dipendono dal concetto di definizione della lesione, dalle caratteristiche dei giocatori e dall'obbiettivo della ricerca ¹⁶ I problemi metodologici associati alla ricerca delle lesioni sportive sono stati descritti ed evidenziati da Finch, ⁵⁸, Dvorak^{59,60} e da Noyes.⁶¹. Studi epidemiologici, internazionali, sui giocatori di calcio, hanno identificato un livello di incidenza delle lesioni pari al 10-35 per 1000 ore di gioco. ⁶⁴ La maggior parte delle lesioni si verificano all'arto inferiore, in particolare il 61.2% a carico del ginocchio e della caviglia² . Oltre 1/4 degli infortuni nel calcio sono rappresentati da lesioni muscolo scheletriche, principalmente localizzate nel quadricipite (14%), nei muscoli ischio-crurali (28%) e negli adduttori (8%).^{3,4,} Asymmetries/dysbalances" nel rapporto funzionale quadricipite/ischio crurali dimostrano un significativo impatto sull'incidenza delle lesioni. La prevenzione e riabilitazione delle lesioni degli ischio crurali dovrebbe essere parte di un approccio, interdisciplinare, sistematico basato sulle evidenze proposte e validate dalla letteratura scientifica.

Italian Journal of Sports Rehabilitation and Posturology

<u>Abstract</u>



N. Apostolopoulos, G. S.Metsios, J. Taunton, Y.Koutedakis, and M. Wyon - Acute Inflammation Response to Stretching : a Randomised Trial.; Ita J Sports Reh Po 2015; 2; 4; 368 - 381; doi 10.17385/ItaJSRP.015.3008 ISSN 2385-1988 [online]; IBSN 007-111-19-55

Background: The aim of the study was to examine the effects of an intense stretch on selected serum-based muscle inflammation biomarkers. **Methods:** A randomised within-subject crossover trial was conducted with 12 healthy recreationally active males (age: 29 ± 4.33 yrs, mass: 79.3 ± 8.78 kg, height: 1.76 ± 0.06 m) participating in both an intense stretching and control intervention. During the stretch intervention the hamstrings, gluteals and quadriceps were exposed to an intense stretch by the same therapist, in order to standardise the stretch intensity for all participants. The stretch was maintained at a level rated as discomfort and/or mild pain with use of a numerical rating scale (NRS). Each muscle group was stretched for 3×60 seconds for both sides of the body equating to a total of 18 minutes. During the control intervention, participants rested for an equivalent amount of time. A 5ml blood sample was collected pre-, immediately post, and at 24h post for both conditions to assess the levels of interleukin (IL)-6, interleukin (IL)-16, tumour necrosis factor (TNF)- α , and high sensitivity *C*-reactive protein (hsCRP). Participants provided information about their level of muscle soreness 24, 48, and 72h post treatment, using a numeric rating scale. **Results:** hsCRP increased significantly at 24h compared to control and immediate post stretch intervention, for time (p=0.005), and time x condition (p=0.006). No significance was observed for IL-6, IL-16 or TNF- α (p>0.05). **Conclusion:** It is observed that intense stretching may lead to an acute inflammatory response supported by the significant increase in hsCRP.

Italian Journal of Sports Rehabilitation and Posturology

Abstract





Asymmetries of the Scapula in Overhead Game Athletes . A Field Test. ; Ita J Sports Reh Po 2015; 2; 4 ; 382 - 396 ; doi : 10.17385/ItaJSRP.015.3009 ; ISSN 2385-1988 [online] ; IBSN 007-111-19-55 Analysis and study of the posture of athlete is one of the most important aspects of evaluation during preseason. In overhead athletes, assessing the functionality of the scapula is one of the most important and interesting observations in postural manner. Postural asymmetries frequently remains as dysfunctional abnormalities that correlate with increase in risk factors for disease in the shoulder of athletes who involvein overhead sports.These asymmetries scapular posture are more pronounced in the upper limbs dominant for

F. Osei, R. D'Onofrio and M. Omoniyi Moses - Kibler's Test as a Functional Pre-Physical Examination

their repetitiveness gestural in game play. Test of static and dynamic evaluation have been presented in the literature to classify the presence of dyskinesia'sscapular between the Kibler's test (lateral scapular slide test, LSST) that evaluates the postural modulation of the scapula in static positions clinically. Through this test, asymmetries side to side above the measurement of 1.5 cm may be classifiable as scapular dyskinesia after fifteen minutes of assessment on the field. We therefore recommend LSST to overhead game (volleyball) athletes' technical teams as a functional assessment field test for scapula. It is simple within 15 seconds, repeatable and capable of detecting any scapular dysfunction in asymptomatic volleyball athletes.

Italian Journal of Sports Rehabilitation and Posturology

Abstract



M. Armeni, C. Civitillo - Osteopathic Manipulative Treatment combined with Body Composition Analysis and Caloric Balance improves Pain and Performance in an Amateur Cyclist suffering from Chronic Neck-Pain. A Case-Report.; Ita J Sports Reh Po 2015; 2; 4; 397 - 405; doi: 10.17385/ItaJSRP.015.3010 ISSN 2385-1988 [online]; IBSN 007-111-19-55

Introduction: This Case-Report analyses the potential efficacy of the Osteopathic Manipulative Treatment (OMT) combined with caloric balance in an amateur cyclist, both in relation to pain onset and perception, and performance enhancement. Following an accurate analysis of the literature through the main biomedical data banks, the authors did not find previous studies focusing on these specific parameters in the case of amateur cyclists. Case description: This case is about Mr. M. M., an amateur cyclist with chronic Neck-Pain, severe anxiety, overweight, low energy and poor performance. The authors carried out an osteopathic evaluation together with a multicompartmental body composition analysis and caloric balance, and administered specific measuring scales. The primary composite outcome was identified by the Rate of Perceived Exertion (BORG/RPE) and the Visual Analogue Scale (VAS). The Hamilton Anxiety Rating (HAMg-A) and Post-Race Heart Rate reduction identified the secondary outcomes. Results: After 4 test-based OMT sessions and the adjustment of the daily calorie intake, at 60 day follow-up, the subject did not show any cervical pain; anxiety was significantly reduced, the body composition analysis showed a significant decrease of fat mass and performance improved significantly. Conclusions: This Case-Report shows that continuous benefits can be obtained with a multifactorial approach, both in amateur and professional athletes. The authors hope that the originality of this study might stimulate other researchers to focus on these issues with a larger cohort.

Italian Journal of Sports Rehabilitation and Posturology

Italian Journal of Sports Rehabilitation and Posturology

Abstract



P.Tamburrino, R. D'Onofrio, A. Tucciarone - **Ankle Sprains in Professional Soccer Players. Isokinetic Strenght of Evertors and Invertors Muscles after Ankle Sprains Treated With Two Different Dynamic Protection.** Ita J Sports Reh Po 2015 ; 2; 4 ; 406 - 412 ; doi : 10.17385/ItaJSRP.015.3011 ; *ISSN 2385-1988 [online]* ; IBSN 007-111-19-55

Purpose: The aim of this study was to investigate the effects of two forms of immobilization in ankle sprains on the strength of evertor and invertor muscles, in order to draw up a rational training plan, designed to speed up the athlete's return to competitive sport. Methods: A total of 18 soccer players (average height 1.76 ± 0.05 - average age 24.5 ± 3.5 - average weight 66.3 ± 8.1), with a second degree ankle sprain, were treated with two different therapeutic strategies: 1) group A, with Aircast Air-Stirrup Ankle Brace functional support (9) male soccer players - average height 1.80 \pm 0.05 - average age 24.7 \pm 3.3 years - weight 75.6 \pm 5.7) and 2) group B, with taping (9 soccer players, 7 men and 2 women - average height 1.73 \pm 0.04 - average age 24.2 \pm 3.9 years - weight 66 ± 7.7). All athletes were tested 30 days after injury; Lido Active isokinetic system was used to monitor peak torque, total work, average power of ankle evertors and invertors. Results: The findings of our study contribute to state that the strength of ankle invertors and evertors, tested at angular speeds of 30°, 60°, 90° and 120° sec., is significantly higher in group A than in group B, in all reference parameters, with a higher index in the peak torque and in the movement of inversion, at all angular velocities tested. Conclusions: Adopting a "dynamic and functional project" allowed us not only to safeguard the biological tissue healing process, but also to keep very good levels of evertor/invertor muscle strength. All this will allow us to develop a rational program of training, drawn up on the basis of individual characteristics and in relation to injury time in the season.

Italian Journal of Sports Rehabilitation and Posturology

<u>Abstract</u>



P.M.N. Perera Assessment of Osgood Disease among Teenager Footballers in Negombo, Srilanka Ita J Sports Reh Po 2015; 2; 4 ; 413 - 419; doi : 10.17385/ItaJSRP.015.3012 ISSN 2385-1988 [online] IBSN 007-111-19-55

Football is an upcoming game in Negombo, Srilanka among teenage sportsmen. A descriptive crosssectional study was carried out and data were gathered from 224 number of randomly selected football players(male) Interviews were conducted among 224 football players and 45 (20.8%) of them have been sufferings from Osgood disease. They have been following Ayurvedic treatments, Western medicine and Conservative management (Self-care). Its percentages were respectively 28.8%, 55.5% and 13.3%. Among players who have followed Western medicine, 76% of them have consulted doctors and balances 24% have consulted physiotherapists. Among injurers, 8.8% were between 12yrs to 13yrs. 71.8% were between 14yrs to 15yrs. 17.7% were between 16yrs and 17yrs. 2.2% were between 18yrs and 19yrs. It was understood that the most injured age group was 14yrs to 15yrs. Also, it was noted that they were not aware of the importance of physiotherapy at all (Only 13.3% of the sample have consulted physiotherapists solely.

Italian Journal of Sports Rehabilitation and Posturology

Italian Journal of Sports Rehabilitation and Posturology

Abstract



R. Flowers Sacral Stress Fracture in an Adolescent Dancer Ita J Sports Reh Po 2015 ; 2; 4 ; 420 - 428; doi 10.17385/ItaJSRP.015.3013 *ISSN 2385-1988 [online]* - IBSN 007-111-19-55

Sacral stress fractures are a fairly uncommon injury that if gone undiagnosed can cause significant morbidity. The incidence is not well known and is thought to be underreported, due to vague symptoms that can mimic other more common injuries, such as muscle strains and sciatica. The following case outlines an adolescent female with a less common presentation of a sacral stress fracture and a slow progressive return to activity. This article will also present a brief review of the literature focusing on the pathophysiology, presenting symptoms, diagnosis, treatment, and expected length of recovery for sacral stress fractures. Although this injury is uncommon, it often presents with common symptoms, and the clinician should not overlook it as a possible diagnosis.

Abstract



J. A. Giandonato, V. M. Tringali, C. D. Policastro **Evaluative Analysis of Interventive and Preventative Physical Activity Initiatives within Occupational Environments** Ita J Sports Reh Po 2015 ; 2; 4 ; 429 - 441; doi : 10.17385/ItaJSRP.015.3014 *ISSN 2385-1988 [online]* - IBSN 007-111-19-55

This summative literature review examines the establishment and efficacy of multiple strategies aimed to improve an assortment of metrics associated with occupational performance, musculoskeletal and metabolic health, psychosocial domain, and longevity. The role of physical activity based interventions and prevention programs will be emphasized, as will outcomes and suggested actionable strategies emanating from a theoretical amalgamation of public health, exercise science, and human resource management.



Official Journal of the :

Ita. J. Sports Reh. Po.
Ita. J. Sports Reh. Po.
Ita. J. Sports Reh. Po.
Ita. J. Sports Reh. Po.

Italian Scientific Society of Rehabilitation and Posturology of the Sports Italian Football Medical Association Italian kinesiological Taping Association

Italian Group for Evidence Based Sport Osteopathy



ISSN 2385 -1988 [online]





J. A. Giandonato, V. M. Tringali, **Making the Case for Exercise and Fitness Professionals Leading Wellness Programs** Ita J Sports Reh Po 2015 ; 2; 4 ; 342 -344 ; doi : 10.17385/ItaJSRP.015.3006 *ISSN 2385-1988 [online]* - IBSN 007-111-19-55

Editorial

Ita. J. Sports Reh. Po.

Italian Journal of Sports Rehabilitation and Posturology

Making the Case for Exercise and Fitness Professionals Leading Wellness Programs

Authors : Joseph A. Giandonato, and Victor M. Tringali

Technological advances in conjunction with a reduction in laborious occupational demands have significantly contributed to escalating obesity rates in the United States throughout the past half century. According to Centers for Disease Control and Prevention estimates, the percentage of obese Americans has ballooned from 13% in 1962 to 35.7% in 2008². Sedentary behaviors and physical inactivity are correlative with increased rates of cardiovascular disease diagnose and stroke, which mark the two of the most prevalent causes of death within the US. In response to the resounding, yet largely preventable public health crises, legislators and organizations scramble to enact strategic measures to mitigate economic impact.

Spearheading the effort to engender healthy behaviors among working Americans, organizations have begun implementing wellness programs. The creation and implementation of wellness programs, which are defined as employer directed initiatives aimed at improving the health and well-being of employees ⁵, and in some instances, their dependents, and communities in which they reside, are rationalized through widely documented benefits, including: increased productivity, improved morale, reduced absenteeism, and curtailing organizational healthcare premiums, compensation and disability claims, and direct medical costs¹. Wellness programs have also been purported to augment employee retention and recruitment efforts ¹.

Professionals hailing from medical, allied health, and public health and policy realms are often

J. A. Giandonato - Italian Journal of Sports Rehabilitation and Posturology 2015 ; 2; 4 ; 342 -344 doi : 10.17385/ItaJSRP.015.3006 ; ISSN 2385-1988 [online] - IBSN 007-111-19-55



J. A. Giandonato, V. M. Tringali, **Making the Case for Exercise and Fitness Professionals Leading Wellness Programs** Ita J Sports Reh Po 2015; 2; 4; 342 -344; doi: 10.17385/ItaJSRP.015.3006 *ISSN 2385-1988 [online]* - IBSN 007-111-19-55

commissioned by firms to lead wellness programs. While professionals arising from each sect encompass distinct attributes and in certain scenarios, the capacity to practice with professional licensure, individuals possessing a background in exercise science are best suited to handle the dual role of administrator and practitioner of health education and disease prevention. Academic programs in exercise science at the undergraduate and graduate levels cover an immense breadth of subject matter, often including electives in education, management, and statistics in conjunction with traditional coursework in physiology, biomechanics, and nutrition. When coupled with a background in fitness training or coaching, those in possession of sound theoretical exercise science acumen will prove adroit in their provision of actionable strategies, thus enhancing constituency engagement, a key determinant in the success of wellness programs.

Literature has suggested that wellness programs consisting of physical activity demonstrated improvements in health related quality of life, reduced absenteeism ³, and attendant improvements in multiple biomarkers, including streamlined insulin control⁴, decreased body fat percentage and serum cholesterol concentrations ⁷. The establishment of physical activity as a vital tenet within a wellness program may prove efficacious among employees, as many workers remain sedentary for a disproportionate amount of their work hours ⁶.

Based on the aforementioned inferences in conjunction with a combined four decades of experience in the wellness and fitness industries, it is our communal assertion that degreed exercise and fitness professionals are worthy of consideration in leading wellness programs.

In good health and happiness,



Joseph A. Giandonato, MBA, MSc, CSCS Drexel University - International Associate Board Member, Ita J Sports Reh Po



Victor M. Tringali, MSc, CSCS Drexel University - International Associate Board Member , Ita J Sports Reh Po

> J. A. Giandonato - Italian Journal of Sports Rehabilitation and Posturology 2015 ; 2; 4 ; 342 -344 doi: 10.17385/ItaJSRP.015.3006 ; ISSN 2385-1988 [online] - IBSN 007-111-19-55



J. A. Giandonato, V. M. Tringali, **Making the Case for Exercise and Fitness Professionals Leading Wellness Programs** Ita J Sports Reh Po 2015 ; 2; 4 ; 342 -344 ; doi : 10.17385/ItaJSRP.015.3006 *ISSN 2385-1988 [online]* - IBSN 007-111-19-55

References

- 1. Berry, L.L., Mirabito, A.M., & Baun, W.B. (2010). *What's the hard return on employee wellness programs?* Boston, MA: Harvard Business Review. Retrieved from http://hbr.org/2010/12/whats-the-hard-return-onemployee-wellness-programs/ar/1
- 2. Centers for Disease Control and Prevention. (2010). *Table 71: overweight, obesity, and healthy weight among persons 20 years of age and over, by selected characteristics: United States, selected years 1960-1962 through 2005-2008.* Retrieved from http://www.cdc.gov/nchs/data/hus/2010/071.pdf
- 3. Edries, N., Jelsma, J. & Maart, S. (2013). The impact of an employee wellness programme in clothing/textile manufacturing companies: a randomized controlled trial. *BMC Public Health*, 13, 25.
- 4. Kramer, M.K., Molenaar, D.M., Arena, V.C., Vendetti, E.M., Meehan, R.J., Miller, R.G., Vanderwood, K.K., Eaglehouse, Y., & Kriska, A.M. (2015). Improving employee health: evaluation of a worksite lifestyle change program to decrease risk factors for diabetes and cardiovascular disease. *Journal of Occupational and Environmental Medicine*, 57, 284-291.
- 5. Mujtaba, B.G. & Cavico, F.J. (2013). Corporate wellness programs: implementation challenges in the modern American workplace. *International Journal of Health Policy and Management*, 1, 193-199.
- 6. Parry, S. & Straker, L. (2013). The contribution of office work to sedentary behavior associated risk. *BMC Public Health*, 13, 296.
- 7. Proper, K.L., Hildenbrandt, V.H., Van der Beek, A.J., Twisk, J.W., & Van Mechelen, W. (2003). Effect of individual counseling on physical activity fitness and health: a randomized controlled trial in a workplace setting. *American Journal of Preventative Medicine*, 24, 218-226.



J. A. Giandonato - Italian Journal of Sports Rehabilitation and Posturology 2015 ; 2; 4 ; 342 -344 doi : 10.17385/ItaJSRP.015.3006 ; ISSN 2385-1988 [online] - IBSN 007-111-19-55



Assessment of Osgood Disease among Teenager Footballers in Negombo, Srilanka Ita J Sports Reh Po 2015; 2; 4 ; 413 - 419; doi :10.17385/ItaJSRP.015.3012 ISSN 2385-1988 [online] - IBSN 007-111-19-55

Ita. J. Sports Reh. Po.

Italian Journal of Sports Rehabilitation and Posturology

Assessment of Osgood Disease among Teenager Footballers in Negombo, Srilanka

Author: Milan Nilendra Perera

Physiotherapist, International Institute of Health Sciences (IIHS , Sri Lanka

Abstract

413

Football is an upcoming game in Negombo, Srilanka among teenage sportsmen. A descriptive crosssectional study was carried out and data were gathered from 224 number of randomly selected football players(male) Interviews were conducted among 224 football players and 45 (20.8%) of them have been sufferings from Osgood disease. They have been following Ayurvedic treatments, Western medicine and Conservative management (Self-care). Its percentages were respectively 28.8%, 55.5% and 13.3%. Among players who have followed Western medicine, 76% of them have consulted doctors and balances 24% have consulted physiotherapists. Among injurers, 8.8% were between 12yrs to 13yrs. 71.8% were between 14yrs to 15yrs. 17.7% were between 16yrs and 17yrs. 2.2% were between 18yrs and 19yrs.It was understood that the most injured age group was 14yrs to 15yrs. Also, it was noted that they were not aware of the importance of physiotherapy at all (Only 13.3% of the sample have consulted physiotherapists solely.

Keywords : Osgood disease, Osgood – Schlatter , Football Srilanka

P.M.N. Perera - Italian Journal of Sports Rehabilitation and Posturology 2015 ;2 ;4 ; 413 - 419 doi: 10.17385/ItaJSRP.015.3012- ISSN 2385-1988 [online] - IBSN 007-111-19-55



Assessment of Osgood Disease among Teenager Footballers in Negombo, Srilanka Ita J Sports Reh Po 2015; 2; 4 ; 413 - 419; doi :10.17385/ItaJSRP.015.3012 ISSN 2385-1988 [online] - IBSN 007-111-19-55

Introduction

Football is an upcoming game in Negombo, Srilanka among teenage sportsmen. Many players are exposed to the Osgood disease due to their puberty^{1,2,3}. They tend to follow different kinds of treatments such as Ayurvedic, Western medicine and etc. Because of the disease, many players suffer upon their football career or they just tend to give up.^{4,5}

Method

A descriptive cross-sectional study was carried out and data were gathered from 224 number of randomly selected football players (male). The sample was selected proportionately from six leading schools in Negombo, Western province Srilanka. Within schools, the quotas were selected using convenience sampling. Data were gathered by interviewer administered questionnaire.

Results

Interviews were conducted among 224 football players and 45 (20.8%) of them have been sufferings from the Osgood disease. They have been following Ayurvedic treatments, Western medicine and Conservative management (Self-care). Its percentages were respectively 28.8%, 55.5% and 13.3%. Among players who have followed Western medicine, 76% of them have consulted doctors and balances 24% have consulted physiotherapists.

In order to manage Osgood disease of players, they have been prescribed with Diclofenac Medications, and they were guided to use bandages by doctors. Further, 21% of players have been referred towards physiotherapists by the doctors. And all physiotherapists have followed Cryotherapy and Kinesio taping methods.

Among injurers, 8.8% were between 12yrs to 13yrs. 71.8% were between 14yrs to 15yrs. 17.7% were between 16yrs and 17yrs. 2.2% were between 18yrs and 19yrs.

All injured players hadn't had even the basic knowledge of the disease.

Discussion

It is clearly seen that nearly 80% of football players had not been suffering from Osgood Disease. However about 20% players were suffering from this injury. So more studies should be carried out on these players.(Figure 1)

When given data is studied, certain observation can be made. Initially, the highest suffering rate was showing age (14-15) age category. It is a very significant fact from this bar chart. More than 70% of players had been exposed to Osgood disease. Further, second highest injury rate (17.7%) was recorded from (16-17) age group while (12-13) age group reached about 9%. Moreover, another interesting fact was least figure showed (18-19) age group. It was about 2%. (Figure 2.)

Ha J. Sports Reh. Po Marrier Mar

P.M.N. Perera

Assessment of Osgood Disease among Teenager Footballers in Negombo, Srilanka Ita J Sports Reh Po 2015; 2; 4 ; 413 - 419; doi :10.17385/ItaJSRP.015.3012 ISSN 2385-1988 [online] - IBSN 007-111-19-55

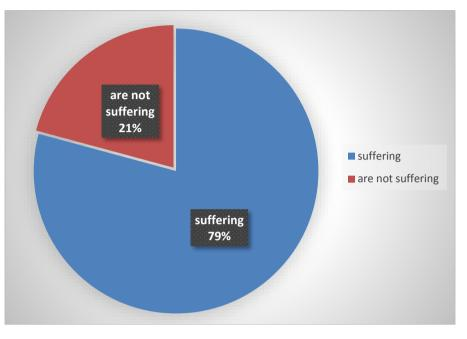


Figure 1. Percentages of suffering rate among teenage footballers

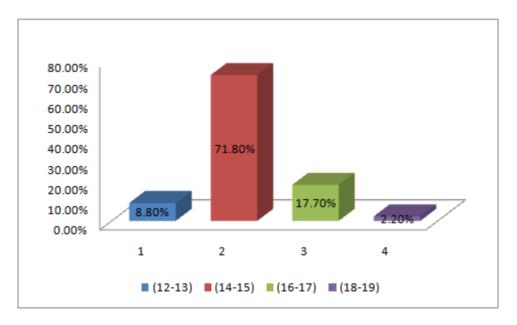


Figure 2. Relationship between age and Osgood - Disease

Thus, it can be mentioned as a conclusion that age 14-15 years players have more risk to get the Osgood disease while age 18-19 players have very rare chance to get this injury.

P.M.N. Perera - Italian Journal of Sports Rehabilitation and Posturology 2015 ;2 ;4 ; 413 - 419 doi : 10.17385/ItaJSRP.015.3012- ISSN 2385-1988 [online] - IBSN 007-111-19-55



Assessment of Osgood Disease among Teenager Footballers in Negombo, Srilanka Ita J Sports Reh Po 2015; 2; 4 ; 413 - 419; doi :10.17385/ItaJSRP.015.3012 ISSN 2385-1988 [online] - IBSN 007-111-19-55

Management of Osgood disease

416

According to data, most people preferred western medicine as treatments while about 30% of people were preferringAyuruwedic medicine as treatments. There were very few people (14%) who had preferred neither western medicine nor Ayuruveda medicine. Those people have managed to treat themselves by using simple medications such as Diclofenac creams, some pain relieving medications and so on.

Further, those people had not cared about their injury and had continued their playing by getting simple medications.

Rural areas in Sri Lanka, Ayuruvedic medicine is very popular among people but in suburbs it is not popular as in rural areas.

Negombo is a town which is developing a city in Sri Lanka. Even Negombo is a suburb area, 30% people there preferred Ayuruveic medicine. It was a bizarre feature from those data. When refer to 57% of players, they believed strongly on western medicine and consulted doctors and Physiotherapists.(Figure 3)

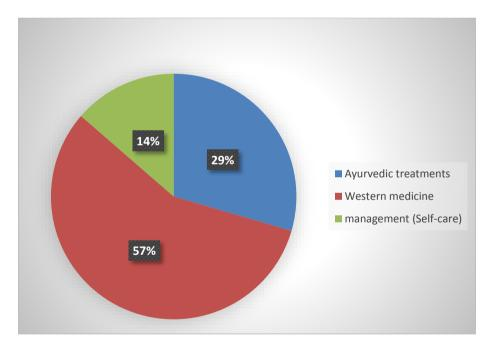


Figure 3. Management of Osgood disease



P.M.N. Perera Assessment of Osgood Disease among Teenager Footballers in Negombo, Srilanka Ita J Sports Reh Po 2015; 2; 4 ; 413 - 419; doi :10.17385/ItaJSRP.015.3012 ISSN 2385-1988 [online] - IBSN 007-111-19-55

Patients' preferences

417

Among the players who believed western medicine, 76% of players consulted Doctors (Figure 4). It was a very considerable percentage from those players. On the other hand, there were only few players who consulted Physiotherapists. It was a very significant factor and it reflects the awareness of Physiotherapy in Negombo area, Sri Lanka.

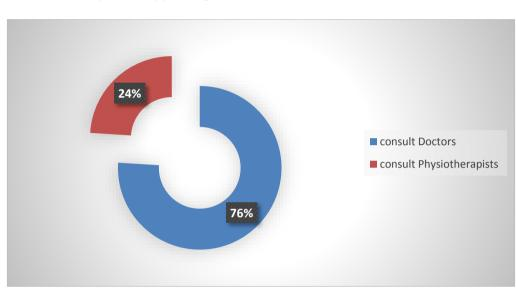



Figure 4 . Patients preferences of Doctors / Physiotherapists

Conclusion

It was understood that the most injured age group was 14yrs to 15yrs. Also, it was noted that they were not aware of the importance of physiotherapy at all (Only 13.3% of the sample have consulted physiotherapists solely.



Assessment of Osgood Disease among Teenager Footballers in Negombo, Srilanka Ita J Sports Reh Po 2015; 2; 4 ; 413 - 419; doi :10.17385/ItaJSRP.015.3012 ISSN 2385-1988 [online] - IBSN 007-111-19-55

Reference

- 1. Ogden, John A, Southwick. Wayne O,1976 'Osgood-Schlatter's Disease and Tibial Tuberosity Development ' Clinical orthopedic and related researches' Volume 116,no 1,pp 2-263
- Urho M. Kujala , Martti Kvist , Olli Heinonen, 1985 'Osgood-Schlatter's disease in adolescent athletes Retrospective study of incidence and duration' The American journal of Sports medicine, vol. 13 , no. 4 ; 236-241
- 3. M. Domingues, 2013 'Osgood Schlatter disease and youth football' Monten. J. Sports Sci. Med.volume 2,no 1,pp 23–27
- 4. Osgood Schlatter disease , Accessed 3rd of March 2015 <http://kidshealth.org/parent/general/aches/osgood.html>
- Osgood Schlatter disease , Accessed 3rd of March 2015
 http://www.sportsinjuryclinic.net/sport-injuries/knee-pain/osgood-schlatters-disease>



Assessment of Osgood Disease among Teenager Footballers in Negombo, Srilanka Ita J Sports Reh Po 2015; 2; 4 ; 413 - 419; doi :10.17385/ItaJSRP.015.3012 ISSN 2385-1988 [online] - IBSN 007-111-19-55

P.M.N. Perera




P.M.N. Perera - Italian Journal of Sports Rehabilitation and Posturology 2015 ;2 ;4 ; 413 - 419 doi : 10.17385/ItaJSRP.015.3012- ISSN 2385-1988 [online] - IBSN 007-111-19-55



Ita. J. Sports Reh. Po.

Italian Journal of Sports Rehabilitation and Posturology





Italian Journal of Sports Rehabilitation and Posturology ISSN 2385-1988 [online] - IBSN 007-111-19-55 Società Scientifica Italiana di Riabilitazione e Posturologia dello Sport C.F. 90060850592 Info mail : <u>info@italianjournalsportsrehabilitation.com</u> <u>http://www.italianjournalsportsrehabilitation.com/</u>