

STUDY OF PHYTOPLANKTON BIODIVERSITY IN PANVEL LAKES (VISHRALE, KRISHNALE AND DEWALE LAKE) AT DIST. – RAIGAD (MAHARASHTRA) INDIA

SHASHIKALA R. S. PRAJAPATI, ANITA S. JADHAV & USHA ANILKUMAR

ICLES MJ College Vashi, Navi Mumbai, Maharashtra, India

ABSTRACT

The present study is carried out during the period of February 2010 to January 2011 in order to investigate the seasonal diversity of phytoplankton in Panvel Lakes (Vishrale, Krishnale and Dewale Lake) by analyzing monthly variations. In all the three lakes 16 genera of phytoplankton were recorded. Out of which 7 generas belong to the Chlorophyceae, 04 generas belong to Bacillariophyceae and 05 generas belong to Myxophyceae. Among phytoplankton Chlorophyceae were dominant over others.

KEYWORDS: Biodiversity, Seasonal Variation, Panvel Lakes

INTRODUCTION

Biodiversity refers to variety of plants and animals in a particular ecosystem. Human induced activities pose serious threats to the biodiversity, which ultimately leads to environmental degradation. The knowledge about the biodiversity of lakes along with its present conservation status will help in the wise-use of these lakes, enabling in their sustainable utilization, for the benefit of humankind by maintenance of its natural properties. The most important step to prevent degradation of lake ecosystems is to maintain its biological integrity and health. The aim of the present investigation is to study the fluctuations of the phytoplankton abundance with respect to different seasons.

MATERIAL AND METHODS

The sampling on monthly basis was done for a period of one year, from the three lakes (Vishrale, Krishnale and Dewale) by plankton net (size 25), it was swept through sub surface and then collected organisms were transferred to 1 Lit capacity plastic bottles. Then sample collected was centrifuged to concentrate and made up to 100 ml after removing the surface water in the centrifuge tube and preserved with Lugol's iodine in 10:1 ratio i.e. 10 ml water sample : 1 ml Lugol's iodine (Trivedy and Goel, 1986).

RESULTS AND DISCUSSIONS

Phytoplankton studied in lakes, qualitatively and quantitatively belongs to three (Figure. 1) major groups which are as follows:

Chlorophyceae: Spirogyra spp., Zygnema spp., Ankistrodesmus spp., Pediastrum spp., Scenedesmus spp., Oedogonium spp., and Desmidium spp.

Bacillariophyceae: Nitzschia spp., Navicula spp., Melosira spp., and Diatoma spp.

Myxophyceae: Anabaena spp., Microcystis spp., Merismopedia spp., Spirulina spp., and Nostoc spp.

In all the three lakes 16 genera of phytoplankton were recorded. Out of which 7 generas belong to the Chlorophyceae, 04 generas to Bacillariophyceae and 05 generas to Myxophyceae. Seasonal fluctuation of total phytoplankton in all the three lakes is recorded in table (Table No. 1 & 2 and Figure 3 a, b & c).

IN VISHRALE LAKE

Pre - Monsoon: Seasonal value is 1842.25 ± 169.62 with variations in groups of phytoplankton during the season were recorded as Chlorophyceae (1129.5 \pm 22.36) 61% >Bacillariophyceae (410 \pm 89.92) 22% >Myxophyceae (312 \pm 78.85) 17%.

Monsoon: Seasonal value is 1589.75 ± 180.23 with variations in groups of phytoplankton during the season were recorded as Chlorophyceae (906.25 ±166.51) 60% >Bacillariophyceae (344.5 ±22.69) 23% >Myxophyceae (253 ±60.52) 17%

Post - Monsoon: Seasonal value is 2401.25 ± 234.72 with variations in groups of phytoplankton during the season were recorded as Chlorophyceae (206.75 \pm 169.17) 59% > Bacillariophyceae (493.75 \pm 66.53) 21% >Myxophyceae (481 \pm 83.87) 20%

IN KRISHNALE LAKE

Pre – **Monsoon:** Seasonal value is 871 \pm 153.46 with variations in groups of phytoplankton during the season recorded as Chlorophyceae (572 \pm 36.27) 66% >Bacillariophyceae (166.75 \pm 103.41) 19% >Myxophyceae (132.25 \pm 77.55) 15%

Monsoon: Seasonal value is 754.75 \pm 200.55 with variations in total phytoplankton group during the season recorded as Chlorophyceae (452.75 \pm 56.81) 60% >Bacillariophyceae (150.5 \pm 145.30) 24% >Myxophyceae (123.75 \pm 13.17) 16%

Post - Monsoon: Seasonal value is 1125 ± 268.66 with variations in total phytoplankton group during the season recorded as Chlorophyceae (725.25 ±187.19) 64% >Bacillariophyceae (195 ±56.05) 22% >Myxophyceae (156.25 ±50.27) 14%

IN DEWALE LAKE

Pre - Monsoon: Seasonal value is 1276.25 ± 122.62 with variations in total phytoplankton group during the season recorded as Chlorophyceae (825.5 \pm 74.63) 65% >Bacillariophyceae (221.5 \pm 30.57) 18% >Myxophyceae (214 \pm 40.10) 17%

Monsoon: Seasonal value is 1186.5 ± 237.39 with variations in total phytoplankton group during the season recorded as Chlorophyceae (739.5 ± 189.99) 62% >Bacillariophyceae (198.75 ± 86.38) 22% >Myxophyceae (187.5 ± 36.5) 16%

Post - Monsoon: Seasonal value is 1609.25 ± 409.35 with variations in total phytoplankton group during the season recorded as Chlorophyceae (1002.75 ±291.5) 63% >Bacillariophyceae (243.5 ±45.90) 21% >Myxophyceae (260.5 ±88.41) 16%.

In all the three lakes Chlorophyceae were dominant in comparison to Bacillariophyceae and Myxophyceae.

In all the three lakes seasonal dominance of phytoplankton is

Pre – Monsoon: Chlorophyceae >Bacillariophyceae >Myxophyceae.

Monsoon: Chlorophyceae >Bacillariophyceae >Myxophyceae.

Post – Monsoon: Chlorophyceae >Bacillariophyceae >Myxophyceae.

DISCUSSIONS

Chlorophyceae dominated over Bacillariophyceae as the second largest group in all the three lakes during the study period. Similar observations were recorded by (Sharma, 2010; Verma and Singh, 2010; Tiwari et al., 2001). Presence of Microcystis, Scenedesmus, Ankistrodesmus, are certain spp. which are pollution tolerant species clearly indicates organic pollution (Hutchinson, 1967; Palmer, 1969; Tiwari and Shukla, 2007; Tiwari and Chauhan, 2006; Fathi et al., 2009; Sharma et al., 2008; Senthilkumar and Sivakumar, 2008; Zafer, 1968).

Quantitatively seasonal fluctuation of total phytoplankton and group density were recorded maximum during post - monsoon season and minimum during monsoon season dominated by Chlorophyceae. Similar observations were made by (Tiwari and Chauhan, 2006; Singh et al., 2010; Dubey and Boswal, 2009; Lokhande and Shembekar, 2009; Jayabhaye, 2010; Kotadiya and Acharya, 2013; Kanagasabapathi and Rajan, 2010; Laskar and Gupta, 2009; Shiddamallayya and Pratima, 2011). Low temperature and low turbidity enhance the growth of green algae; maximum population of Chlorophyceae and Bacillariophyceae during winter may be due to high D.O. and nutrients as well as alkalinity (Tiwari and Chauhan, 2006). Chattopadhyay and Banerjee (2007) reported seasonal diversity is low during monsoon as lakes receive rainfall, resulting in enhanced concentrations of suspended solids, inorganic particles and dissolved organic matter, thereby adversely affecting seasonal abundance and phytoplanktons diversity. Species composition in phytoplankton did not show consistent dominance in all the three lakes.

The data revealed that different species appear at different times of the year and their abundance varies greatly from one another in all the three lakes. Compositions of phytoplanktons are affected by different environmental factors such as pH, light, temperature and nutrients (Ganie, et al., 2010; Buzzi, 2002).

REFERENCES

- 1. F. Buzzi, "Phytoplankton assemblages in two sub basins of Lake Como", J. Limnol., (117-128) 61, 2002.
- 2. C. Chattopadhyay, et al., "Temporal changes in environmental characteristics and diversity of net phytoplankton in a freshwater lake", *Turk J. Bot.*, (287-296) 31, 2007.
- S. Dubey et al., "Diatoms tolerating industrial waters of south Kanpur", *Indian Journal of Botanical Society*, 88(3&4), (103 -107) 88 (3&4), 2009.
- 4. A A. Fathi, et al., "Water Quality and Planktonic Communities in Al-Khadoud Spring, Al-Hassa, Saudi Arabia", *American Journal of Environmental Sciences*, (434-443) 5(3), 2009.
- S.U.Ganie, et al, "Phytoplankton studies of Hokarsar Wetland, Kashmir", J. Himalayan Ecol. Sustain. Dev. Vol.(157-167) – 5, 2010.

- 6. G. E. Hutchinson, "A Treatise on Limnology (ii) Introduction to lake biology and the limnoplankton", John Wiley and Sons, Inc. New York, London, 1967.
- 7. U.M. Jayabhaye, "Studies on Phytoplankton Diversity in Sawana Dam, Maharashtra, India", *International Research Journal*, (11-12) 2, 2010.
- V. Kanagasabapathi et al., "A preliminary survey of plankton in Irrukkangudi reservoir, Virudhunagar district, T.N., India", *Journal of Phytology*, (63-72) 2(3), 2010.
- 9. N.G. Kotadiya et al., "Comparative study of phytoplankton diversity in two freshwater body of rural area of Ahmedabad", *Int. J. of Life Sci. Leaflets*, (85-91) 4, 2013.
- H. S. Laskar et al., "Phytoplankton diversity and dynamics of Chatla floodplain lake, Barak Valley, Assam, North East India – A seasonal study", *Journal of Environmental Biology*, (1007-1012) – 30(6), 2009.
- 11. M. V. Lokhande et al., "Studies on Phytoplankton Diversity of Dhanegaon Reservoir, Dhanegaon, Dist. Osmanabad, Maharashtra", *International Research Journal*, (35-39) 2(7), 2009.
- 12. C.M.Palmer, "Composite rating of algae, tolerating organic pollution. British Phycology Bullettin, (78-92) 5, 1969.
- R. Senthilkumar et al., "Studies on phytoplankton diversity in response to abiotic factors in Veeranam lake in the Cuddalore district of Tamil Nadu", *Journal of Environmental Biology*, (747-752) – 29(5), 2008.
- 14. B.K.Sharma, "Phytoplankton diversity of two floodplain lakes (pats) of Manipur, northeastern India", *Journal of Threatened Taxa*, (1273-1281) 2(11), 2010.
- 15. R. Sharma et al., "Study of Limnology and Microbiology of Udaipur Lakes", *Proceedings of Taal 2007: The 1^{2th} World Lake Conference*, (1504-1408), 2008.
- 16. N. Shiddamallaya et al., "Seasonal Changes in Phytoplankton Community in Pappnash Pond, Bidar, Karnataka Along With Physico-Chemical Characteristics of Water", *Journal of Advances in Development research*, (186-190) 2(2), 2011.
- M. Singh et al., "Seasonal Diatom Variations with reference to physico-chemical Properties of Water of Mansagar Lake of Jaipur, Rajasthan", *Research journal of Agricultural Sciences*, (451-457) – 1(4), 2010.
- A Tiwari et al., "Seasonal phytoplanktonic diversity of Kithamlake, Agra", *Journal of Environmental Biology*, (35-38) – 27(1), 2006.
- D. Tiwariet al., "Algal biodiversity and trophic status of some temporary water bodies of Kampur", *Nat. Environ. Pollut. Technol.*, (85-90) – 6, 2007.
- 20. D. Tiwari et al., "Algal dynamics of river Ganga at Kanpur", Phycos., (45-51) 40(1/2), 2001.
- 21. R. K. Trivedy et al., "*Chemical and biological methods for water pollution studies*, Environmental Publication, Karad, Maharashtra", 1986.

Study of Phytoplankton Biodiversity in Panvel Lakes (Vishrale, Krishnale and Dewale Lake) at Dist. - Raigad (Maharashtra) India

- 22. R. Verma et al., "Seasonal Distribution of Phytoplankton in Laddia Dam in Sikar District of Rajasthan. Research Journal of Agricultural Sciences, (366-369) - 1(4), 2010.
- 23. A R. Zafar, "Certain aspects of distribution pattern of phytoplankton in the lake of Hyderabad", In: Proc. Sym. on Recent Advances in Tropical Ecology (Eds.: R. Mishra and B. Gopa), Varanasi, India, (368-375), 1968.

APPENDICES


Table 1: Seasonal Variation of Phytoplankton in the Three Lakes during 2010-2011

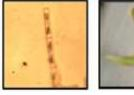
Lakes	Pre-Monsoon	Monsoon	Post-Monsoon
Vishrale Lake	1842.25 ± 169.62	1589.75±180.23	2401.25±234.72
Krishnale Lake	871±153.46	754.75±200.55	1125±268.66
Dewale Lake	1276.25±122.62	1186.5±237.39	1600.25±409.35


Table 2. Second	Variation in	Dhuton	lanlitana (7	Three		dumina	2010 2011
Table 2: Seasonal	variation m	гнуюр	ianktons C	эгоир ш	I mee I	Lakes	uuring	2010-2011

Seasons	Pre – Monsoon			Monsoon			Post – Monsoon		
Phytoplankton	Chlorophyceae	Bacillariophyceae	Myxophyceae	Chlorophyceae	Bacillariophyceae	Myxophyceae	Chlorophyceae	Bacillariophyceae	Myxophyceae
Vishrale lake	1129.25±22.36	401±89.92	312±78.85	906.25±166.51	348.5±22.69	253±60.52	1426.5±169.17	493.75±66.53	481±83.87
Krishnale lake	572±36.26	166.75±103.40	132.25±77.54	452.75±56.81	150.5±145.30	123.75±13.17	725.25±187.19	195±56.05	156.25±50.27
Dewale lake	825.5±74.63	221.25±30.57	214±40.10	739.5±189.99	198.75±86.38	187.75±36.5	1002.75±291.50	243.5±45.90	260.5±88.41

CHLOROPHYCEAE













Spirogyra Spp. Zygnema Spp. Ankistrodesmus Pediastrum Boryanum

Pediastrum Simplex

Pediastrum Simplex


Pediastrum Simplex







Simplex1





Scenedesmus Spp.



Scenedesmus Dimorphus




Scenedesmus **Ovalternus**



Scenedesmus Spp.

Scenedesmus Spp.





Costulatus var. Graevenitzii Quadricauda

Impact Factor(JCC): 1.4507 - This article can be downloaded from www.impactjournals.us

Pediastrum Pediatrum Spp. Pediastrum Pediastrum Spp. Pediastrum Spp.




Scenedesmus Spp.










Spp.



Scenedesmus Scenedemus Caudatus

Scenedesmus Spp.



Scenedesmus

Quadricauda





Scenedesmus Acuminatus

Scenedesmus Scenedesmus Spp.



Scenedesmus

Spp.



Oedogonium Spp.

Oedogonium Spp.

Figure 1: Phytoplanktons Found in the Lakes

Oedogonium Capillare




Desmid Spp.

BACILLARIOPHYCEAE



Navicula

Spp.





Navicula

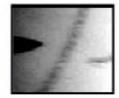
Spp.

Melosira

Spp.



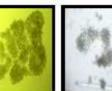
Aulacoseira Granulate



Melosira Spp.

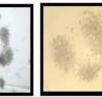
МУХОРНУСЕАЕ






Navicula

Spp.





Var. Angustissima (Melosira)







Anabaena Spp.

Microcystis Microcystis aeruginosa Spp.

Microcystis Spp.

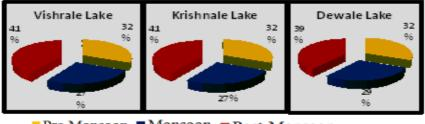
Mersimopedi apunctata

Spirulina Spp.

Nostoc Spp.



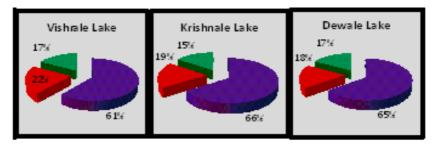
Figure 2: Seasonal Variation of Total Phytoplankton in the Three Lakes during 2010 - 2011



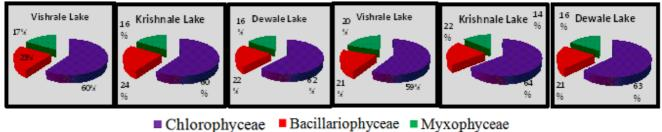
Pre-Monsoon Monsoon Post-Monsoon

(a) Pre - Monsoon

Study of Phytoplankton Biodiversity in Panvel Lakes (Vishrale, Krishnale and Dewale Lake) at Dist. - Raigad (Maharashtra) India



(b) Monsoon



(c) Post-Monsoon

Figure 3: Seasonal Variation Phytoplankton Diversity in Three Lakes during 2010-2011

119